

Auburn District Cricket Club Inc.

ABN 44 587 371 3

61st Annual Report 2011–2012 Season





Tony Ross New Club Highest Career Runs Aggregate 7,339 Runs

dooleys

Many Cultures One Community Club DOOLEYS

JV elco





check out what's on at www.dooleys.com DOOLEYS Church St, Lidcombe. Phone 8745 6100

DOOLEYS

DOOLEYS

Is gambling a problem for you? Call Betsafe 24 hour counselling service on 1800 BETSAFE (1800 238 7233). This is a free service for patrons of this club. DOOLEYS practices the Responsible Service of Alcohol.



Roxarne creates bespoke designed furniture which will look great for a lifetime with quality that will never date? Let Ned Novosel design your new lounge suite or any other upholstered furniture to meet your dreams and highest expectations. You can choose from a vast range of quality fabrics or leathers and your design can be traditional or modern. And all this at competitive prices.

If you have a loved lounge or chair which needs recovering, let Ned show you how inexpensively this can be done.



Head Office: 19 Skinner Ave, RIVERWOOD Postal Address: PO Box 779 RIVERWOOD, NSW 2210 Telephone: (02) 8525 7650 Fax: (02) 9584 9315 E-mail: sales@actionbadges.com.au Web: www.actionbadges.com.au FREECALL: 1800 066 212




TABLE OF CONTENTS

ш

| HONOURS LIST | 1 |
|---|-----|
| OFFICE BEARERS FOR SEASON 2011 - 2012 | 2 |
| EXECUTIVE OFFICE BEARERS SINCE CLUB FORMATION | 3 |
| PRESIDENT'S REPORT | 4 |
| SECRETARY'S REPORT | 5 |
| APPRECIATION ROLL | 8 |
| COMPETITION RESULTS AND POINTS TABLE 2011 - 2012 | 9 |
| ALL TEAM CAPTAINS SINCE INCEPTON 1951 - 1952 | 16 |
| AWARD WINNERS 2011 - 12 SEASON | 17 |
| ADCC OUTSTANDING PERFORMANCES FOR 2011 - 2012 | 22 |
| 1ST GRADE RESULTS & CAPTAIN'S REPORT | 23 |
| 1ST GRADE AVERAGES AND STATISTICS | 28 |
| 2ND GRADE RESULTS & CAPTAIN'S REPORT | 33 |
| 2ND GRADE AVERAGES AND STATISTICS | 37 |
| 3RD GRADE RESULTS & CAPTAIN'S REPORT | 42 |
| 3RD GRADE AVERAGES AND STATISTICS | 47 |
| 4TH GRADE RESULTS & CAPTAIN'S REPORT | 52 |
| 4TH GRADE AVERAGES AND STATISTICS | 56 |
| 5TH GRADE (TIM CREER CUP) RESULTS & CAPTAIN'S REPORT | 61 |
| 5TH GRADE (TIM CREER CUP) AVERAGES AND STATISTICS | 65 |
| UNDER 24 (FRANK GRAY) MATCH RESULTS | 70 |
| UNDER 24 COMPETITION AVERAGES AND STATISTICS | 72 |
| SYDNEY MASTERS OVER 40'S RESULTS AND AVERAGES | 76 |
| JUNIORS 14'S AND 15'S REPORT AND AVERAGES | 82 |
| COMBINED BATTING PERFORMANCES FOR 2011 - 2012 (1-5) | 84 |
| COMBINED BOWLING PERFORMANCES FOR 2011 - 2012 (1-5) | 86 |
| 2011 - 2012 PLAYER'S CAREER STATISTICS | 88 |
| PLAYERS 100 MATCH CLUB | 92 |
| DISTINGUISHED INDIVIDUAL SEASON PERFORMANCES | 93 |
| ALL PARTNERSHIPS IN EXCESS 150 RUNS | 94 |
| CENTURIES SCORED SINCE CLUB'S INCEPTION 1951- 52 | 95 |
| SEVEN WICKETS IN AN INNINGS SINCE 1951 - 52 | 97 |
| BATSMEN 1000 RUN CLUB | 99 |
| BOWLERS 100 WICKET CLUB | 101 |
| HIGHEST AND LOWEST TEAM SCORES | 103 |
| THE DUCK CLUB AWARD | 105 |
| Report designed and produced by T. Suchy. Season match statistics supplied from My Cricket. | |

ADCC HONOURS LIST

| 1952 - 1953 | IST GRADE | PREMIERS |
|-------------|------------------|----------------|
| 1956 - 1957 | IST GRADE | MINOR PREMIERS |
| 1961 - 1962 | IST GRADE | PREMIERS |
| 1962 - 1963 | IST GRADE | PREMIERS |
| 1962 - 1963 | IST GRADE | MINOR PREMIERS |
| 1962 - 1963 | | CLUB CHAMPIONS |
| 1963 - 1964 | IST GRADE | PREMIERS |
| 1963 - 1964 | IST GRADE | MINOR PREMIERS |
| 1973 - 1974 | 3RD GRADE | |
| 1978 - 1979 | | CLUB CHAMPIONS |
| 1980 - 1981 | IST GRADE | MINOR PREMIERS |
| 1981 - 1982 | 3RD GRADE | MINOR PREMIERS |
| 1984 - 1985 | 4TH GRADE | PREMIERS |
| 1985 - 1986 | 2ND GRADE | PREMIERS |
| 1985 - 1986 | 3RD GRADE | MINOR PREMIERS |
| 1985 - 1986 | | CLUB CHAMPIONS |
| 1986 - 1987 | 3RD GRADE | PREMIERS |
| 1986 - 1987 | 3RD GRADE | MINOR PREMIERS |
| 1988 - 1989 | 4TH GRADE | MINOR PREMIERS |
| 1989 - 1990 | IST GRADE | PREMIERS |
| 1989 - 1990 | FRANK GRAY | JOINT PREMIERS |
| 1995 - 1996 | 3RD GRADE | PREMIERS |
| 1999 - 2000 | 3RD GRADE | PREMIERS |
| 2001 - 2002 | 3RD GRADE | PREMIERS |
| 2001 - 2002 | 5TH GRADE | MINOR PREMIERS |
| 2003 - 2004 | 3RD GRADE | MINOR PREMIERS |
| 2004 - 2005 | 5TH GRADE | PREMIERS |
| 2005 - 2006 | 3RD GRADE | MINOR PREMIERS |
| 2007 - 2008 | 2ND GRADE | MINOR PREMIERS |
| 2007 - 2008 | | CLUB CHAMPIONS |
| 2008 - 2009 | | CLUB CHAMPIONS |
| 2008 - 2009 | 3RD GRADE | MINOR PREMIERS |
| 2009 - 2010 | | CLUB CHAMPIONS |
| 2009 - 2010 | 2ND GRADE | PREMIERS |
| 2009 - 2010 | 3RD GRADE | PREMIERS |
| 2011 - 2012 | 3RD GRADE | MINOR PREMIERS |
| | | |

AUBURN DISTRICT CRICKET CLUB ABN 44 587 371 782

OFFICE BEARERS 2011 - 2012

| PATRONS: | Barbara Perry, MP, John Murphy, MP, Chris Cassidy, Cr. Patrick Curtin, The Venerable Ron Johnson | |
|---|--|--|
| PRESIDENT: | Ray Gentles | |
| SENIOR V/VICE PRESIDENT: | Raoul Barbon | |
| VICE PRESIDENTS: | Ned Novosel, Don Rose, Ken Collins, Michael Potter, John Aitken. | |
| HON. SECRETARY: | Michael Wood | |
| ASSISTANT SECRETARY: | Marc Rouillon | |
| TREASURER: | Michael Potter | |
| MANAGEMENT COMMITTEE: | Shawn Freeburn, Peter Abboud, Andrew Baker, Colin Monro, Peter Bastow, Michael Perry | |
| LIFE MEMBERS (* Deceased) | G.Parry, D.Tribolet, A.Rudgely, T.Suchy, R.Johnson, W.Shepherd, R.Hadley, K.Collins, P.Percey, D.Noyes, R.Gentles, J.Ross, J.Whitford *, T.Haggett*, E.Howard*, M.Cotter, M.Wood, M.McShane, T.Ross, R.Eagar, J.Findlay, S.Blomfield, D.Rose, J.Bell, N.Novosel, P.Philipson, R.Barbon, M.Rouillon, D.Burton | |
| SYDNEY CRICKET ASSOCIATION LIFE MEMBERS: | Dave Tribolet, Michael Wood, John Aitken | |
| DELEGATE TO SCA: | Don Rose | |
| CLUB STATISTICIAN: | Ted Suchy | |
| | | |

EXECUTIVE OFFICE BEARERS

| SEASON | PRESIDENT | SENIOR VICE PRESIDENT | HONORARY SECRETARY | HONORARY TREASURER | ASSISTANT SECRETARY |
|------------------------|----------------------------|------------------------------|-------------------------|----------------------------|----------------------------|
| 1951-1952 | A. Sinclair | L. McDonald | J. Whitford | R. Baker | Vacant |
| 1952-1953 | L. McDonald | Vacant | J. Whitford | S. H. Meier | Vacant |
| 1953-1954 | T. Haggett | D. Perkins | J. Whitford | S. H. Meier | Vacant |
| 1954-1955 | T. Haggett | D. Perkins | J. Whitford | A. Ingleby | Vacant |
| 1955-1956 | T. Haggett | D. Perkins | J. Whitford | A. Ingleby | Vacant |
| 1956-1957 | T. Haggett | D. Perkins | J. Whitford | A. Ingleby | Vacant |
| 1957-1958 | T. Haggett | D. Perkins | J. Whitford | A. Ingleby | Vacant |
| 1958-1959 | T. Haggett | D. Perkins | J. Whitford | A. Ingleby | Vacant |
| 1959-1960 | T. Haggett | C. Kerslake | G. Parry | A. Ingleby/E. Burgin | H. Harrison |
| 1960-1961 | T. Haggett | C. Kerslake | G. Parry | D. Woodward | N. Day |
| 1961-1962 | T. Haggett | C. Kerslake | G. Parry | D. Woodward | J. Skinner |
| 1962-1963 | T. Haggett | C. Kerslake | G. Parry | D.W'ward/K.Griffiths | J. Skinner |
| 1963-1964 | T. Haggett | C. Kerslake | G. Parry | K. Griffiths | R. Hall |
| 1964-1965 | T. Haggett | W. Ingleby | G. Parry | K. Griffiths | R. Hall |
| 1965-1966 1966-1967 | T. Haggett | H. Griffiths H. Griffiths | G. Parry | K. Griffiths P. Perkins | H. Harrison H. Harrison |
| 1966-1967 | T. Haggett T. Haggett | G. Parry | G. Parry J. Scorgie | P. Perkins | D. Tribolet |
| 1967-1968 | T. Haggett | G. Parry | J. Scorgie/D.Tribolet | P. Perkins | D. Tribolet |
| 1969-1970 | T. Haggett | G. Parry | D. Tribolet | P. Perkins | P. Perkins |
| 1970-1971 | T. Haggett | G. Parry | D. Tribolet | P. Perkins | A. Rudgley |
| 1971-1972 | G. Parry | T. Haggett | D. Tribolet | P. Mooney | A. Rudgley |
| 1972-1973 | G. Parry | T. Haggett | D. Tribolet | P. Mooney | J. Ross |
| 1973-1974 | G. Parry | A. Rudgely | J. Ross | P. Mooney | T. Suchy |
| 1974-1975 | A. Rudgely | G. Parry | J. Ross | T. Suchy | D. Tribolet |
| 1975-1976 | A. Rudgely | G. Parry | J. Ross | T. Suchy | D. Tribolet |
| 1976-1977 | A. Rudgely | G. Parry | D. Tribolet | T. Suchy | D. Veigel |
| 1977-1978 | D. Tribolet | G. Parry | D. Veigel | T. Suchy | A. Smee |
| 1978-1979 | D. Tribolet | G. Parry | D. Veigel | T. Suchy | R. Gentles |
| 1979-1980 | D. Tribolet | G. Parry | D. Veigel | T. Suchy | R. Gentles |
| 1980-1981 | D. Tribolet | G. Parry | D. Veigel | T. Suchy | R. Gentles |
| 1981-1982 | D. Tribolet | G. Parry | D. Veigel | T. Suchy | L. Rees |
| 1982-1983 | D. Tribolet | G. Parry | A. Smee | A. Smee | K. Collins |
| 1983-1984 | D. Tribolet | G. Parry | S. Blomfield | T. Suchy | K. Collins |
| 1984-1985 | D. Tribolet | G. Parry | S. Blomfield | T. Suchy | K. Collins |
| 1985-1986 | D. Tribolet | G. Parry | S. Blomfield | J. Ross | K. Collins |
| 1986-1987 | D. Tribolet | G. Parry | S. Blomfield | G. Guthrie | K. Collins K. Collins |
| 1987-1988 | D. Tribolet | G. Parry | S. Blomfield G. Bird | G. Guthrie D. Adams | K. Comins S. Blomfield |
| 1988-1989 1989-1990 | D. Tribolet D. Tribolet | G. Parry G. Parry | G. Bird | D. Adams | K. Collins |
| 1989-1990 | D. Tribolet | G. Parry | G. Bhu M. Wood | D. Adams/J. Davino | K. Collins |
| 1991-1992 | D. Tribolet | G. Parry | M. Wood | J. Davino | B. White |
| 1992-1993 | D. Tribolet | G. Parry | M. Wood | T. Suchy | V. Connor |
| 1993-1994 | D. Tribolet | G. Parry | M. Wood | D. O'Brien | V. Connor |
| 1994-1995 | R. Hadley | D. Tribolet | M. Wood | D. O'Brien | C. Masterson |
| 1995-1996 | D. Tribolet | T. Suchy | M. Wood | R. Hadley | D. O'Brien |
| 1996-1997 | D. Tribolet | T. Suchy | M. Wood | G. Kearns/K. Carr | K.Carr/S.Percival |
| 1997-1998 | D. Tribolet | T. Suchy | M. Wood | K. Wicks | M. Rouillon |
| 1998-1999 | M. Rouillon | T. Suchy | M. Wood | N. Willoughby | J. Dowling |
| 1999-2000 | M. Rouillon | M. Holmes | M. Wood | C. Treloar | D. Rose |
| 2000-2001 | M. Rouillon | M. Holmes | M. Wood | C. Treloar | D. Rose |
| 2001-2002 | M. Rouillon | M. Holmes | M. Wood | C. Treloar | D. Rose |
| 2002-2003 | P. Philipson | D. Rose | M. Wood | C. Treloar | M. Potter |
| 2003-2004 | P. Philipson | D. Rose | M. Wood | C. Treloar | M. Potter |
| 2004-2005 | P. Philipson | J.Dowling | M. Wood | C. Treloar | M. Potter |
| 2005-2006 | J. Findlay | D. Tribolet | M. Wood | M. Potter | M. Rouillon |
| 2006-2007 | P. Philipson | D. Tribolet | M. Wood | C. Treloar | M. Rouillon |
| 2007-2008 | P. Philipson | M. Rouillon | M. Wood | C. Treloar | M. Potter |
| 2008-2009 | P. Philipson | R. Gentles | M. Wood | M. Potter | M. Rouillon |
| 2009-2010 | P. Philipson | R. Gentles | M. Wood | M. Potter | M. Rouillon |
| 2010-2011 | P. Philipson B. Contlos | R. Gentles | M. Wood | M. Potter | M. Rouillon |
| 2011-2012 | R. Gentles | R. Barbon | M. Wood | M. Potter | M. Rouillon |

-President's Report-



The 2011-2012season was a successful one with 1's, 2's, 3's and Frank Gray all making the semi finals. Fours and fives both battled with massive line-up changes on a weekly basis and considering that both performed well. A big thank you to our captains for their efforts both on and off the field in what was a challenging season. We fielded a Masters team for the first time and thanks to the hard work of Peter Bastow not only did they perform brilliantly on the field, it brought many former players back into the club. The work done by our

mercurial Secretary Mike Wood and the Management Committee also deserves special mention. We have one of the best run clubs anywhere and this does not happen by accident.

Our bowling performances were strong throughout the grades with several players finishing in the top 10 performers in their respective grades. Chris Gardiner missed out by one point on being the first grade shires player of the year. A remarkable effort for a non all rounder. The batting performances, to say the least, were disappointing. Apart from Sanketh Gitte finishing second in the competition aggregate for 2's and Shane Cook topping the 3's aggregate and average we had no one figuring anywhere batting wise. This showed out when the top three grades had to play two day all day semi finals and our batting came up short. Greater application and the capacity to adapt your batting style to the conditions, while a general comment, is probably an accurate one.

We continued to battle with constant unavailable players and I suspect with changing work and leisure habits this will be an ongoing challenge.

The juniors are the future of the club. A big thank you to Col, Michael and Dan for their efforts here. Both the 14's and 15's showed great improvement this season with the 14's making it through to the Final. We have some very promising junior players. Our challenge is to increase the number of players and teams. To that end we are working with Cricket NSW and Sam Almaliki to run junior clinics at Auburn Park which we hope will lead to many more Auburn players in the future. The efforts of club stalwart Don Rose in getting this initiative off the ground deserves mention.

A big thank you to all our sponsors in particular our major sponsor Dooleys. The support from President, John Munce and his board and CEO David Mantle continues to be very much appreciated. We really could not do it without you. A big thank you also to Auburn City Council for their continued support, In particular Graham Wright, David Sheils and Mark Naudi and to our groundsmen Brian O'Connor and Trevor Charleston for getting our new pitch on Mona 3 operational as well as maintaining the existing grounds. This has become a challenge, particularly on Dave Tribolet Oval, due to constant use by casual user groups in quasi organised competitions after hours. One would hope these groups will be asked to contribute to ground upkeep.

We always need new players so keep your eyes and ears in gear and encourage people to try out for the 2012-2013 season.

We have a great club with great traditions. A recent issue where several of our players were required to speak at NSW Cricket HQ reminded me again of the quality of people involved with our club and made me very confident that our club will continue to go from strength to strength in the future.

Ray Gentles President

SECRETARY'S REPORT -



Mike Wood

There is no doubt that while the 2011/12 season had its challenges and the club did not take out any premierships, the season was still a very

successful one. To have the clubs First, Second and Third Grade teams make the Semi-Finals and the Frank Gray Shield U/24 team the Qualifying Final in the Sydney Shires Competition is an excellent achievement.

The club's U/14 team also had an outstanding season to finish Minor Premiers and make the Grand Final in the Parramatta District Cricket Competition.

Due to the hard work of Peter Bastow prior to the start of the season, the club for the first time was able to field a very competitive team in the Sydney Masters Competition (40 years & over), with the team, in its inaugural season finishing in second place behind Mosman.

One of the highlights of the season was seeing the eagerly anticipated first match being played on the new turf oval at Mona Park. This now sees the club with three turf wickets ovals all in the one complex at Mona Park, Auburn. Once the new ground has permanent dressing rooms constructed it will consolidate the Mona Park complex as one of the best cricket complexes in the Sydney metropolitan area.

This season saw club stalwart Ted Suchy's long standing run aggregate record for the club broken by Tony Ross, who finished the season with 7,339 runs to set a new club record. Well done Tony, great achievement from a tremendous clubman, who has the Auburn colours of bottle green and gold running through his veins.



Mason Naboulsi is a fine young man with a great future but before he even turned fourteen years old he already made his mark on cricket.

In the Under 14 match against Hills Barbarians Mason opened the batting and scored 162. Then to add to the feat, he took the ball and took 4-8 in the first innings and 6-3 in the second. His statistics for the season in both Under 14's including the three 5th grade matches he played were 494 @44.91. During the season Mason took 39 wickets at 3.13 (yes, you read that average correctly) at a strike rate of 14.38.

Mason Naboulsi

During the course of the season another historic moment in the clubs proud history occurred when local junior and former Auburn player, Mitchell Starc made his Test debut for Australia against India and in doing so, becoming the first Auburn player to play Test cricket. Mitchell had already played International One Day cricket for Australia and has the ability to be a regular Test player for Australia for a long time to come.



Mitch Starc

The club is once again extremely appreciative of the continued support that it receives from our major sponsor **Dooleys Lidcombe Catholic Club**. The Dooleys organisation provides tremendous support to a wide range of local sporting and community groups and our club is very fortunate to have had such support for a number years. We consider this arrangement to be more than just a sponsorship but a genuine partnership that will continue to grow in the years to come. The support of John Munce, President, Chief Executive Officer, David Mantle and the Dooleys Board of Directors is greatly appreciated by everyone at the club. Special acknowledgement is made of the support provided by Club Patrons, State Member for Auburn, Barbara Perry, Federal Member for Reid, Mr John Murphy and Dooleys Director Chris Cassidy.

The club is also very fortunate to have a very sound relationship with Auburn City Council, with the club and the Council working together in partnership in an endeavour to develop the growth of cricket within the local Auburn multicultural community, as well as ensuring that the Mona Park complex remains one of the best cricket complexes within the Sydney metropolitan area.

In particular the club is very thankful for the on going support and assistance provided by Auburn City Council's Graham Wright, Co-ordinator, David Sheils, Manager, Mark Naudi, Supervisor, Open Spaces & Recreation, as well as the hard working Mona Park ground staff of Brian O'Connor and Trevor Charleston.

I would like to acknowledge the hard work and dedication of Colin Monro, Michael Perry and Dan Burton in looking after the junior teams and in particular also thank Michael Perry for co-ordinating the clubs summer and winter Milo in2cricket programs for 5 to 9 years olds.

There are a number of future on going challenges facing the club as it strives to not only retain its position as one of the leading cricket clubs in the Sydney Shires Competition but to also continue on its path of fostering and developing the growth of cricket for junior, youths and adults players within the Auburn City Council area.

One key challenge is to continue to develop the growth of Milo In2Cricket program for 5-9 year old boys & girls, which will in turn ensure that there is a flow through affect with players from that group progressing into the club's junior teams and then into the senior Shires teams.

Part of this challenge is to also be able to each season field junior teams in all age group, such as U/10 through to Under 16 years. This will also require the identification of suitable parents/ adults or adolescents that can become team Coaches and Managers of these teams.

The above challenges will only be met if the club can identify and maintain different forms of communication avenues and networks, which will inform the local community of the opportunities provided by the Auburn DCC for their children to participate in the game of cricket in an enjoyable, safe and organised manner.

Due to the changing attitude and interest of committing to play each week by a lot of players, it is becoming extremely difficult to be able to field strong competitive senior teams each week in the Shires Competition. This was evident this season with on average 10 to 15 players unavailable each match this season. This is not just a problem associated with the Auburn club but is one being experienced by a number of clubs at all levels of the game.

I am sure that that the club has the right people and structures in place to be able to meet any future challenges and continue to grow and to also play an important key role in the development of cricket within the Auburn area.

Auburn has a dedicated group of volunteers who always put their hand up to help out in a variety of different ways and the club would not be able to function in an organised professional manner without their assistance. I would like to therefore thank **Ray Gentles** – President, **Ted Suchy** - Club Statistician, **Mike Potter** – Treasurer, **Peter Abboud** – Grounds Manager, **Ned Novosel** – Canteen Manager/Sponsor, **Marc Rouillon & Raoul Barbon** – Fund Raising/ Club Website, **Don Rose, Dave Tribolet, Marie DeMaria**– General all-round assistance.

Mike Wood Hon. Secretary

MANAGEMENT COMMITTEE MEETINGS ATTENDANCE RECORD FOR 2011 - 12

During the season the Management Committee met on 8 occasions. Attendance details are:

| NAME | TITLE | ATTENDED |
|----------------|--------------------------|----------|
| Ray GENTLES | President | 7 |
| Raoul BARBON | Senior Vice President | 5 |
| Michael WOOD | Secretary | 8 |
| Marc ROUILLON | Assistant Secretary | 1 |
| Michael POTTER | Treasurer | 8 |
| Peter ABBOUD | Committee/Grounds Manage | r 8 |
| Peter BASTOW | Committee | 7 |
| Colin MONRO | Committee | 4 |
| Andrew BAKER | Committee | 6 |
| Shawn FREEBURN | Committee | 6 |
| Michael PERRY | Committee | 6 |

Dave Tribolet, Ned Novosel, Don Rose, Mark Cotter and Daniel Burton also attended various meetings in accordance with their status as Life Members.

Ron Wright, Secretary, Parramatta D.C.C attended 6 meetings as the representative of the Parramatta D.C.C. in accordance with the Memorandum of Understanding signed between Auburn D.C.C. and Parramatta D.C.C.

APPRECIATION ROLL

The Club would like to thank the following sponsors, organisations and individuals for their support/assistance during the 2011/12 season:

DOOLEYS LIDCOMBE CATHOLIC CLUB (Major sponsor)

***** AUBURN CITY COUNCIL

* ROXARNE FURNITURE (Ned Novosel)

*** PERFECTION GROUP (Ted Suchy)**

Special thanks are extended to the following:

- ➢ Barbara Perry, MP, State Member for Auburn
- > John Murphy, MP, Federal Member for Reid
- > John Munce, President and the Board of Directors of Dooleys Lidcombe Catholic Club
- > Chris Cassidy, Director, Dooleys Lidcombe Catholic Club
- Councillor Patrick Curtin, Auburn City Council
- > Graham Wright, David Sheils & Mark Naudi of Auburn City Council
- > Brian O'Connor & Trevor Charleston, Groundsmen at Mona Park at Mona Park.
- Ted Suchy, for maintaining the Club's statistics and for compiling and producing the masters for printing of the Annual Report and sponsorship – Perfection Group.
- Ned Novosel for his on going commitment to the club, in particular for his running of 'Ned's Kitchen' at Mona Park and sponsorship – Roxarne Furniture.
- Ron Wright, Secretary, Parramatta D.C.C. for his assistance and hard work in ensuring the MOU between the two clubs remains strong.
- Peter Friend, President & Stephen Blomfield, Secretary of the Sydney Shires Umpires Association for all their hard work and all umpires for helping to make the Shires such an excellent competition.

PREMIERS

| 1ST | GRADE | LANE | COVE |
|--------------|-------|------|------|
| 1 S T | GRADE | LANE | COVE |

2ND GRADE WARRINGAH

3RD GRADE BURWOOD

4TH GRADE LANE COVE

TIM CREER CUP BALMAIN INNER CITY

FRANK GRAY WARRINGAH

| | | 1ST | 2ND | 3RD | 4TH | FRANK | |
|-------------|--------------------|-------|-------|--------|-------|-------|-------|
| | | GRADE | GRADE | GRADE | GRADE | GREY | TOTAL |
| 1ST | STRATHFIELD | | | | | | 1222 |
| 2ND | BURWOOD | | | | | | 1136 |
| 3RD | LANE COVE | | | | | | 1091 |
| 4TH | AUBURN | | | | | | 962 |
| 5TH | WARRINGAH | | | | | | 938 |
| 6TH | EPPING | | NOT | AVAILA | BLE | | 794 |
| 7 TH | NTH WEST SYDNEY | | | | | | 760 |
| 8TH | MACQUARIE UNI | | | | | | 675 |
| 9TH | LINDFIELD | | | | | | 545 |
| 10TH | SOUTHERN DISTRICTS | | | | | | 540 |
| 11TH | ROSEVILLE | | | | | | 538 |
| 12TH | GEORGES RIVER | | | | | | 516 |
| 13TH | SOUTH SYDNEY | | | | | | 410 |
| 14TH | PENNANT HILLS | | | | | | 207 |
| | | | | | | | |

Tim Creer Cup not included in club championship by the S.C.A

**

| | COMPETITION | FINAL POI | INTS TABI | LES 2011 - 12 | |
|---|--|--|--|---|----------------------------------|
| | FIRST GRADE PO | INTS | SECO | ND GRADE POINTS | |
| | CLUB | PTS | | <u>CLUB</u> | PTS |
| IST | Lane Cove | 69 | 1ST | Strathfield | 85 |
| 2ND | Burwood Briars | 58 | 2ND | Lane Cove | 58 |
| BRD | Auburn | 53 | 3RD | Burwood Briars | 50 |
| 4TH | Strathfield | 49 | 3KD 4TH | Warringah | 48 |
| БТН | Macquarie Uni | 49 | 5TH | Auburn | 40 |
| STH | Epping | 46 | 6ТН | Epping | 39 |
| тн | Warringah | 46 | 7ТН | Lindfield | 37 |
| втн | South Sydney | 30 | 8TH | Roseville | 34 |
| ЭТН | Georges River | 26 | 9TH | Southern Districts | 34 |
| 0ТН | Southern Districts | 20 | 10TH | Georges River | 24 |
| 1TH | Roseville | 18 | 11TH | Nth West Sydney | 24 |
| 2TH | Nth West Sydney | 15 | 12TH | Pennant Hills | 19 |
| 2111 3TH | Pennant Hills | 9 | 12TH | Macquarie Uni | 7 |
| 4TH | Lindfield | 8 | 14TH | South Sydney | 7 |
| | THIRD GRADE PO | INTS | FOURT | TH GRADE POINTS | |
| | <u>CLUB</u> | PTS | | CLUB | <u>PTS</u> |
| IST | Auburn | 79 | 1ST | Strathfield | 77 |
| | Burwood Briars | 78 | 2ND | Nth West Sydney | 70 |
| 2ND | | | | Epping | 57 |
| 2ND BRD | Lane Cove | 60 | 3RD | сррінд | 50 |
| | | | 3RD 4TH | Burwood Briars | 50 |
| BRD | Lane Cove | 60 | | | 50 |
| BRD 4TH | Lane Cove Nth West Sydney | 60 59 | 4TH | Burwood Briars | 50 49 |
| BRD 4TH 5TH | Lane Cove Nth West Sydney Warringah | 60 59 56 | 4TН 5TН | Burwood Briars Macquarie Uni | |
| BRD 4TH 5TH 5TH | Lane Cove Nth West Sydney Warringah Strathfield | 60 59 56 55 | 4ТН 5ТН 6ТН | Burwood Briars Macquarie Uni Lane Cove | 49 |
| BRD 4TH 5TH 5TH 5TH | Lane Cove Nth West Sydney Warringah Strathfield Macquarie Uni | 60 59 56 55 37 | 4тн 5тн 6тн 7тн | Burwood Briars Macquarie Uni Lane Cove Lindfield | 49 |
| BRD 4TH 5TH 5TH 7TH 3TH | Lane Cove Nth West Sydney Warringah Strathfield Macquarie Uni Lindfield | 60 59 56 55 37 36 | 4тн 5тн 6тн 7тн 8тн | Burwood Briars Macquarie Uni Lane Cove Lindfield Southern Districts | 49 40 38 |
| RD TH STH STH TH STH STH OTH | Lane Cove Nth West Sydney Warringah Strathfield Macquarie Uni Lindfield Roseville | 60 59 56 55 37 36 34 | 4тн 5тн 6тн 7тн 8тн 9тн | Burwood Briars Macquarie Uni Lane Cove Lindfield Southern Districts South Sydney | 49 40 38 33 |
| 3RD 4TH 5TH 5TH 3TH 7TH 3TH 9TH | Lane Cove Nth West Sydney Warringah Strathfield Macquarie Uni Lindfield Roseville Georges River | 60 59 56 55 37 36 34 29 | 4тн 5тн 6тн 7тн 8тн 9тн 10тн | Burwood Briars Macquarie Uni Lane Cove Lindfield Southern Districts South Sydney Warringah | 49 40 38 33 30 |
| 9RD 4TH 5TH 5TH 7TH 3TH 9TH 0TH 1TH | Lane Cove Nth West Sydney Warringah Strathfield Macquarie Uni Lindfield Roseville Georges River Epping | 60 59 56 55 37 36 34 29 25 | 4тн 5тн 6тн 7тн 8тн 9тн 10тн 11тн | Burwood Briars Macquarie Uni Lane Cove Lindfield Southern Districts South Sydney Warringah Georges River | 49 40 38 33 30 24 |

| | COMPETITION FINAL POINTS | TABLES 2011 - 12 |
|--------------|-----------------------------------|--------------------------|
| | | |
| | TIM CREER CUP | |
| | | |
| | CLUB | <u>PTS</u> |
| 1ST | Georges River Sharks | 84 |
| 2ND | Burwood Briars | 83 |
| 3RD | Balmain Inner Sydney | 78 |
| 4TH | University of NSW | 78 |
| 5тн | Macquarie University | 59 |
| 6тн | Georges River Stingrays | 59 |
| 7тн | Warringah Green | 53 |
| 8ТН | Nth West Sydney | 48 |
| 9ТН | Warringah White | 36 |
| 10th | Lane Cove | 34 |
| 11th | Auburn | 31 |
| 12th | Lindfield Gold | 24 |
| 13th | South Sydney | 12 |
| 14th | Lindfield Blue | 9 |
| | | |
| | | |
| | FRANK GRAY SHIELD (U/24) | |
| | CLUB | |
| 1ST | Southern Districts | 33 |
| 2ND | Warringah | 27 |
| 3RD | North West Sydney | 26 |
| 4TH | Auburn | 20 |
| 5TH | Burwood | 19 |
| 6TH | Strathfield | 13 |
| | | |
| 7TH | Georges River | 13 |
| 8TH | Epping | 13 |
| 9TH | Roseville South Suchage | 13 |
| 10TH | South Sydney | 12 |
| 11TH | Lindfield Maggueria University | 12 |
| 12TH | Macquarie University | |
| 13TH 14TH | Lane Cove Pennant Hills | 0 |
| | | 0 |
| | | |

MUNICIPAL AND SHIRES COMPETITION WINNERS

1ST AND 2ND GRADE WINNERS SINCE CLUB'S INCEPTION IN 1951-1952

| <u>SEASON</u> | <u>1ST GRADE ('A' DIV)</u> | 2ND GRADE ('B' DIV) | |
|-------------------|----------------------------|--------------------------|--|
| 1951 - 52 | BURWOOD | LINDFIELD | |
| 1952 - 53 | LINDFIELD | BURWOOD | |
| 1953 - 54 | AUBURN | LINDFIELD | |
| 1954 - 55 | PENNANT HILLS | BURWOOD | |
| 1955 - 56 | BURWOOD | BURWOOD | |
| 1956 - 57 * | RYDE | SUTHERLAND | |
| 1957 - 58 | EPPING | EPPING | |
| 1958 - 59 | EPPING | BEXLEY | |
| 1959 - 60 | CANTERBURY | PENNANT HILLS | |
| 1960 - 61 | PENNANT HILLS | LANE COVE | |
| 1961 - 62 | AUBURN | PENNANT HILLS | |
| 1962 - 63 * | AUBURN | LANE COVE | |
| 1963 - 64 * | AUBURN | UNIVERSITY NSW | |
| 1964 - 65 | UNIVERSITY NSW | BURWOOD | |
| 1965 - 66 | UNIVERSITY NSW | EPPING | |
| 1966 - 67 | ROSEVILLE | UNIVERSITY NSW | |
| 1967 - 68 | UNIVERSITY NSW | UNVERSITY NSW | |
| 1968 - 69 | ROSEVILLE | LANE COVE | |
| 1969 - 70 | WENTWORTHVILLE | LANE COVE | |
| 1970 - 71 | UNIVERSITY NSW | EPPING | |
| 1971 - 72 | UNIVERSITY NSW | BURWOOD | |
| 1972 - 73 | WENTWORTHVILLE | BURWOOD | |
| 1973 - 74 | EPPING | WENTWORTHVILLE | |
| 1974 - 75 | EPPING | EPPING | |
| 1975 - 76 | CANTERBURY | EPPING | |
| 1976 - 77 | LINDFIELD | CANTERBURY | |
| 1977 - 78 | LINDFIELD | WENTWORTHVILLE | |
| 1978 - 79 * | WENTWORTHVILLE | MACQUARIE UNI | |
| 1979 - 80 | EPPING | EPPING | |
| 1980 - 81 * | BURWOOD | EPPING | |
| 1981 - 82 | WENTWORTHVILLE | EPPING | |
| 1982 - 83 | LINDFIELD | BURWOOD | |
| 1983 - 84 | WENTWORTHVILLE | EPPING | |
| 1984 - 85 | BURWOOD | CANTERBURY | |
| 1985 - 86 * | EPPING | AUBURN | |
| 1986 - 87 | WENTWORTHVILLE | WENTWORTHVILLE | |
| 1987 - 88 | WENTWORTHVILLE | ROSEVILLE | |
| 1988 - 89 | WARRINGAH | LANE COVE | |
| 1989 - 90 | AUBURN | BURWOOD | |
| 1990 - 91 | ROSEVILLE | WENTWORTHVILLE | |
| 1991 - 92 | LINDFIELD | LINDFIELD | |
| 1992 - 93 | LINDFIELD | MACQUARIE UNI | |
| 1993 - 94 | LINDFIELD | BURWOOD | |
| 1994 - 95 | CANTERBURY | LINDFIELD | |
| 1995 - 96 | MACQUARIE UNI | BURWOOD | |
| 1996 - 97 | STH. EAST SYDNEY | BLACKTOWN | |
| 1997 - 98 | BLACKTOWN | STH. EAST SYDNEY | |
| 1998 - 99 | BURWOOD | WARRINGAH | |
| 1999 - 00 | BURWOOD | SOUTH SYDNEY | |
| 2000 - 01 | SOUTH SYDNEY | WARRINGAH | |
| 2001 - 02 | | WARRINGAH | |
| 2002 - 03 | STRATHFIELD | BURWOOD | |
| 2003 - 04 | STRATHFIELD | WARRINGAH | |
| 2004 - 05 | STRATHFIELD | HOLROYD-HILLS | |
| 2005 - 06 | | | |
| 2006 - 07 | SOUTH SYDNEY | BURWOOD | |
| 2007 - 08* | PENNANT HILLS | ROSEVILLE | |
| 2008 - 09* | SOUTH SYDNEY | BURWOOD | |
| 2009 - 10* | SOUTH SYDNEY | | |
| 2010 - 11 | STRATHFIELD | STRATHFIELD WARRINGAH | |
| 2011 - 12 | LANE COVE | | |
| 1956 - 57 * | AUBURN 1ST GRADE | MINOR PREMIERS | |
| 1962 - 63 * | AUBURN 1ST GRADE | MINOR PREMIERS | |
| 1962 - 63 * | AUBURN | CLUB CHAMPIONS | |
| | | | |
| 1963 - 64 * | AUBURN 1ST GRADE | | |
| 1978 - 79 * | AUBURN | CLUB CHAMPIONS | |
| 1980 - 81 * | AUBURN 1ST GRADE | MINOR PREMIERS | |
| 1985 - 86 * | AUBURN | CLUB CHAMPIONS | |
| 2007 - 08 * | AUBURN | CLUB CHAMPIONS | |
| 2007 - 08 * | AUBURN 2ND GRADE | MINOR PREMIERS | |
| 2008 - 09* | AUBURN | CLUB CHAMPIONS | |
| 2009 - 10* | AUBURN 2ND GRADE | MINOR PREMIERS | |
| 2009 - 10* | AUBURN | CLUB CHAMPIONS | |
| - | | | |

MUNICIPAL AND SHIRES COMPETITION WINNERS 3RD AND 4TH GRADE WINNERS SINCE INCEPTION IN 1964 (3RD) AND 1982 (4TH)

TIM CREER CUP SINCE 2007 - 2008

| SEASON | 3RD GRADE ('C' DIV) | 4TH GRADE ('D' DIV) | 5TH GRADE |
|----------------------------------|--------------------------------------|----------------------------------|-------------------------|
| 1964 - 65 | SUTHERLAND | - | - |
| 1965 - 66 | BALMAIN | - | - |
| 1966 - 67 | BANKSTOWN | - | - |
| 1967 - 68 | WENTWORTHVILLE | - | - |
| 1968 - 69 | SOUTHERN DIST. | - | - |
| 1969 - 70 | LANE COVE & CANTERBUR | Y - | - |
| 1970 - 71 | LANE COVE | - | - |
| 1971 - 72 | MACQUARIE UNI | - | - |
| 1972 - 73 | MACQUARIE UNI | - | - |
| 1973 - 74 * | LANE COVE | - | - |
| 1974 - 75 | EPPING | - | - |
| 1975 - 76 | EPPING | - | - |
| 1976 - 77 | EPPING | - | - |
| 1977 - 78 | EPPING | - | - |
| 1978 - 79 | MACQUARIE UNI EPPING | - | - |
| 1979 - 80 | | - | - |
| 1980 - 81 1981 - 82 * | BURWOOD EPPING | - | - |
| 1981 - 82 ** 1982 - 83 | CANTERBURY | - STRATHFIELD | |
| 1982 - 83 | STRATHFIELD | EPPING | - |
| 1985 - 84 1984 - 85 | EPPING | AUBURN | _ |
| 1985 - 86 * | EPPING | BURWOOD | _ |
| 1986 - 87 * | AUBURN | SYDNEY UNI | _ |
| 1987 - 88 | WARRINGAH | SYDNEY UNI | _ |
| 1988 - 89 * | BEXLEY | WENTWORTHVILLE | - |
| 1989 - 90 | WENTWORTHVILLE | BURWOOD | - |
| 1990 - 91 | ROSEVILLE | WARRINGAH | - |
| 1991 - 92 | WARRINGAH | ROSEVILLE | - |
| 1992 - 93 | WENTWORTHVILLE | BAULKHAM HILLS | - |
| 1993 - 94 | BURWOOD | MACQUARIE UNI | - |
| 1994 - 95 | MACQUARIE UNI | STRATHFIELD | - |
| 1995 - 96 | AUBURN | BEXLEY | - |
| 1996 - 97 | PENNANT HILLS | WARRINGAH | - |
| 1997 - 98 | WARRINGAH | BURWOOD | - |
| 1998 - 99 | BURWOOD | HILLS SHIRE | MACCABI |
| 1999 - 00 | AUBURN | BURWOOD | SYDNEY UNI |
| 2000 - 01 | PENNANT HILLS | BURWOOD | NORTH SYDNEY |
| 2001 - 02* | AUBURN | BLACKTOWN | MACCABI |
| 2002 - 03 2003 - 04 | SOUTH SYDNEY BURWOOD | SOUTH SYDNEY SOUTH SYDNEY | BURWOOD SOUTH SYDNEY |
| 2003 - 04 2004 - 05 | BURWOOD | SOUTH SYDNEY SOUTH SYDNEY | AUBURN |
| 2004 - 03 2005 - 06* | BURWOOD | MACQUARIE UNI | GORDON COLTS |
| 2005 - 00 | BURWOOD | SOUTH SYDNEY | SOUTH SYDNEY |
| 2007 - 08 | WARRINGAH | MACQUARIE UNI | BURWOOD |
| 2008 - 09* | GEORGES RIVER | BURWOOD | GEORGES RIVER |
| 2009 - 10* | AUBURN | NTH WEST SYDNEY | MACQUARIE UNI |
| 2010 - 11 | BURWOOD | MACQUARIE UNI | BALMAIN TIGERS |
| 2011 - 12* | BURWOOD | LANE COVE | BALMAIN INNER SYDNEY |
| 1973 - 74 * | AUBURN 3RD GRADE | MINOR PREMIERS | |
| 1981 - 82 * | AUBURN 3RD GRADE | MINOR PREMIERS | |
| 1985 - 86 * | AUBURN 3RD GRADE | MINOR PREMIERS | |
| 1986 - 87 * | AUBURN 3RD GRADE | MINOR PREMIERS | |
| 1988 - 89 * | AUBURN 4TH GRADE | MINOR PREMIERS | |
| 2001 - 02 * | AUBURN 5TH GRADE | MINOR PREMIERS | |
| 2003 - 04 * | AUBURN 3RD GRADE | MINOR PREMIERS | |
| 2005 - 06 * 2008 - 09* | AUBURN 3RD GRADE | MINOR PREMIERS | |
| 2008 - 09* 2009 - 10* | AUBURN 3RD GRADE AUBURN 3RD GRADE | MINOR PREMIERS MINOR PREMIERS | |
| 2009 - 10* 2011 - 12* | AUBURN SRD GRADE | MINOR PREMIERS | |
| | | | |

| POS | ITION OI | N FINAL | POINTS | TABLE | SINCE INCE | PTION | 1951 - 52 |
|--------------------------------------|-----------------|----------------|------------------------------|---------------|---------------------|-------------|--------------------|
| SEASON | 1ST (A) | 2ND (B) | 3RD (C) | 4TH (D) | FRANK G | CLUB | 5TH |
| 1051 50 | 2 | | | | | CHAMPIONS | SHIF Tim Creer Cup |
| 1951 - 52 1952 - 53 | 3 6 | - | - | - | - | - | - |
| 1953 - 54 | PREMIERS | - | - | - | - | - | - |
| 1954 - 55 | 2 | 8 | - | - | - | - | - |
| 1955 - 56 1956 - 57 | 3 3 * | 9 10 | - | - | - | - | - |
| 1957 - 58 | 2 | 9 | - | - | - | 3 | - |
| 1958 - 59 | 4 | 11 | - | - | - | 5 | - |
| 1959 - 60 1960 - 61 | 3 7 | 11 9 | - | - | - | 4 8 | - |
| | | 9 7 | - | - | - | o 3 | - |
| | PREMIERS* | - | - | - | - | WINNER | 2S - |
| | PREMIERS* | | - | - | - | 2 | - |
| 1964 - 65 1965 - 66 | 2 2 | 7 6 | 2 5 | - | - | 5 3 | - |
| 1966 - 67 | 10 | 8 | 6 | - | - | 9 | - |
| 1967 - 68 | 10 | 5 | 12 | - | - | 10 | - |
| 1968 - 69 | 8 11 | 4 | 11 | - | - | 8 | - |
| 1969 - 70 1970 - 71 | 11 9 | 9 3 | 9 11 | - | - | 11 6 | - |
| 1971 - 72 | 4 | 5 | 2 | - | - | 5 | - |
| 1972 - 73 | 3 | 7 | 9 | - | - | 6 | - |
| 1973 - 74 | 3 | 7 9 | 3* | - | - | 3 | - |
| 1974 - 75 1975 - 76 | 6 9 | 9 6 | 2 3 | - | - | 8 7 | - |
| 1976 - 77 | 3 | 9 | 5 | - | - | 6 | - |
| 1977 - 78 | 6 | 6 | 2 | - | - | 5 | - |
| 1978 - 79 | 4 | 2 | - | - | - | WINNER | 2S - |
| 1979 - 80 1980 - 81 | 3 2 * | 6 8 | - 8 | - | - | 3 3 | - |
| 1981 - 82 | 7 | 3 | 2* | - | - | 5 | - |
| 1982 - 83 | 5 | 4 | 5 | 5 | - | 5 | - |
| 1983 - 84 1984 - 85 | 4 | 5 | 9 | 5 PREMIERS | - | 6 | - |
| 1984 - 85 | 5 3 | 3 PREMIERS | 5 2 * | 4 | - | 2 WINNER | - S - |
| 1986 - 87 | 13 | 9 | PREMIERS* | 13 | - | 8 | - |
| 1987 - 88 | 11 | 10 | 5 | 4 | - | 7 | - |
| 1988 - 89 | 12 PREMIERS | 6 | 6 | 3* 5 | - JOINT PREMIERS | 6 | - |
| 1990 - 91 | 5 | 2 | 13 | 4 | - | 6 | - |
| 1991 - 92 | 9 | 10 | 10 | 10 | - | 8 | - |
| 1992 - 93 | 10 | 14 | 14 | 12 | - | 11 | - |
| 1993 - 94 1994 - 95 | 12 13 | 6 12 | 9 12 | 6 16 | - | 10 15 | - |
| 1995 - 96 | 15 | 10 | PREMIERS | 13 | - | 10 | - |
| 1996 - 97 | 13 | 15 | 5 | 9 | - | 13 | - |
| 1997 - 98 1998 - 99 | 10 11 | 11 12 | 13 5 | 14 9 | - | 13 9 | - 10 |
| 1998 - 99 1999 - 00 | 12 | 15 | PREMIERS | 9 5 | 13 | 9 11 | 9 |
| 2000 - 01 | 12 | 2 | 3 | 6 | 1* | 4 | 4 |
| 2001 - 02 2002 - 03 | 14 2 | 14 8 | PREMIERS 9 | 6 | 12 4 | 11 4 | 1 * 7 |
| 2003 - 04 | 2 | 9 | 1* | 6 | 5 | 3 | 7 |
| 2004 - 05 | 5 | 11 | 7 | 7 | 3 | 6 | PREMIERS |
| 2005 - 06 2006 - 07 | 6 6 | 4 5 | 1* 6 | 3 5 | 6 4 | 5 4 | 6 5 |
| 2007 - 08 | 5 | 1* | 7 | 2 | 5 | WINNER | S 4 |
| 2008 - 09 | 7 | 3 DDEMIEDS* | | 3 | 2 | | |
| 2009 - 10 2010 - 11 | 2 4 | 5 | PREMIERS* | 3 8 | 2 8 | WINNER 5 | 2 8 |
| 2011 - 12 | 3 | 5 | 1* | 13 | 4 | 4 | 11 |
| | | | | rade In 19 | 78-79 and 1979-8 | 30 | |
| | | | red In Compe red In Compe | | | | |
| | N.B. Tim | n Creer Cup is | s not included | in club chan | pionship by S.C.A. | | |
| | | | ced by Tim Cr | | | | |
| | | | | | | | |

| CLUB STATISTI | CS FOI | R SHII | RE GR | ADES | SIN | CE 1967 | - 68 | |
|--|-----------------|--------------|----------------|--------------|---------------|-----------------|------|--|
| WIN / LOSS RATIO |) AGAIN | ST ALL | OPPON | NENTS | (GRADI | ES 1 - 4) | | |
| | | | | | | | | |
| OPPONENT | GAMES PLAYED | FIRST WIN | INNS LOSS | WIN | RIGHT LOSS | DRAW | TIE | |
| BAULKHAM HILLS }} | 50 | 18 | 13 | 1 | 1 | 16 | 1 | |
| HILLS SHIRE ** | 16 | 6 | 5 | 1 | 1 | 3 | 0 | |
| BEXLEY }} | 83 | 41 | 21 | 6 | 3 | 12 | 0 | |
| CANTERBURY-BEXLEY | * 20 | 6 | 5 | 3 | 2 | 4 | 0 | |
| BLACKTOWN | 30 | 14 | 13 | 1 | 2 | 0 | 0 | |
| BURWOOD | 189 | 54 | 80 | 5 | 15 | 31 | 4 | |
| CANTERBURY ** | 106 | 44 | 30 | 8 | 6 | 16 | 2 | |
| EPPING | 207 | 75 | 71 | 9 | 6 | 45 | 1 | |
| LANE COVE | 178 | 75 | 46 | 20 | 9 | 28 | 0 | |
| LINDFIELD | 177 | 74 | 63 | 15 | 6 | 18 | 1 | |
| MACQUARIE UNI | 149 | 59 | 46 | 7 | 6 | 31 | 0 | |
| PENNANT HILLS | 167 | 73 | 61 | 13 | 2 | 16 | 2 | |
| ROSEVILLE | 154 | 74 | 43 | 14 | 5 | 17 | 1 | |
| SOUTH SYDNEY | 84 | 25 | 34 | 5 | 5 | 15 | 0 | |
| SOUTHERN DISTRICTS | 45 | 22 | 6 | 15 | 0 | 2 | 0 | |
| STRATHFIELD | 122 | 52 | 42 | 7 | 6 | 15 | 0 | |
| WARRINGAH | 154 | 60 | 65 | 9 | 2 | 18 | 0 | |
| WENTWORTHVILLE }} | 105 | 29 | 42 | 8 | 8 | 18 | 0 | |
| HOLROYD HILLS ** | 50 | 15 | 15 | 4 | 7 | 9 | 0 | |
| GEORGES RIVER | 41 | 19 | 10 | 8 | 0 | 4 | 0 | |
| NTH WEST SYDNEY | 28 | 14 | 7 | 3 | 2 | 1 | 1 | |
| UNI NSW ** | 37 | 11 | 15 | 2 | 5 | 4 | 0 | |
| RYDE ** | 21 | 12 | 2 | 2 | 1 | 4 | 0 | |
| SUTHERLAND ** | 7 | 3 | 2 | 1 | 0 | 1 | 0 | |
| CUMBERLAND ** | 6 | 1 | 2 | 0 | 2 | 1 | 0 | |
| OTHERS ** | 16 | 2 | 6 | 1 | 2 | 5 | 0 | |
| TOTALS | 2242 | 878 | 745 | 168 | 104 | 334 | 13 | |
| SUMMARY : | TOTAL P | LAYED | 2242 | | | | | |
| | TOTAL W | VON | 1046 | (| 46.7% |) | | |
| | TOTAL L | OST | 849 | (| 37.9% |) | | |
| | DRAWN / | TIED | 347 | (| 15.5% |) | | |
| SEMI FINALS AND FI | | | | | | | | |
| <u>QUARTER FINALS</u> | PLAYED | 38 | WON WINNING | 15 G DRAW | LOST 4 LOS | 16 SING DRAV | W 3 | |
| <u>SEMI FINALS</u> | PLAYED | 60 | WON WINNING | 21 G DRAW | LOST 1 LOS | 34 SING DRAV | V 4 | |
| FINALS | PLAYED | 22 | WON WINNING | 6 G DRAW | LOST | 8 SING DRAV | W 5 | |
| FINALS FLATED 22 WON 6 LOST 8 WINNING DRAW 3 LOSING DRAW 5 N.B. A winning / losing draw is determined by a team's position on the competition table in the event of a semi or final being drawn or tied. ** Teams with this symbol are no longer in the competition. }} Wentworthville changed their name to Holroyd in 1993 - 94. } Bexley changed their name to Canterbury-Bexley in 1997 - 98 * Holroyd changed their name to Holroyd Hills in 2000-2001 | | | | | | | | |

| AUE | BURN DIST | RICT CRI | CKET CLUI | B HONOUF | RS LIST |
|-------------------------------|---------------------------------|-------------------------------------|---------------------------------|----------------------------|---------------------------|
| | | | SINCE INCEP | | |
| | | | | | |
| <u>SEASON</u> | <u>1ST GRADE (A)</u> | <u>2ND GRADE (B)</u> | 3RD GRADE (C) | <u>4TH GRADE (D)</u> | TIM CREER CUP |
| 1951 - 52 | D. PERKINS | - | - | - | - |
| 1952-53 | D. PERKINS ** | - | - | - | - |
| 1953 - 54 1954-55 | D. PERKINS M. PARRY * | - J. SKINNER | - | - | - |
| 1955 - 56 | G. PARRY | J. UREN | - | - | - |
| 1956 - 57 | D. PERKINS | J. UREN | - | - | - |
| 1957-58 | D. PERKINS * | C. KERSLAKE | - | - | - |
| 1958 - 59 1959 - 60 | H. HARRISON D. PERKINS | J. LAWTON J. LAWTON | - | - | - |
| 1960 - 61 | G. PARRY | D. WOODWARD | - | - | - |
| 1961-62 | G. PARRY ** | D. WOODWARD | - | - | - |
| 1962-63 | G. PARRY ** | D. TRIBOLET | - | - | - |
| 1963-64 | G. PARRY ** | L. HOWARD | P. JAMES | - | - |
| 1964-65 1965-66 | R. HALL * G. PARRY * | K. GRIFFITHS D. TRIBOLET | D. TRIBOLET * P. BAMBURY | - | - |
| 1966 - 67 | R. HALL | J. SCORGIE | D. TRIBOLET | - | - |
| 1967 - 68 | L. MARKS | D. TRIBOLET | M. McSHANE | - | - |
| 1968 - 69 | L. MARKS | D. TRIBOLET | M. McSHANE | - | - |
| 1969 - 70 1970 - 71 | L. MARKS A. RUDGLEY | D. TRIBOLET D. TRIBOLET | M. McSHANE M. McSHANE | - | - |
| 1971-72 | H. HARRISON | D. TRIBOLET | K. GOUGH * | - | - |
| 1972 - 73 | H. HARRISON | D. TRIBOLET | P. MOONEY | - | - |
| 1973 - 74 | J. ROSS | B. MOORE | P. MOONEY | - | - |
| 1974-75 | J. ROSS | A. RUDGLEY | D. TRIBOLET * | - | - |
| 1975 - 76 1976 - 77 | r. Johnson J. Findlay | P. PERCEY P. PERCEY | G. WADE D. TRIBOLET | - | - |
| 1977-78 | J. FINDLAY | P. PERCEY | D. TRIBOLET * | - | - |
| 1978 - 79 | J. FINDLAY | D. TRIBOLET | - | - | - |
| 1979 - 80 | J. ROSS | D. TRIBOLET | - | - | - |
| 1980-81 1981 - 82 | J. ROSS * J. ROSS | D. TRIBOLET D. TRIBOLET | P. FINCH P. PERCEY | - | - |
| 1982 - 83 | K. COLLINS | D. VEIGAL | D. TRIBOLET | G. WADE | - |
| 1983-84 | J. ROSS | D. VEIGAL | P. PERCEY * | W. SHEPHERD | - |
| 1984-85 | J. ROSS | A. SMEE | D. TRIBOLET | W. SHEPHERD * | * - |
| 1985-86 1986-87 | D. HARVEY | D. NOYES ** | W. MARSHALL | W. SHEPHERD | - |
| 1987 - 88 | R. WILEY R. WILEY | D. NOYES T. SUCHY | W. SHEPHERD * W. SHEPHERD | P. PERCEY | - |
| 1988 - 89 | B. TRIBOLET | T. SUCHY | J. WALSH | S. BLOMFIELD | - |
| 1989-90 | T. WOOD ** | K. COLLINS * | R. GENTLES | T. LEBRETON | - |
| 1990-91 | T. WOOD | J. DAVINO * | G. LANGLEY | W. SHEPHERD | - |
| 1991 - 92 1992 - 93 | T. WOOD M. WOOD | J. DAVINO D. NOYES | T. SUCHY T. SUCHY | S. BLOMFIELD D. O'BRIEN | - |
| 1992 - 93 | M. TROY | C. MASTERSON | D. OBRIEN | M. ROUILLON | - |
| 1994 - 95 | M. TROY | B. HANSHAW | D. OBRIEN | M. ROUILLON | - |
| 1995 - 96 | M. TROY | N. HOPPER | M. WOOD ** | P. BUCHOLTZ | - |
| 1996 - 97 1997 - 98 | M. WARD M. WARD | C. DALEY M. HOLMES | M. WOOD | J. BELL J. BELL | - |
| 1997 - 98 1998 - 99 | M. WARD | M. HOLMES | M. WOOD M. WOOD | J. BELL J. BELL | S. MADDEN |
| 1999 - 00 | R. LOPEZ | M. COTTER | N. HOPPER ** | J. BELL | M. ROUILLON |
| 2000 - 01 | S. PHILIPSON | M. COTTER | M. HOLMES * | J. BELL | M. ROUILLON |
| 2001 - 02 | S. PHILIPSON | C. O'NEILL | R. BARBON ** | M. ROUILLON | J. AITKEN |
| 2002 - 03 2003 - 04 | S. PHILIPSON* | r. lopez r. barbon | M. COTTER P. COSTIN * | J. AITKEN J. AITKEN | J. FINDLAY S. MORTLOCK |
| 2004 - 05 | S. PHILIPSON | R. BARBON | P. COSTIN | J. AITKEN | M. ROUILLON ** |
| 2005 - 06 | S. PHILIPSON | R. BARBON | D. BURTON | J. AITKEN | M. ROUILLON |
| 2006 - 07 | S. PHILIPSON | R. BARBON | D. BURTON | J. AITKEN | M. COTTER |
| 2007 - 08 2008 - 09 | C. WATSON J. COLEMAN | R. BARBON R. BARBON* | D. BURTON D. BURTON | J. JEWISS J. JEWISS | J. AITKEN J. AITKEN |
| 2008 - 09 2009 - 10 | J. COLEMAN | R. BARBON ** | | C. NOVOSEL | J. AITKEN |
| 2010 - 11 | J. COLEMAN | S. FREEBURN | D. BURTON | C. NOVOSEL | J. AITKEN |
| 2011 - 12 | J. COLEMAN | S. FREEBURN | D. BURTON | G. SANDERS | J. AITKEN |
| | | ates Premiership ates Runners-up | | | |
| | N.B. Team N | lot Entered In 3rd | Grade In 1978-79 | and 1979-80 | |
| | | | | | |

| B B M B M I B E B I B I B I <td< th=""><th>GEORGE PARRY'' ATTING AGGREGA ATTING AVERAGI fin 250 runs and 9 inn. OWLING AGGREG OWLING AVERAG fin 20 wickets + 6 matches LINDSAY REES' FI BARBARA PERRY U CNCOURAGEMENT TRANK GREY PLAY BEST SLOW BOWL INDIVIDUAL GRA IST GRADE : 2ND GRADE : 3RD GRADE : AMME . COOK . GITTE . ROSS</th><th>ATE : E : SATE : SATE : ELDING U/21 PLAY AWARD : AWARD : CER OF TI ER AWA ADES TI C. GAR S. GITT S. COO. [461 435</th><th>AWA) YER : HE SE RD : EAM CDINE FE K</th><th>RD : RIES AW R BATT nimun</th><th><u>:</u> ARDS ING 1 8 Int</th><th>4TH 5TH MAS DE nings</th><th>GRA TERS TAIL</th><th>DE : DE : : : .S</th><th>S. C. S. C. L. C. A. M. B. D. S. A. D. J. D. J.</th><th>LAM LAM OHNS K. SII D. PA P. BA</th><th>TOU DUK DSON</th><th>Стсн</th><th>*** <u>MTC</u></th></td<> | GEORGE PARRY'' ATTING AGGREGA ATTING AVERAGI fin 250 runs and 9 inn. OWLING AGGREG OWLING AVERAG fin 20 wickets + 6 matches LINDSAY REES' FI BARBARA PERRY U CNCOURAGEMENT TRANK GREY PLAY BEST SLOW BOWL INDIVIDUAL GRA IST GRADE : 2ND GRADE : 3RD GRADE : AMME . COOK . GITTE . ROSS | ATE : E : SATE : SATE : ELDING U/21 PLAY AWARD : AWARD : CER OF TI ER AWA ADES TI C. GAR S. GITT S. COO. [461 435 | AWA) YER : HE SE RD : EAM CDINE FE K | RD : RIES AW R BATT nimun | <u>:</u> ARDS ING 1 8 Int | 4TH 5TH MAS DE nings | GRA TERS TAIL | DE : DE : : : .S | S. C. S. C. L. C. A. M. B. D. S. A. D. J. D. J. | LAM LAM OHNS K. SII D. PA P. BA | TOU DUK DSON | Стсн | *** <u>MTC</u> |
|--|--|---|--|--|------------------------------------|---|-------------------------------|--|--|--|---|--------------|-------------------|
| B M B M I B E B I B I I B I | ATTING AVERAGI fin 250 runs and 9 inn. OWLING AGGREG OWLING AVERAG fin 20 wickets + 6 matches LINDSAY REES' FI BARBARA PERRY U CNCOURAGEMENT RANK GREY PLAY BEST SLOW BOWL INDIVIDUAL GRA IST GRADE : 2ND GRADE : 3RD GRADE : 3RD GRADE : | E : <u>SATE :</u> <u>ELDING</u> <u>U/21 PLAY</u> <u>AWARD :</u> <u>AWARD :</u> <u>AWARD :</u> <u>AWARD :</u> <u>AWARD :</u> <u>AWARD :</u> <u>AUES TH</u> <u>C. GAR</u> <u>S. GITT</u> <u>S. COO</u> <u>100</u> | YER HE SE RD : EAM EDINE K E Mi 1ST - | AW AW R BATT nimun | ARDS ING 8 Int 3RD | 4TH 5TH MAS' DE' nings | GRA TERS TAII and 2: | DE : DE : : : .S | S. C L. C A. M B. D S. A S. A D. J J | OOK HRIST IARZO OONAL LAM LAM OHNS K. SII D. PA P. BA | DUK DSON TON NGH ANDYA ASTOW | Стсн | |
| M B B M 1 B E E B C C C C C C C C C C C C C C C C | din 250 runs and 9 inn. BOWLING AGGREG COWLING AVERAG din 20 wickets + 6 matches LINDSAY REES' FI BARBARA PERRY I CNCOURAGEMENT CNCOURAGEMENT CANK GREY PLAY BEST SLOW BOWL INDIVIDUAL GRA INDIVIDUAL GRA INDIVIDU | GATE : ELDING U/21 PLA' AWARD : AWARD : CER OF TI ER AWA ADES TH C. GAR S. GITT S. COO. I I I I I I I I I I I I I | YER HE SE RD : EAM EDINE K E Mi 1ST - | AW AW R BATT nimun | ARDS ING 8 Int 3RD | 4TH 5TH MAS' DE' nings | GRA TERS TAII and 2: | DE : DE : : : .S | L. C. A. M. B. D. S. A. S. A. D. J. | HRIST IARZO ONAL LAM LAM OHNS K. SII D. PA P. BA | DUK DSON TON NGH ANDYA ASTOW | Стсн | MTCH |
| B B M I E B I | COOK COOK COOK COOK COOK COOK COOK COOK | E : ELDING U/21 PLAY AWARD : (ER OF TI ER AWA ADES TH C. GAR S. GITT S. COO [100 100 100 100 100 100 100 | YER HE SE RD : EAM EDINE K E Mi 1ST - | AW AW R BATT nimun | ARDS ING 8 Int 3RD | 4TH 5TH MAS' DE' nings | GRA TERS TAII and 2: | DE : DE : : : .S | A. M B. D S. A. S. A. D. J I ns | IARZO DONAL LAM LAM OHNS K. SII D. PA P. BA | DUK DSON TON NGH ANDYA ASTOW | Стсн | MTC |
| M I B E F B I 2 3 N S. S. S. T. J. S. S. S. S. S. S. S. S. S. S. S. S. S. | fin 20 wickets + 6 matches LINDSAY REES' FI BARBARA PERRY U ENCOURAGEMENT RANK GREY PLAY BEST SLOW BOWL INDIVIDUAL GRA IST GRADE : 2ND GRADE : 3RD GRADE : 3RD GRADE : 4440 AME . COOK . GITTE | ELDING ELDING U/21 PLAY AWARD : (ER OF TH ER AWA ADES TH C. GAR S. GITT S. COO [TOT 461 435 | YER HE SE RD : EAM EDINE K E Mi 1ST - | AW AW R BATT nimun | ARDS ING 8 Int 3RD | 4TH 5TH MAS' DE' nings | GRA TERS TAII and 2: | DE : DE : : : .S | B. D. S. A. S. A. D. J. | ONAL LAM LAM OHNS K. SII D. PA P. BA | DSON ON NGH ANDYA ASTOW | Стсн | MTC |
| 'I B E B 1 2 3 N S. S. S. S. S. S. S. S. S. S. S. S. S. | LINDSAY REES' FI GARBARA PERRY U INCOURAGEMENT RANK GREY PLAY EST SLOW BOWL INDIVIDUAL GRA IST GRADE : 2ND GRADE : 3RD GRADE : 3RD GRADE : | ELDING U/21 PLA' AWARD : (ER OF T) ER AWA ADES TH C. GAR S. GITT S. COO [1007 461 435 | YER HE SE RD : EAM EDINE K E Mi 1ST - | AW AW R BATT nimun | ARDS ING 8 Int 3RD | 4TH 5TH MAS' DE' nings | GRA TERS TAII and 2: | DE : DE : : : .S | <i>S. A.</i> <i>S. A.</i> <i>D. J.</i> | LAM LAM OHNS K. SII D. PA P. BA | 'ON NGH ANDYA ASTOW | Стсн | MTC |
| B E B 1 2 3 3 N S S S S S S S S S S S S S S S S S | ARBARA PERRY I CNCOURAGEMENT RANK GREY PLAY BEST SLOW BOWL INDIVIDUAL GRA INDIVIDUAL GRA IST GRADE : 2ND GRADE : BRD GRADE : JAME . COOK . GITTE | U/21 PLAY AWARD : (ER OF T) ER AWA ADES TH C. GAR S. GITT S. COO. | YER HE SE RD : EAM EDINE K E Mi 1ST - | AW AW R BATT nimun | ARDS ING 8 Int 3RD | 4TH 5TH MAS' DE' nings | GRA TERS TAII and 2: | DE : DE : : : .S | <i>S. A.</i> <i>S. A.</i> <i>D. J.</i> | LAM LAM OHNS K. SII D. PA P. BA | 'ON NGH ANDYA ASTOW | Стсн | MTCI |
| E F B 1 2 3 N N S. S. S. S. S. S. S. S. S. S. S. S. S. | ENCOURAGEMENT RANK GREY PLAY BEST SLOW BOWL INDIVIDUAL GRA IST GRADE : 2ND GRADE : 3RD GRADE : 3RD GRADE : 4 4 4 4 4 5 5 7 7 7 7 7 7 7 7 7 7 7 7 7 | AWARD : (ER OF T) ER AWA ADES TH C. GAR S. GITT S. COO [1000 461 435 | EAM EAM EAM EDINE FE K I I I ST - | AW R BATT nimun 2ND 69 | ARDS ING 8 Int 3RD | 4TH 5TH MAS' DE' nings | GRA TERS TAII and 2: | DE : DE : : : .S | S. A. D. J. | LAM OHNS K. SH D. PA P. BA | NGH ANDYA ASTOW | Стсн | MTCI |
| B 1 2 3 N S. S. S. T. J. S. S. S. S. S. S. S. S. S. S. S. S. S. | EST SLOW BOWL INDIVIDUAL GR ST GRADE : ND GRADE : BRD GRADE : AME . COOK . GITTE | ER AWA ADES TH C. GAR S. GITT S. COO [] 100 461 435 | RD : EAM EDINE E K E Mi 1ST | AW R BATT nimun 2ND 69 | ARDS ING 8 Int 3RD | 4TH 5TH MAS' DE' nings | GRA TERS TAII and 2: | DE : DE : : : .S | <i>D. J</i> | OHNS K. SII D. PA P. BA | NGH ANDYA ASTOW | Стсн | мтсі |
| 1 2 3 3 N S. S. S. T. J. S. S. P. B. N N S. S. G | INDIVIDUAL GRA IST GRADE : 2ND GRADE : 3RD GRADE : 4 MAME . COOK . GITTE | ADES TH C. GAR S. GITT S. COO [] 100 461 435 | EAM EDINE FE K I I I ST - | R BATT nimun 2ND 69 | ING 1 8 Int 3RD | 4TH 5TH MAS' DE' nings | GRA TERS TAII and 2: | DE : DE : : : .S | ns | K. SIA D. PA P. BA | NGH ANDYA ASTOW | Стсн | MTCI |
| 1 2 3 3 N S. S. S. T. J. S. S. F. B. N S. S. C. S. C. S. S. S. S. S. S. S. S. S. S. S. S. S. | IST GRADE : 2ND GRADE : 3RD GRADE : 3RD GRADE : 3AME . COOK . GITTE | C. GAR S. GITT S. COO. []] []] []]] []]]]] [] | EDINE TE K Mi 1ST | R BATT nimun 2ND 69 | ING 1 8 Int 3RD | 4TH 5TH MAS' DE' nings | GRA TERS TAII and 2: | DE : : .S 50 Ru | ns | D. PA P. BA | ANDYA ASTOW | Стсн | MTCI |
| 2 3 N S. S. S. J. S. B. N G | 2ND GRADE : BRD GRADE : MAME . COOK . GITTE | S. GITT S. COO. | TE K Mi IST | BATT nimun 2ND 69 | n 8 In 3RD | <u>5TH</u> MAS' DE' nings 4TH | GRA TERS TAII and 2: | DE : : .S 50 Ru | ns | D. PA P. BA | ANDYA ASTOW | Стсн | МТСІ |
| 3 N S. S. J. J. B. N G | BRD GRADE : MAME . COOK . GITTE | S. COO. | <i>K</i> Mi 1ST | nimum 2ND 69 | n 8 In 3RD | MAS' DE' nings 4TH | TERS TAIL and 2: | <u>:</u> .S 50 Ru | ns | P. BA | ASTOW | Стсн | MTCH |
| N S. S. J. S. P. B. N. G | IAME . COOK . GITTE | | E Mi 1ST - | nimum 2ND 69 | n 8 Inn 3RD | DE' nings 4TH | TAIL and 2: | .S 50 Ru | ns | | | Стсн | MTCH |
| S. S. J. S. P. B. N. G | . COOK . GITTE | 461 435 | Mi 1ST - | nimum 2ND 69 | n 8 Inn 3RD | nings 4TH | and 2: | 50 Ru | | HS | AVE | | MTCI |
| S. S. J. S. P. B. N. G | . COOK . GITTE | 461 435 | Mi 1ST - | nimum 2ND 69 | n 8 Inn 3RD | nings 4TH | and 2: | 50 Ru | | HS | AVE | | мтсі |
| S. S. J. S. P. B. N. G | . COOK . GITTE | 461 435 | - | 69 | | | 5TH | INN | NO | HS | AVE | | мтсі |
| S. T. J. S. P. B. N. G. | . GITTE | 435 | | | 392 | | - | | 110 | 110 | | | |
| T. J. S. P. B. N. G | | | 0 | 426 | | - | - | 10 | 1 | 115 | 51.22 | 7 | 10 |
| J. S. P. B. N. G. | . ROSS | | _ | 740 | - | - | - | 14 | 4 | 97* | 43.50 | 3 | 15 |
| S. P. B. N. G | | 353 | - | 7 | 124 | 196 | 26 | 12 | 2 | 123 | 35.30 | 3 | 14 |
| P. B. N. G | . O'NIEN | 328 | 300 | 28 | - | - | - | 17 | 1 | 65 | 20.50 | 6 | 15 |
| B. N. N. G | . KUMAR | 290 | - | 7 | 79 | 28 | 176 | 12 | 1 | 84 | 29.00 | 8 | 11 |
| N. N. G | ABBOUD | 286 | - | - | - | | 286 | 17 | 1 | 45* | 17.88 | 4 | 18 |
| N. G | . DONALDSON | 282 | 282 | - | - | - | - | 15 | 3 | 48* | 23.50 | 12 | 16 |
| G | I. TAYLOR I. ROSS | 268 263 | 268 | - 21 | - 242 | - | - | 16 8 | 1 2 | 71 91 | 17.87 43.83 | 11 3 | 15 7 |
| | . COWAN | 203 | [| 141 | 117 | | | 5 | $\frac{2}{2}$ | 101* | 43.83 86.00 | 1 | 5 |
| | COWAN | 257 | 257 | - | - | - | - | 15 | 2 | 88* | 19.77 | 7 | 14 |
| | | | | | | | | | | | | | |
| | | | | BOWI | | | ETAI | | | | | | |
| | NAME | ТОТ | 1ST | 2ND | 3RD | 4TH | 5TH | 0 | Μ | RUN | AVE | BEST | MTCH |
| L | . CHRISTOU | 44 | - | 12 | 32 | - | - | 164.4 | 35 | 469 | 10.66 | 7/23 | 14 |
| | C. GARDINER | 43 | 43 | - | - | - | - | 200.1 | 37 | 599 | 13.93 | 7/42 | 15 |
| J. | . COLEMAN | 37 | 37 | - | - | - | - | 187.3 | 29 | 536 | 14.49 | 5/17 | 15 |
| A | . MARZOUK | 33 | - | 33 | - | - | - | 130.0 | 33 | 302 | 9.15 | 7/12 | 12 |
| | . GAUCI | 31 | - | - | 31 | - | - | 146.2 | 25 | 429 | 13.84 | 4/51 | 14 |
| | . ALAM | 30 | - | 10 | 20 | - | - | 108.4 | 37 | 278 | 9.27 | 5/16 | 11 |
| | . JOHNSON | 30 | 30 | - | - | - | - | 153.5 | 24 | 434 | 14.47 | 4/19 | 14 |
| | . COOK | 24 | - | 1 | 23 | - | - | 116.1 | 16 | 389 | 16.21 | 4/64 | 10 |
| | D. BURTON | 23 | - | - | 23 | - | - | 120.2 | 38 | 241 | 10.48 | 5/26 | 12 |
| | I. LABROOY | 23 | - | 23 | - | - | - | 132.5 | 46 | 304 | 13.22 | 5/42 | 9 |
| | DADANIC | 23 21 | - | 23 | - | - | - | 135.3 | 23 | 436 | 18.96 | 4/41 | 12 |
| |). PAPANIS SINCH | 11 71 | - | - | - | 20 | 1 | 94.1 84 1 | 20 | 289 280 | 13.76 | 6/31 | 10 |
| | K. SINGH | | | - 1 | - | - 17 | 21 | 84.1 91.4 | 10 19 | 289 317 | 13.76 15.85 | 4/17 6/27 | 16 |
| Р. | | 21 21 20 | | - | 3 | | | | | | 1 10.00 | 041 | 10 |

| TROP | HY AWARD | WINNERS SI | NCE 1970 - 71 | SEASON |
|------------------------|-----------------------------|---------------------------|-----------------------------|------------------------------|
| | <u>BATTING</u> AGGREGATE | <u>BATTING</u> AVERAGE | <u>BOWLING</u> AGGREGATE | BOWLING AVERAGE |
| 1070 71 | R. JOHNSON | R. JOHNSON | R. JOHNSON | R. JOHNSON |
| 1970 - 71 1971 - 72 | J. KHALIFEH | J. KHALIFEH | F. MOLSKI | K. GOUGH |
| 1971 - 72 | T. SUCHY | J. RHALIFEN P. PERCEY | A. RUDGELEY | D. GILLARD |
| 1972 - 73 1973 - 74 | T. SUCHY | T. SUCHY | A. KUDGELE I D. GILLARD | A. SMEE |
| 1973 - 74 1974 - 75 | M. BOWEN | W. SHEPHERD | D. GILLARD | G. SIMMONS |
| 1975 - 76 | T. SUCHY | T. SUCHY | R. JOHNSON | R. JOHNSON |
| 1976 - 77 | D. STANFORD | D. STANFORD | D. HARVEY | D. HARVEY |
| 1977 - 78 | R. JOHNSON | R. GENTLES | R. JOHNSON | K. GOUGH |
| 1978 - 79 | G.KENNY | G.KENNY | I. JOHNSON | B. TRIBOLET |
| 1979 - 80 | D. WRIGHT | T. ROSS | I. JOHNSON | I. JOHNSON |
| 1980 - 81 | R. GENTLES | R. GENTLES | D. HARVEY | R. JOHNSON |
| 1981 - 82 | M. TERREIRO | R. GENTLES | G. WADE | C. SPENCE |
| | | | D. ROLL | |
| 1982 - 83 | G. KENNY | G. WADE | B. COUPAR | B. COUPAR |
| 1983 - 84 | M. COTTER | T. BYRNES | J. MOLONEY | I. JOHNSON |
| 1984 - 85 | T. ROSS | T. ROSS | D. ROLL | D. ROLL |
| 1985 - 86 | W. MARSHALL | W. MARSHALL | D. HARVEY | R. JOHNSON |
| 1986 - 87 | T. BYRNES | W. MARSHALL | R. JOHNSON | R. JOHNSON |
| 1987 - 88 | G. RYAN | G. RYAN | R. JOHNSON | R. JOHNSON |
| 1988 - 89 | S. BLOMFIELD | S. BLOMFIELD | A. JULIEN | A. JULIEN |
| 1989 - 90 | N. YOUNIS | K. COLLINS | A. DOWNTON | G. KASSIS |
| 1990 - 91 | K. COLLINS | K. COLLINS | T. WOOD | T. WOOD |
| 1991 - 92 | S.ABERCROMBIE | S.ABERCROMBIE | T. WOOD | T. WOOD |
| 1992 - 93 | M. WOOD | G. LANGLEY | D. O'BRIEN | J. COOK |
| 1993 - 94 | S.ABERCROMBIE | T. OWENS | G. MITCHELL | B. STONE |
| 100 1 0 - | | | B. STONE | |
| 1994 - 95 | J. BELL | T. OWENS | M. MITCHELL | M. BENSEMANN |
| 1995 - 96 | A. LAWSON | A. LAWSON | M. McDERMOTT | M. MITCHELL |
| 1996 - 97 1997 - 98 | P. WATKINS C. DALEY | S. PERKS K. COLLINS | J. DOWLING | J. DOWLING |
| 1997 - 98 1998 - 99 | C. DALE I R. LOPEZ | R. LOPEZ | M. WOOD M. McDERMOTT | M. WOOD |
| 1998 - 99 1999 - 00 | R. LOPEZ S. ATTARD | R. LOPEZ F. NEWMAN | M. McDERMOTT | C. O'NEILL J. IVASTINOVIC |
| 2000 - 01 | N. RUGLESS | R. BARBON | M. McDERMOTT | M. POTTER |
| 2000 - 01 2001 - 02 | D. ARTHUR | C. O'NEILL | M. MITCHELL | C. DALEY |
| 2001 - 02 2002 - 03 | C. WATSON | C. WATSON | P. SULLIVAN | P. SULLIVAN |
| 2002 03 | C. WATSON | T. ROSS | P. SULLIVAN | K. WICKS |
| 2004 - 05 | M. COLLISON | M. COLLISON | D. WOOD | M. SHIELDS |
| 2005 - 06 | B. COLLISON | R. HAKIM | J. JEWISS | M. SZADY |
| 2006 - 07 | B. DONALDSON | B. DONALDSON | I. KAHN | T. MILLER |
| 2007 - 08 | C. WATSON | D. BURTON | M. BURTON | M. BURTON |
| | | | J. JEWISS | |
| 2008 - 09 | R. HAKIM | S. GITTE | P. BASTOW | M. LABROOY |
| 2009 - 10 | N. TAYLOR | N. TAYLOR | I. KAHN | I. KAHN |
| 2010 - 11 | B. DONALDSON | P. BASTOW | L. CHRISTOU | M. LABROOY |
| 2011 - 12 | S. COOK | S. COOK | L. CHRISTOU | A. MARZOUK |
| | Qualifications to win | n the above trophies a | re : | |
| | BATTING AVERAG | GE / AGGREGATE : | 8 Innings & 250 R | uns |
| | BOWLING AVERA | GE / AGGREGATE : | - | |
| | | | | |

PLAYER OF THE YEAR AND FIELDING AWARD POINTS PLAYER OF THE YEAR TOP 10 POINTS GAMES L. CHRISTOU 85.0 13 80.0 **C. GARDINER** 12 79.0 J. COLEMAN 12 76.0 S. GITTE 13 76.0 **B. DONALDSON** 13 T. ROSS 75.0 13 P. ABBOUD 75.0 15 *** 74.0 **D. GAUCI** 13 J. O'NIEN 69.0 12 I. COWAN 69.0 11 FIELDING AWARD TOP 10 POINTS GAMES 90.0 **B. DONALDSON** 13 P. ABBOUD 85.0 15 *** S. GITTE 84.0 13 82.0 N. TAYLOR 12 79.0 **D. GAUCI** 13 76.0 J. COLEMAN 12 J. O'NIEN 76.0 12 T. ROSS 72.5 13 L. CHRISTOU 72.0 13 I. COWAN 70.0 11 *** Players playing more than 14 games in the normal rounds have had their points reduced by pro-rata to reflect the equivalent points achieved in 14 games.

| | DELUQUIG | | |
|------------------------|--|--------------------------|---|
| | PREVIOUS | CLUB AWARD | WINNERS |
| <u>GEORGE P</u> | ARRY PLAYER OF TH | E YEAR AWARD (E | stablished 1963) |
| 1963 - 64 | N. MATTHEWS | 1988 - 89 | T. BURTON |
| 1964 - 65 | R. HALL | 1989 - 90 | G. KASSIS |
| 1965 - 66 | G. PARRY | 1990 - 91 | T. WOOD |
| 1966 - 67 1967 - 68 | K. WILLIAMS T. SUCHY | 1991 - 92 1992 - 93 | T. WOOD M. WOOD |
| 1968 - 69 | A. RUDGELEY | 1993 - 94 | G. MITCHELL |
| 1969 - 70 | L.WEBSTER | 1994 - 95 | M. BENSEMANN |
| 1970 - 71 | R. JOHNSON | 1995 - 96 | M. McDERMOTT |
| 1971 - 72 | F. MOLSKI | 1996 - 97 | J. DOWLING |
| 1972 - 73 | R. JOHNSON | 1005 00 | K. WICKS |
| 1973 - 74 1974 - 75 | F. MOLSKI A. SMEE | 1997 - 98 | J. DOWLING |
| 1974 - 75 1975 - 76 | A. SMEE R. JOHNSON | 1998 - 99 1999 - 00 | R. LOPEZ S. ATTARD |
| 1976 - 77 | I. JOHNSON | 2000 - 01 | R. BARBON |
| 1977 - 78 | R. JOHNSON | 2001 - 02 | D. ARTHUR |
| 1978 - 79 | I. JOHNSON | 2002 - 03 | P. SULLIVAN |
| 1979 - 80 | I. JOHNSON | 2003 - 04 | P. SULLIVAN |
| 1980 - 81 | D. HARVEY | | C. WATSON |
| 1981 - 82 | G. WADE | 2004 - 05 | M. COLLISON |
| 1982 - 83 | B. TRIBOLET | 2005 - 06 | J. JEWISS C. WATSON |
| 1983 - 84 1984 - 85 | P. McDERMID B. COUPAR | 2006 - 07 2007 - 08 | C. WATSON C. WATSON |
| 1704 - 05 | W. SHEPHERD | 2007 - 00 | P. BASTOW |
| 1985 - 86 | W. MARSHALL | 2009 - 10 | D. JOHNSON |
| 1986 - 87 | W. MARSHALL | 2010 - 11 | D. BURTON |
| 1987 - 88 | G. KASSIS | 2011 - 12 | L. CHRISTOU |
| | M. COTTER | | |
| THE LIND | SAY REES FIELDIN | <u>G AWARD (Est</u> | ablished 1970) |
| 1970 - 71 | P. MOONEY | 1989 - 90 | D. SCLAVOS |
| 1971 - 72 | D. TRIBOLET | 1990 - 91 | T. ROSS |
| 1972 - 73 | J. ROSS | 1991 - 92 | B. TARLINTON |
| 1973 - 74 | J. FINDLAY | 1992 - 93 | C. WILKINSON |
| 1974 - 75 1975 - 76 | T. SUCHY P. JACKYMIN | 1993 - 94 1994 - 95 | M. PURDON J. CLARK |
| 1973 - 70 | D. STANFORD | 1995 - 96 | C. CLUNAS |
| 1976 - 77 | J. FINDLAY | 1996 - 97 | B. TARLINTON |
| | L. REES | 1997 - 98 | S. MOBBS / D. DIAS |
| | A. SMEE | 1998 - 99 | A. LOVERIDGE |
| 1977 - 78 | D. TRIBOLET | 1999 - 00 | N. GEALE |
| 1978 - 79 | J. FINDLAY | 2000 - 01 | N. GEALE |
| 1979 - 80 | P. PERCEY | 2001 - 02 | B. TRELOAR |
| 1980 91 | A. SMEE | 2002 - 03 2003 - 04 | B. TRELOAR I WEILEV |
| 1980 - 81 | I. JOHNSON L. REES | 2003 - 04 2004 - 05 | J. WEILEY B. TRELOAR |
| 1981 - 82 | K. FARLEY | 2004 - 05 | J. NOVOSEL |
| 1982 - 83 | K. FARLEY | 2005 - 06 | J. NOVOSEL |
| 1983 - 84 | J. ROSS | 2006 - 07 | G. STARKEY |
| 1984 - 85 | G. BIRD | 2007 - 08 | P. GREENTREE |
| 1985 - 86 | J. MITRI | 2008 - 09 | A. CRASTO N. POSS |
| 1986 - 87 1987 - 88 | D. GAY V. ZUBAK | 2009 - 10 2010 - 11 | N. ROSS T. WOOD (Thomas) |
| 1988 - 89 | D. DIAS | 2010 - 11 2011 - 12 | B. DONALDSON |
| 1900-09 | J. MAGUIRE | 2011 - 12 | b. DONALDSON |
| | DAVE TRIBOLE | CLUBMAN OF THE | <u>EYEAR</u> |
| 1979 - 80 | A. SMEE | 1996 - 97 | M. WOOD |
| 1980 - 81 | I. JOHNSON | 1997 - 98 | T. WARD |
| 1981 - 82 | A. SMEE | 1998 - 99 | M. POTTER |
| 1982 - 83 1983 - 84 | A. SMEE K. COLLINS | 1999 - 00 2000 - 01 | M. POTTER P. ABBOUD |
| 1983 - 84 1984 - 85 | K. COLLINS K. COLLINS | 2000 - 01 2001 - 02 | P. ABBOUD N. NOVOSEL & C. TRELOAR |
| 1985 - 86 | J. ROSS | 2001 - 02 2002 - 03 | N. NOVOSEL & C. TRELOAK N. NOVOSEL |
| 1986 - 87 | W. MARSHALL | 2002 - 05 2003 - 04 | N. NOVOSEL |
| 1987 - 88 | K. COLLINS | 2004 - 05 | N. NOVOSEL |
| 1988 - 89 | S. BLOMFIELD | 2005 - 06 | D. ROSE & P. ABBOUD |
| 1989 - 90 | R. HADLEY | 2006 - 07 | M. WOOD |
| 1990 - 91 | V. CONNOR | 2007 - 08 | M. WOOD & N. NOVOSEL |
| 1991 - 92 1992 - 93 | M. WOOD M. WOOD | 2008 - 09 2009 - 10 | M. POTTER P. ABBOUD |
| 1992 - 93 1993 - 94 | R. HADLEY | 2009 - 10 2010 - 11 | M. ROUILLON |
| 1993 - 94 | T. SUCHY | 2010 - 11 2011 - 12 | P. BASTOW |
| 1995 - 96 | P. BUCHOLTZ | | |
| | THE BEST SPIN | BOWLER AWARD | |
| 1983 - 84 1984 - 85 | K. FARLEY (21 Wkts) B. KINSELLA (24 Wkts) | 1998 - 99 1999 - 00 | R. LOPEZ (29 Wkts) S. EPEEBURN (29 Wkts) |
| 1984 - 85 1985 - 86 | B. KINSELLA (24 Wkts) | 1999 - 00 | S. FREEBURN (29 Wkts) |
| 1985 - 86 1986 - 87 | L. PENDREIGH (30 Wkts) J. WALSH (29 Wkts) |) 2000 - 01 | { D. WOOD (21 Wkts) { B. STONE (21 Wkts) |
| 1987 - 88 | B. DAVINO (32 Wkts) | 2001 - 02 | C. DALEY (35 Wkts) |
| 1988 - 89 | T. WOOD (25 Wkts) | 2001 - 02 2002 - 03 | C. WATSON (27 Wkts) |
| 1989 - 90 | A. DOWNTON (35 Wkts) | 2003 - 04 | A. BAKER (27 Wkts) |
| 1990 - 91 | T. WOOD (69 Wkts) | 2004 - 05 | D. WOOD (34 Wkts) |
| 1991 - 92 | T. WOOD (37 Wkts) | 2004 - 05 | D. WOOD (34 Wkts) |
| 1992 - 93 | B. STONE (19 Wkts) B. STONE (27 Wkts) | 2005 - 06 | A. BAKER (21 Wkts) P. VAN NIEKEPK (27 Wkts) |
| 1993 - 94 1994 - 95 | B. STONE (27 Wkts) M.BENSEMANN (20 Wkts | 2006 - 07) 2007 - 08 | P. VAN NIEKERK (27 Wkts) C. WATSON (28 Wkts) |
| 1994 - 95 1995 - 96 | S. ROY (39 Wkts) | 2007 - 08 2008 - 09 | M. LABROOY (33 Wkts) |
| 1996 - 97 | { M. WOOD (22 Wkts) | 2009 - 10 | D. JOHNSON (41 Wkts) |
| | { D. BETTIOL (22 Wkts) | 2010 - 11 | D. JOHNSON (34 Wkts) |
| 1997 - 98 | M. WOOD (42 Wkts) | 2011 - 12 | D. JOHNSON (30 Wkts) |
| | | | |

SPECIAL MEDALLION ACHIEVEMENT AWARDS FOR 2011 - 12

Achievement awards are earned by players who attain the following milestones in their career with Auburn District Cricket Club :

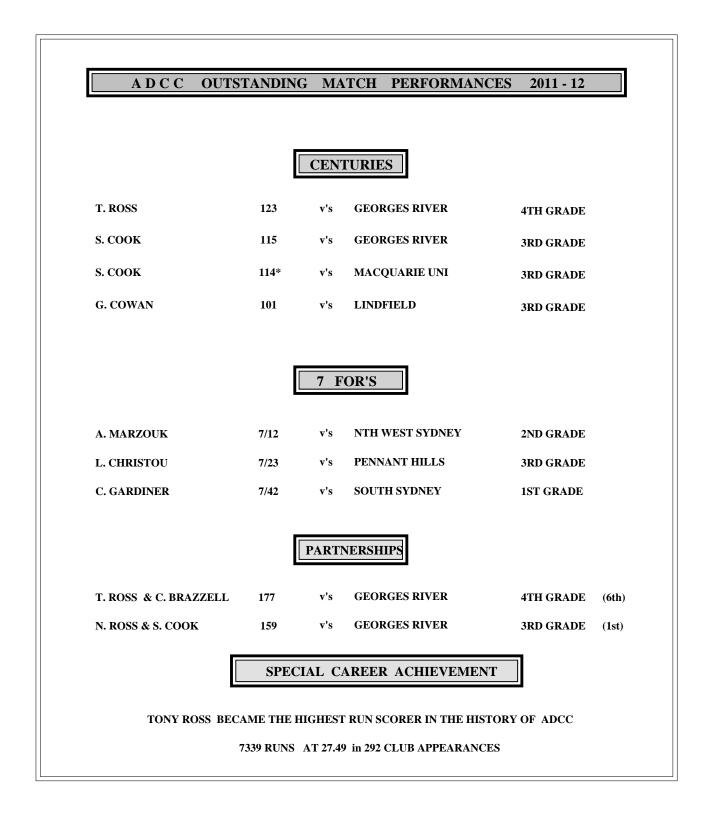
| BRONZE MEDALLION | 100 matches or 100 wickets or 1000 runs |
|-------------------------|---|
| SILVER MEDALLION | 150 matches or 200 wickets or 2000 runs |
| GOLD MEDALLION | 200 matches or 300 wickets or 3000 runs |

The committee can provide a further award for any advancement beyond the gold medallion. For example : 200, 250, 350 matches, or 4000, 5000, 6000 runs, or 400, 500, 600 wickets.

Whenever an "ADVANCED ACHIEVEMENT" is reached it is listed in this section of the Annual Report each season. The Committee in office prior to the AGM decides on the recipients, if any, for this award.

D. BURTON GOLD MEDALLION **300 WICKETS R. BARBON** GOLD MEDALLION **200 MATCHES** P. ABBOUD SILVER MEDALLION **2000 RUNS** I. COWAN SILVER MEDALLION **2000 RUNS G. STARKEY** SILVER MEDALLION **2000 RUNS** P. ABBOUD SILVER MEDALLION **200 WICKETS J. COLEMAN** SILVER MEDALLION 200 WICKETS A. BAKER **BRONZE MEDALLION 1000 RUNS** S. COOK **BRONZE MEDALLION 1000 RUNS** M. KIRWAN **BRONZE MEDALLION 1000 RUNS** N. TAYLOR **BRONZE MEDALLION 1000 RUNS** L. CHRISTOU **BRONZE MEDALLION 100 WICKETS D. JOHNSON BRONZE MEDALLION 100 WICKETS M. WAKEFORD BRONZE MEDALLION 100 WICKETS BRONZE MEDALLION** J. COLEMAN **100 MATCHES B. DONALDSON BRONZE MEDALLION 100 MATCHES B. FRANKSON BRONZE MEDALLION 100 MATCHES**

The Following Players Achieved These Milestones During The 2011 - 12 Season:



| | 1ST GRADE | TEAM SCORES | AND RES | SUL | .TS 2011 - | 12 |
|------------------|--------------------|------------------------------|--------------------|-----|--------------------|--------------------|
| ROUND | <u>OPPONENT</u> | <u>SCORES</u> | | | | <u>RESULT</u> |
| 1 | SOUTH SYDNEY | AUBURN SOUTH SYDNEY | 6/199 dec 10/86 | & | 5/96 | Won First Innings |
| 2 | NTH WEST SYDNEY | AUBURN NTH WEST SYDNEY | 6/184 10/183 | | | Won First Innings |
| 3 | GEORGES RIVER | AUBURN GEORGES RIVER | | | 4/191 dec 8/100 | Won First Innings |
| 4 | LINDFIELD | AUBURN LINDFIELD | | | 8/108 10/92 | WON OUTRIGHT |
| 5 | STRATHFIELD | AUBURN STRATHFIELD | 2/201 10/199 | | | Won First Innings |
| 6 | WARRINGAH | AUBURN WARRINGAH | 6/190 9/187 | | | Won First Innings |
| 7 | SOUTHERN DISTRICTS | AUBURN SOUTHERN DISTRICTS | 6/172 10/76 | | | Won First Innings |
| 8 | SOUTHERN DISTRICTS | AUBURN SOUTHERN DISTRICTS | 6/172 10/157 | | | Won First Innings |
| 9 | EPPING | AUBURN EPPING | 10/125 10/168 | & | 3/134 | Lost First Innings |
| 10 | PENNANT HILLS | AUBURN PENNANT HILLS | 2/36 10/173 | | | DRAW |
| 11 | BURWOOD | AUBURN BURWOOD | 10/93 8/94 | | | Lost First Innings |
| 12 | MACQUARIE UNI | AUBURN MACQUARIE UNI | 10/143 8/144 | | | Lost First Innings |
| 13 | ROSEVILLE | AUBURN ROSEVILLE | 1/50 10/179 | | | DRAW |
| 14 | LANE COVE | AUBURN LANE COVE | 5/60 10/59 | | | Won First Innings |
| QUARTER FINAL | STRATHFIELD | AUBURN STRATHFIELD | 8/150 - | | | DRAW |
| SEMI FINAL | BURWOOD | AUBURN BURWOOD | 10/106 10/342 | | | Lost First Innings |

1st Grade Captain's Report



Congratulations to Lane Cove on a great and well-deserved Premiership.

The 2011-2012 season has been one of the most fragmented by weather since well before the Olympics. Despite this the first grade Eagles ate their Christmas puddings on top of the 1st grade ladder and without a loss. Then came the New Year.

Auburn faced Epping for their first match in 2012 which they should have won. Somehow after dismissing Epping for only 168 on a pretty good deck, Auburn struggled and was all out for 125. The Eagle batsmen did not show enough respect for good bowling and fielding.

Round 10 against Pennant Hills was a washout but should have been a win for Auburn. Round 11 was a low-scoring local derby against Burwood with Auburn all out for a miserable 93 which Burwood just squeaked past at 8-94. Round 12 was another low-scoring, close loss to Macquarie Uni. Round 13 was another washout against the struggling Roseville team which the lads reasonably expected would have been a win.

Round 14 was a do or die effort against Lane Cove who now occupied the top of the ladder and were ultimately the Premiers. Jason Coleman and Iain Cowan opened in the 50-over affair and destroyed Lane Cove's great batting line-up sending them to the showers with only 59 to defend. Their great bowling attack then got stuck into Auburn's batting but 59 runs would never be defendable. Auburn passed them 5-60. Ben Donaldson's 27 n.o. was the knock of the day. You Beauty—we can beat anyone and must be a real chance!!

Auburn went into the Qualifying Finals against Strathfield in improved spirits after that great win over Minor Premiers, Lane Cove. Auburn batted first and got to 5-150 when the dreary wet weather killed off all hope of any further play giving the lads free passage to the Semi-final.

In the Semi-final against Burwood, Auburn won the toss, batted first and ummm... errrr... OOPS all out 106—eeeek! Sadly there was to be no magnificent Auburn bowling resurrection. Burwood batted and batted and batted, eventually reaching an unpassable 341.

This Auburn first grade squad is arguably the best balanced in the competition. Few teams in Shires cricket or even Grade would have a tougher, more experienced and cleverer captain than Jason Coleman. There is abundant batting talent. The team has a great bowling attack with genuine express pace, clever seam and wily spin; plus more than adequate fielding. Yet from the first match in the New Year everything fell apart. And the weather was not to blame for all of it. Assuming most of the team will be together next season, what needs to be changed?

Certainly a great opening bat would help but really, this team never took to the oval with less than 9 specialist level batsmen; even the team's 10 and Jack could wield the willow. Looking for a batting wonder is the easy option and while such a critter would be welcome, it is unlikely to be the real solution. The talent is already there. Somehow they need to discover how to get the most out of their abilities. Any team that can crush the Premiers Lane Cove like Auburn did has all the ability it needs.

Is it possible that the deep problem lies in what goes on between the ears of the guys? Steve Waugh once said (this is a paraphrase) "if cricket is 90% mental and 10% physical skills why do we spend 99% of our time practising the physical skills?" If the squad's mental approach is the problem, why not address it at the outset of the season? We need to ensure that nothing is left undone when helping our talented and loyal players achieve their dreams.

Many if not most players go through an entire career without winning a senior team Premiership. The core of this squad CAN win the 1st grade Premiership and SHOULD. But changes need to be made. The simplest change is to our mental approach to both our personal skills and to the match overall.

Auburn Eagles 1st grade for 2012-2013 Shire Premiers! Let's do it!!!

Don Rose on behalf of Jason Coleman

1st Grade Player Profiles



Raoul 'Growler' Barbon—Growler did not make the first grade side until he was in his late thirties. Once there he proved his worth as an impact player with belligerent but highly effective and consistent batting and clever medium pace bowling when needed. Growler is also one of Auburn's most successful Premiership captains which is always useful to have in the squad. Growler often held collapsing innings together with a clever mix of care and opportunistic

stroke-making.



Kasun 'Bulla' Bulathsinghala—Quite simply Bulla is the best wicket-keeper in Shires cricket and has been over the past few seasons. Aside from gleefully accepting every catch on offer, he often makes some wildly delivered quicker balls look almost intentional with just a few gliding steps to either side. Spinners like Dan Johnson and Mo Dewji delight in having a keeper with his skills standing up to the stumps to snare the merest glimpses of chances on

offer. He is also a devastating batsman on his day.



Jason 'Keeno' Coleman—Keeno, our great captain is all but a professional cricketer, and this shows in his leadership, captaincy and cricket skills. His talented first grade squad is largely the result of players wanting to play with him. On the oval, Keeno is known for the intensity and ferociousness of his play. But captaincy and intensity tell only part of the story: his personal wicket count is consistently in the high 30's and at this season's average of 15.11

clearly his bowling is one of the team's main strike forces. Keeno is a capable batsman often putting himself in harm's way when wickets are falling.



Iain 'Icy' Cowan—If pure heart could win a Premiership this guy would get us there on his own. As a genuine all-rounder Icy takes the new ball more often than not and is frequently seen opening the batting innings or at first drop. Every team needs a guy like Iain who gives everything he can for his team mates. And he is such a quiet, unassuming chap in the dressing room too (not!).



Mohamed 'Mo' Dewji—Mo was brought up to fill a vacancy and had an amazing match against Warringah, taking 6-37. Mo's deft left arm orthodox tweakers are a great foil for DJ's offies. Mo is a more than useful middle order batsman in the lower grades and needs to bring that quality with him to ones to ensure he cements his spot.



Ben 'Donno' Donaldson—Currently Donno is the team's most consistently dangerous batsman and deeply respected if not feared by opposition teams. He is also one of the mainstays in the team's current strong fielding with some great grabs in the slips and an ability to field well in other key positions as needed.

Donno should have another great 600+ runs season next.



Chris 'Dingo' Gardiner—Widely regarded as the quickest bowler in Shires this season, Dingo brought some genuine sting into the Auburn attack. His searing pace was rated by at least one knowledgeable umpire as "somewhere in the mid-140's". Most of Dingo's wickets are either bowled, LBW or caught behind showing that he is not only quick but attacks the stumps. Although he usually batted at eleven, he is one of the better tail-enders seen in Auburn's first grade.



Dan 'DJ' Johnson—This season has been strangely subdued from this highly skilled, wily and experienced all-rounder. Perhaps one of the best off-spinners in Shires at the moment or past few decades, he is certainly the best Auburn spinner since Tommy Wood over two decades ago. DJ is often found fielding somewhere between point and extra cover or in some other run-saving position and normally walks off with the most mud and grass stains on his trousers from

diving to successfully cut off runs. Next season we need to see the gifted batsman DJ unquestionably is, stand up to be counted.



Michael 'The Librarian' Kirwan—Yet another of the team's gifted allrounders. Michael had a quiet season with both bat and ball. He is another player who can have surprising impact on a match with either bat or ball when on song. And he is no slouch in the field. 2012-2013 is a season where Mike should stand up and display his talents once again for the benefit of his team mates.



Jay 'Onions' O'Nien—Our English import was everything Danny Kerry promised and more. In a season where many very fine batsmen were in indifferent form, Jay was a rock around whom the team often built whatever score they could, particularly in the lead up to Christmas. On the occasions that he bowled he showed good pace and his fielding was athletically outstanding. You have a great future in cricket Jay.



Clint 'Simmo' Simpson—Simmo can do it all but seemed oddly out of sorts this season. Before Christmas he seemed to be bowling from a crouch. In the New Year Simmo had fixed the problem and while he bowled well and sharply, he was without luck. Simmo also was the regular opening batsman and while his statistics do not reflect it, he often batted with grit and determination. For the team to really win the premiership it deserves, it needs Simmo to fire with

both bat and ball.

In the Warringah match he said that he felt out of form. He then demonstrated how to hit yourself back into form, totally shredding the quite respectable Warringah attack.



Nathan 'Tails' Taylor—Tails has more batting talent in his little finger than most other cricketers have in their whole bodies. He works in gambling and too often brought a gambling attitude to some of his shot selections. Tails has at least one century in him in 2012-2013 and most likely two or three if he will just respect his gifts and respect the massive batting talent we all know he possesses.

Tails' fielding is breathtaking in any close-in fielding position, especially bat-pad or silly midon. Even a hammered ball is in danger of being caught with Tails just a meter or so away. He also bowls useful leggies but unless your last name is Wood, you need to constantly practice this devilishly difficult, black art.

Now for the players who filled in for only a few matches.

Mitch Wakeford always looks the part when he comes into first grade. Mitch is another gifted all-rounder and now that his uni studies are over perhaps we will see him put in the extra training which can make him a future first grade star.

Sanketh Gitte only played three matches but is clearly a first grade batsman of the future. Sanketh, next season show first grade how you scored 400+ runs in twos. We need your batting badly.

Mark Ryan is a very capable wicketkeeper who is unlucky to be around while a great keeper like Bulla is the first grade stump custodian. Mark's chance at a permanent spot in first grade will surely come even it may be as a specialist batsman. Keepers are usually fine fielders in any other position.

Simratbir Bawa played two matches at the beginning of the season and showing a well-trained batting technique. Unfortunately being out of the game for a couple of season meant he could not convert his technique into consistent runs. Maybe 2012-2013 is the year for you Simi.

This team has balance, talent, leadership and experience. The time is NOW to claim its rightful place as next season's Premiers.

Don Rose on behalf of Jason Coleman

| | FIRST (| GRADE | A | VE | RAG | ES | 20 | 011 - 12 | 2 | | |
|----|----------------|-------|------------|-----------|-----------|------------|-------------|--------------------|-----------|-------|------|
| | | | <u>BAT</u> | TIN | <u>G</u> | | | | | | |
| | NAME | RUNS | INNS | <u>NO</u> | <u>50</u> | <u>100</u> | HS | <u>CTCH</u> | <u>ST</u> | AVE | MTCH |
| J. | O'NIEN | 300 | 16 | 1 | 2 | 0 | 65 | 6 | | 20.00 | 14 |
| B. | DONALDSON | 282 | 15 | 3 | 0 | 0 | 48 x | 12 | | 23.50 | 16 |
| N. | TAYLOR | 268 | 16 | 1 | 1 | 0 | 71 | 11 | | 17.87 | 15 |
| I. | COWAN | 257 | 15 | 2 | 1 | 0 | 88 x | 7 | | 19.77 | 14 |
| R. | BARBON | 216 | 11 | 4 | 1 | 0 | 51 x | 6 | | 30.86 | 14 |
| C. | SIMPSON | 152 | 10 | 2 | 1 | 0 | 62 | 5 | | 19.00 | 11 |
| М. | KIRWAN | 137 | 13 | 3 | 0 | 0 | 35 x | 0 | | 13.70 | 14 |
| J. | COLEMAN | 136 | 12 | 3 | 0 | 0 | 41 x | 1 | | 15.11 | 15 |
| К. | BULATHSINGHALA | 110 | 9 | 2 | 0 | 0 | 43 | 14 | 2 | 15.71 | 11 |
| D. | JOHNSON | 83 | 10 | 4 | 0 | 0 | 21 x | 7 | | 13.83 | 14 |
| C. | GARDINER | 64 | 6 | 3 | 0 | 0 | 25 | 4 | | 21.33 | 15 |
| М. | RYAN | 50 | 4 | 0 | 0 | 0 | 20 | 9 | | 12.50 | 4 |
| N. | SOUTH | 27 | 2 | 0 | 0 | 0 | 15 | 0 | | 13.50 | 1 |
| М. | FREEBURN | 18 | 2 | 0 | 0 | 0 | 18 | 3 | | 9.00 | 3 |
| s. | BAWA | 16 | 2 | 0 | 0 | 0 | 16 | 0 | | 8.00 | 2 |
| М. | WAKEFORD | 10 | 2 | 0 | 0 | 0 | 8 | 1 | | 5.00 | 2 |
| s. | GITTE | 9 | 2 | 1 | 0 | 0 | 7 x | 0 | | 9.00 | 3 |
| Р. | ANANIN | 4 | 1 | 0 | 0 | 0 | 4 | 0 | | 4.00 | 1 |
| М. | DEWJI | 0 | 2 | 1 | 0 | 0 | 0 x | 3 | | 0.00 | 6 |
| C. | WHEATLEY | 0 | 0 | 0 | 0 | 0 | 0 | 0 | 1 | - | 1 |

| FIRST | GRADE | AVE | RAG | ES | 20 |)11 - 12 | 1 | |
|--------------|-------|----------|------|----------|------|----------|-------|------|
| | | BOW | LING | <u>_</u> | | | | |
| NAME | WICK | <u>0</u> | M | RUN | BEST | 5FOR | AVE | MTCH |
| C. GARDINER | 43 | 200.1 | 37 | 599 | 7/42 | 3 | 13.93 | 15 |
| J. COLEMAN | 37 | 187.3 | 29 | 536 | 5/17 | 2 | 14.49 | 15 |
| D. JOHNSON | 30 | 153.5 | 24 | 434 | 4/19 | | 14.47 | 14 |
| I. COWAN | 12 | 97 | 30 | 236 | 3/22 | | 19.67 | 14 |
| M. KIRWAN | 11 | 70.4 | 13 | 194 | 3/22 | | 17.64 | 14 |
| M. DEWJI | 7 | 22.4 | 2 | 72 | 6/37 | 1 | 10.29 | 6 |
| C. SIMPSON | 7 | 62 | 11 | 216 | 2/1 | | 30.86 | 11 |
| R. BARBON | 6 | 28.2 | 5 | 99 | 2/6 | | 16.50 | 14 |
| N. TAYLOR | 2 | 10 | 2 | 38 | 1/6 | | 19.00 | 15 |
| B. DONALDSON | 1 | 7 | 3 | 16 | 1/16 | | 16.00 | 16 |
| M. WAKEFORD | 1 | 8 | 0 | 24 | 1/8 | | 24.00 | 2 |
| J. O'NIEN | 1 | 19 | 1 | 89 | 1/21 | | 89.00 | 14 |

1ST GRADE OUTSTANDING PERFORMANCES 2011 - 12

BATTING

| I. COWAN | 88* | V'S | STRATHFIELD | C. SIMPSON | 62 | V'S | WARRINGAH |
|------------|--------|-----|--------------------|------------|--------|-----|--------------------|
| N. TAYLOR | 71 | V'S | SOUTH SYDNEY | J. O'NIEN | 61* | V'S | NTH WEST SYDNEY |
| J. O'NIEN | 65 | V'S | GEORGES RIVER | D. JOHNSON | 51* | V'S | LINDFIELD |
| | | | BOWL | ING | | | |
| J. COLEMAN | 6 / 19 | V'S | NTH WEST SYDNEY | D. JOHNSON | 4 / 22 | V'S | LINDFIELD |
| J. COLEMAN | 6 / 44 | V'S | SOUTHERN DISTRICTS | D. JOHNSON | 4 / 23 | V'S | SOUTH SYDNEY |
| M. KIRWAN | 5/8 | V'S | PENNANT HILLS | C. SIMPSON | 4 / 28 | V'S | STRATHFIELD |
| D. JOHNSON | 5/12 | V'S | PENNANT HILLS | D. JOHNSON | 4 / 41 | V'S | MACQUARIE UNI |
| M. KIRWAN | 5/19 | V'S | EPPING | D. JOHNSON | 4 / 44 | V'S | SOUTHERN DISTRICTS |
| C. SIMPSON | 5/31 | V'S | GEORGES RIVER | D. JOHNSON | 4 / 58 | V'S | STRATHFIELD |
| J. COLEMAN | 4 / 15 | V'S | GEORGES RIVER | T. WOOD | 4 / 71 | V'S | MACQUARIE UNI |
| C. SIMPSON | 4 / 17 | V'S | ROSEVILLE | | | | |
| | | | | | | | |

IST GRADE 50+ PARTNERSHIPS 2011 - 12

| 109 | C. SIMPSON & J. O'NIEN | 1ST | v's | WARRINGAH |
|-----|--------------------------------|-------------|-----|--------------------|
| 99* | I. COWAN & N.TAYLOR | 3RD | v's | STRATHFIELD |
| 89 | J. O'NIEN & I COWAN | 2ND | v's | GEORGES RIVER |
| 79 | K. BULATHSINGHALA & N. TAYLOR | 4TH | v's | SOUTH SYDNEY |
| 75 | J. O'NIEN & I. COWAN | 2ND | v's | STRATHFIELD |
| 72* | J. O'NIEN & B. DONALDSON | 7TH | v's | NTH WEST SYDNEY |
| 61 | R. BARBON & J. COLEMAN | 7TH | v's | LINDFIELD |
| 59 | J. O'NIEN & K. BULANTHSINGHALA | 4TH | v's | NTH WEST SYDNEY |
| 56 | K. BULATHSINGHALA & N. TAYLOR | 2ND | v's | SOUTHERN DISTRICTS |
| 52 | J. COLEMAN & K. BULATHSINGHALA | 9TH | v's | STRATHFIELD |
| 50 | I. COWEN & R. BARBON | 7 TH | v's | MACQUARIE UNI |
| | | | | |

| 1ST GRADE STATISTICS FROM 1951-52 | | | | | |
|--|--------------------|-------------|------------------------------|--|------------------------|
| <u>CENTURIES IN 1ST GRADE: (75)</u> | | | | | |
| C. WATSON | 7 | T. BRISCOE | 1 | S. ABERCROMBIE | 1 |
| G. PARRY | 6 | L. HOWARD | 1 | M. TROY | 1 |
| B. DONALDSON | 6 | M. COTTER | 1 | G. SMALL | 1 |
| M. COLLISON | 6 | K. FARLEY | 1 | T. OWENS | 1 |
| D. PERKINS | 5 | B. RAE | 1 | R. LOPEZ | 1 |
| R. HALL | 4 | D. CORBETT | 1 | G. DIMERY | 1 |
| T. SUCHY | 3 | R. CASSELL | 1 | R. YOUNAN | 1 |
| G. KASSIS | 3 | M. PARRY | 1 | D. ALDERTON | 1 |
| N. TAYLOR | 3 | P. WOOD | 1 | D. WOOD | 1 |
| T. ROSS | 2 | W. BALFOUR | 1 | P. GREENTREE | 1 |
| N. MATTHEWS | 2 | M. BOWEN | 1 | D. JOHNSON | 1 |
| B. COLLISON | 2 | L. MARKS | 1 | A. MURPHY | 1 |
| K. LEE | 1 | D. STANFORD | 1 | | |
| MOST RUNS IN A SEASON : | | | | C. WATSON | 2002 - 03 |
| MOST WICKETS IN A SEASON : | | | | T. WOOD | 1990 - 91 |
| BEST BATTING AVERAGE: | | | | B. DONALDSON | 2006 - 07 |
| BEST BOWLING AVERAGE: | | | | M. BLACK | 1955 - 56 |
| MOST CATCHES IN A SEASON: | | | | M. COLLISON (Wkt-Kpr) D. HARVEY (Fielder) | 2002 - 03 1983 - 84 |
| MOST DISMISSALS IN A SEASON: | | | | M. COLLISON (Wkt-Kpr) (34 ct, 4 st) | 2002 - 03 |
| HIGHEST INDIVIDUAL SCORE : | | | | B. DONALDSON | 2006 - 07 |
| MOST WICKETS IN AN INNINGS : | | | | G. PARRY | 1956 - 57 |
| TEAM SCORES | | | | | |
| | | | | | 2002 62 |
| | | | GEORGES RIVER OUTH SYDNEY | | 2002 - 03 2005 - 06 |
| | , 1 -1 75 u | | | | <i>2003</i> - 00 |
| LOWEST : FOR : 35 v's WENTWORTHVILLE | | | | | 1983 - 84 |
| AGAINST : 20 v's BURWOOD | | | | Final) | 1961 - 62 |
| BEST PARTNERSHIP FOR EACH WICKET | | | | | |
| <u>WKT SCORE</u> PARTNERSHIP | | | | <u>OPPONENT</u> | <u>SEASON</u> |
| 1 ST 170** M. TROY / M. WO |)OD / F | B.TARLINTON | v's | BEXLEY | 1994 - 95 |
| 1 ST 153 G. PARRY & D. PERKINS | | | | ROSEVILLE | 1953 - 54 |
| 2ND181G. KASSIS& C.WHITE3RD229G. PARRY& B. RAE | | | | STRATHFIELD LANE COVE | 1989 - 90 1959 - 60 |
| 4TH 198 B. DONALDSON & C. WATSON | | | | NTH WEST SYDNEY | 1959 - 60 2006 - 07 |
| 5TH 199 M.COLLISON/B. DAVISON/P. SULLIVAN | | | | EPPING | 2004 - 05 |
| 6TH 179 G. PARRY & W. BALFOUR 7TH 160 B DONALDSON & C WATSON | | | | RYDE | 1957 - 58 |
| 7TH 160 B. DONALDSON & C. WATSON 8TH 245 B. DONALDSON & D. WOOD | | | | PENNANT HILLS GEORGES RIVER | 2003 - 04 2006 - 07 |
| 9TH 98 R. HALL | | L. HOWARD | | CANTERBURY | 2000 - 07 1964 - 65 |
| 10TH 125 M. WARD | | M. KOSZEK | | STRATHFIELD | 1996 - 97 |
| ** M. Wood retired hurt and 1st wicket fell at 170 | | | | | |

| 1ST GRADE | MATCH | STAT | FISTIC | S SIN | ICE 19 | 067 - 68 | |
|--|--|---|--|---|--------------|---------------|--------|
| WIN/LOSS RATIO | AGAINST | ALL (| OPPONE | INTS | 1 | | |
| OPPONENT | GAMES PLAYED | FIRST WIN | INNS LOSS | OUTR WIN | IGHT LOSS | DRAW | TIE |
| BAULKHAM HILLS }} | 13 | 5 | 4 | 0 | | 4 | 0 |
| HILLS SHIRE ** | 4 | 2 | 1 | 0 | 0 | 1 | 0 |
| BEXLEY }} | 31 | 20 | 7 | 0 | 0 | 4 | 0 |
| CANTERBURY-BEXLEY * | ** 5 | 1 | 2 | 1 | 1 | 0 | 0 |
| BLACKTOWN ** | 7 | 4 | 1 | 0 | 2 | 0 | 0 |
| BURWOOD | 51 | 12 | 26 | 1 | 5 | 5 | 2 |
| CANTERBURY ** | 27 | 11 | 9 | 1 | 2 | 3 | 1 |
| EPPING | 49 | 18 | 20 | 0 | 0 | 11 | 0 |
| LANE COVE | 48 | 17 | 19 | 2 | 3 | 7 | 0 |
| LINDFIELD | 50 20 | 19 | 20 | 4 | 2 | 5 | 0 |
| MACQUARIE UNI | 39 | 14 | 17 | 1 | 0 | 7 | 0 |
| PENNANT HILLS | 49 | 17 | 20 | 4 | 2 | 6 | 0 |
| ROSEVILLE | 47 | 23 | 11 | 6 | 2 | 5 | 0 |
| SOUTH SYDNEY | 23 | 5 | 11 | 2 | 2 | 3 | 0 |
| SOUTHERN DISTRICTS | 11 | 9 | 1 | 1 | 0 | 0 | 0 |
| STRATHFIELD | 32 | 11 | 13 | 0 | 4 | 4 | 0 |
| WARRINGAH | 35 | 11 | 17 | 1 | 0 7 | 6 | 0 |
| WENTWORTHVILLE ** | 35 | 7 | 15 | 2 | 5 | 6 | 0 |
| HOLROYD HILLS ** | 12 | 4 | 0 | 0 | 5 | 3 | 0 |
| GEORGES RIVER NTH WEST SYDNEY | 9 7 | 6 2 | 0 1 | 2 1 | 0 1 | 1 1 | 0 1 |
| NIH WEST STDNET | 1 | 2 | 1 | I | 1 | I | I |
| UNI NSW ** | 8 | 1 | 5 | 0 | 2 | 0 | 0 |
| RYDE ** | 12 | 6 | 2 | 1 | - 1 | 2 | ů 0 |
| SUTHERLAND ** | 4 | 2 | 1 | 0 | 0 | 1 | 0 |
| TOTALS | 608 | 227 | 223 | 30 | 39 | 85 | 4 |
| SUMMARY : | TOTAL PI | LAYED | 608 | | | | |
| <u>.</u> | TOTAL W | | 257 | (| 42.3% |) | |
| | TOTAL L | | 262 | (| 43.1% | · · | |
| | DRAWN / ' | | 89 | (| 14.6% |) | |
| QUARTER FINALS | PLAYED | 9 | WON | 4 | LOST | 3 | |
| | | - | | | | G DRAW | 0 |
| <u>SEMI FINALS</u> | PLAYED | 17 | WON | 3 | LOST | 13 IG DRAW | |
| <u>FINALS</u> | PLAYED | 3 | WON WINNING | | | 2 NG DRAW | 0 |
| N.B. A winning / losing table in the eve | | | | | the competit | tion | |
| ** Teams with this sy } Wentworthville cha } Baulkham Hills cha } Bexley changed the * Holroyd changed the | mbol are no l nged their nar nged their nar eir name to C | onger in t ne to Holi ne to Hill anterbury-I | he competi royd in 199 s Shire in 1 Bexley in 1 | tion. 93 - 94. 1996 - 97. 1997 - 98. | | | |

| | 2ND GRAD | E TEAM SCORES | AND RESULTS 2011 | - 12 |
|------------------|-------------------|-------------------------------|---|------------------|
| ROUND | <u>OPPONENT</u> | <u>SCORES</u> | | <u>RESULT</u> |
| 1 | SOUTH SYDNEY | AUBURN SOUTH SYDNEY | 10/258 10/54 & 7/120 | Won 1st Innings |
| 2 | NTH WEST SYDNEY | AUBURN NTH WEST SYDNEY | 10/179 10/62 & 4/108 | Won 1st Innings |
| 3 | GEORGES RIVER | AUBURN GEORGES RIVER | 9/156 10/200 & 10/138 | Lost 1st Innings |
| 4 | LINDFIELD | AUBURN LINDFIELD | 10/133 & 7/205 dec 9/135 dec & 8/157 | Lost 1st Innings |
| 5 | STRATHFIELD | AUBURN STRATHFIELD | 10/55 4/56 | Lost 1st Innings |
| 6 | WARRINGAH | AUBURN WARRINGAH | 4/194 6/193 | Won 1st Innings |
| 7 | SOUTHERN DISTRICT | SOUTHERN DISTRICTS | 10/128 7/132 | Lost 1st Innings |
| 8 | SOUTHERN DISTRICT | SAUBURN SOUTHERN DISTRICTS | 4/135 8/133 | Won 1st Innings |
| 9 | EPPING | AUBURN EPPING | 6/232 10/230 | Won 1st Innings |
| 10 | PENNANT HILLS | AUBURN PENNANT HILLS | : | WASHED OUT |
| 11 | BURWOOD | AUBURN BURWOOD | - | WASHED OUT |
| 12 | MACQUARIE UNI | AUBURN MACQUARIE UNI | 8/205 10/202 | Won 1st Innings |
| 13 | ROSEVILLE | AUBURN ROSEVILLE | 1/21 10/168 | DRAWN |
| 13 | LANE COVE | AUBURN LANE COVE | 2/148 10/147 | Won 1st Innings |
| QUARTER FINAL | LANE COVE | AUBURN LANE COVE | 3/56 10/52 | Won 1st Innings |
| SEMI FINAL | WARRINGAH | AUBURN WARRINGAH | 10/178 10/231 | Lost 1st Innings |

2nd Grade Captain's Report



The season 2011/12 was another solid season finishing fifth overall and making it through to the semi-finals where unfortunately we just missed out. It was a great effort by all the guys throughout the season especially those that made the step up from 3^{rd} grade, Sohaib Alam, Leo Christou, Jason Novosel & Mohammad Dewji all made a great contributions to the side and hope to all see back again in the side next season.

It was good to see some of the younger guys in the side make the step up when 1st grade needed players, Sanketh Gitte, Peter Ananin, Mitch Wakeford, Mark Freeburn, Mark Ryan and Mohammad Dewji all got there opportunities and hopefully next season you guys can make the step up with some consistent results again.

Our season wasn't the best with personal performances except a few, Sanketh Gitte had a fantastic season with the bat scoring 426 runs and an average of 47.3 which included scores of 97 not out, 95, 63, 53 & 51. Unfortunately he missed the ton but certainly showed signs of plenty too come. Amir Marzouk was our star bowler taking 33 wickets at an average of 9.2 and two great bowling performances of 7/12 and 5/9. Another notable performance was from Gavin Cowan averaging 70.5 with the bat.

The Qualifying final was a fantastic team performance from start to finish. We turned up at a flooded Alan Davidson Oval on the Saturday morning with the only aim to get a game. As a team we work all day to get the ground dry enough to play and everyone put in 110% and as a captain and player it makes me proud to be apart of this club. I am especially proud of the Sunday when we turned up with blowers and anything to get the field dry while the other club watched on in the clubhouse, eventually getting the umpires to allow play to start by 1pm. We rolled them for 57 with a strong bowling performance from both Amir and Max taking 5/9 and 4/16 respectively, we then passed the total 2 down and within 14 over's.

Lastly I would like to thank all the guys who assisted me through the season and made the captaincy of the side so much easier. A special mention must go to Mike Wood & Ray Gentles for the support they gave throughout the season especially towards the end. And a big thanks to Peter Abboud, Ned Novosel & Michael Potter for all there help around the place and for making it a great club to be apart of.

Shawn Freeburn Captain

2nd Grade Player Profiles

Sanketh Gitte—Gitts had a great season in 2's this year with some great scores with the bat and definitely deserved his opportunity in playing 1's when needed. As I said earlier he was very unlucky not to score the ton but played extremely well to make 97 and 95. Gitts is a pleasure to have in the side with his positive attitude towards the game.

Simrat Bawa—This was Simrat's first season with the club and started in 1's. Quiet guy but very enthusiastic when batting or fielding. He started hitting form late in the season but missed the last few games (congratulations on your marriage). Looking forward to next season to see some big scores.

Max La Brooy—Maxy is a tremendous asset to the 2^{nd} grade side with his vast experience in the game. He plays his cricket like he's still 21 with the movement he has around the field and ability to attack teams with both bat and ball. Maxy cleaned up again with the ball taking 23 wickets @ an average of 13.2 and had some impressive figures of 5/42, 4/15 & 4/16. Hope Maxy goes around again next season as a 22 year old.

Mark Freeburn—Parcel had an unlucky season with the bat with some unusual run outs and finally hit form in the last few games. Parcel will certainly benefit from this full season in 2's and improve on the next. Mark is an outstanding fielder and always puts in huge efforts in the field and always saves any bowling side 20+ runs an innings. Always a massive help in the side with his input and positive attitude.

Peter Ananin—PA another player with an unlucky season with the bat some things just didn't go his way but with his talent he'll bounce back. Hopefully next season his back stays strong and can bowl more over's as he's always capable of destroying any teams. PA is another outstanding fielder with some top catches and saves made. Hopefully next season brings more runs and wickets and able to push again for that 1st grade spot.

Mark Ryan—Ryano came out of the blocks with all guns blazing scoring a well batted innings of 65, and then scored a solid 31 to win the game against Epping. Mark's efforts behind the stumps earn't him the call up to 1st grade on several occasions. Enjoyable player to have in the side with his advice and competitive attitude. Looking forward to stronger performances again next season.

Jason Novosel—JNo started the season off strongly with two solid batting performances against Linfield with an 81 & 47. JNo is always a delight to have in the side with his experience and knowledge of the game. Look forward to seeing him perform again next season and push to stamp his spot in the 2^{nd} grade side permanently.

Shan Rana—Highly talented and experienced guy to have in the side although he missed the start of the season and played through injury showed with the bat why his such a handy lower order batsman. On several occasions he got us out of trouble and hopefully next season when fully fit comes back even stronger. Always a big help in the side with his constant positive encouragement to the players and helpful feedback makes him a great guy to play along side.

Mitch Wakeford —Mitchy is a great competitor with a lot of talent and with him getting stronger each year means more opportunities to push for that 1st grade spot again next season. He took 17 wickets @ 19.50 and could have had plenty more if things went his way. Another extremely talented fielder who always makes a huge effort in the field and always prevents batting sides from scoring too many runs. Hope to see Mitchy pull out a big season next year.

Amir Marzouk—Feleti Mateo's identical twin made his 1st season with the club a positive one with some outstanding bowling figures. Taking 7/12 against Nth West Syd was a devastating performance and his 5/9 in the QF against Lane Cove really helped win the game. Amir is a team man with a big positive impact on everyone he plays with so hopefully we can do it all again next year.

Mohamed Dewji—Moe is one of those guys everyone wants to play with his 110% attitude towards to game which lifts everyone around him. Got a good opportunity to play in 1's when needed so only played a handful of games at the start and end of the season in 2's. I'm sure if more games played in 2's he would have taken more wickets.

Dimitri Papanis—Moose is an outstanding team and club man with his non-stop comments he is a bundle of energy. Biggest highlight for Moose was his opportunity to bat at number 3 as a night watchman bit unlucky the following week was a washout. I say this on behalf of all the guys in the side you're a great guy to play alongside.

Sohaib Alam—Played 4 games and will certainly play a bigger role in the side next season

Gavin Cowan

Unfortunately only played 3 games and scored 141 @ 70.5 top score of 86.

Leo Christou—Played only 5 games in 2's but showed plenty of potential to make a permanent spot.

Peter Bastow—Consistent Pete always a pleasure bringing up as a fill in and always reliable.

Thanks also to Shane Cook, Tony Ross, Nathan Ross, Michael Alverez, Dilan Ratnarajah and Byron Frankson.

SECOND GRADE AVERAGES

2011 - 12

BATTING

| | NAME | RUNS | INNS | NO | <u>50</u> | <u>100</u> | HS | CTCH | <u>ST</u> | AVE | MTCH |
|----|------------|------|------|----|-----------|------------|-------------|------|-----------|-------|------|
| S. | GITTE | 426 | 12 | 3 | 5 | 0 | 97 x | 3 | | 47.33 | 12 |
| J. | NOVOSEL | 171 | 10 | 1 | 1 | 0 | 81 | 4 | | 19.00 | 10 |
| М. | LABROOY | 148 | 7 | 0 | 1 | 0 | 71 | 3 | | 21.14 | 9 |
| G. | COWAN | 141 | 3 | 1 | 2 | 0 | 86 x | 1 | | 70.50 | 3 |
| S. | RANA | 118 | 5 | 2 | 0 | 0 | 40 | 4 | | 39.33 | 8 |
| М. | RYAN | 107 | 6 | 1 | 1 | 0 | 65 | 11 | 1 | 21.40 | 8 |
| Р. | ANANIN | 107 | 6 | 0 | 0 | 0 | 35 | 7 | | 17.83 | 9 |
| М. | FREEBURN | 99 | 8 | 1 | 0 | 0 | 34 | 4 | | 14.14 | 9 |
| Р. | BASTOW | 75 | 4 | 0 | 1 | 0 | 66 | 0 | | 18.75 | 3 |
| S. | СООК | 69 | 1 | 0 | 1 | 0 | 69 | 1 | | 69.00 | 1 |
| М. | DEWJI | 66 | 6 | 0 | 0 | 0 | 25 | 3 | | 11.00 | 7 |
| S. | FREEBURN | 66 | 9 | 0 | 0 | 0 | 34 | 9 | | 7.33 | 13 |
| S. | BAWA | 64 | 4 | 1 | 0 | 0 | 29 x | 2 | | 21.33 | 4 |
| М. | WAKEFORD | 64 | 8 | 0 | 0 | 0 | 16 | 3 | | 8.00 | 10 |
| L. | CHRISTOU | 57 | 6 | 0 | 0 | 0 | 23 | 3 | | 9.50 | 5 |
| D. | RATNARAJAH | 56 | 5 | 1 | 0 | 0 | 30 | 2 | | 14.00 | 4 |
| А. | MARZOUK | 49 | 8 | 2 | 0 | 0 | 20 x | 3 | | 8.17 | 12 |
| C. | WHEATLEY | 47 | 1 | 1 | 0 | 0 | 47 x | 1 | 2 | - | 1 |
| J. | JEWISS | 44 | 1 | 0 | 0 | 0 | 44 | 1 | | 44.00 | 1 |
| J. | O'NIEN | 28 | 1 | 0 | 0 | 0 | 28 | 0 | | 28.00 | 1 |
| N. | ROSS | 21 | 2 | 1 | 0 | 0 | 19 x | 0 | | 21.00 | 2 |
| D. | PAPANIS | 13 | 7 | 5 | 0 | 0 | 5 | 3 | | 6.50 | 12 |
| S. | KUMAR | 7 | 2 | 1 | 0 | 0 | 4 x | 2 | | 7.00 | 1 |
| Т. | ROSS | 7 | 1 | 1 | 0 | 0 | 7 x | 0 | | - | 1 |
| S. | ALAM | 2 | 1 | 1 | 0 | 0 | 2 x | 0 | | - | 4 |
| М. | ALVAREZ | 0 | 3 | 0 | 0 | 0 | 0 | 2 | | 0.00 | 2 |
| B. | FRANKSON | 0 | 1 | 0 | 0 | 0 | 0 | 0 | | 0.00 | 1 |
| А. | BAKER | 0 | 0 | 0 | 0 | 0 | 0 | 0 | | - | 1 |

| | | | | | | | | | ו |
|----|----------|-------|-------------|------------|----------|------|--------|-------|------|
| | SECOND | GRADE | AV | ERA | GES | | 2011 - | 12 | |
| | | | <u>BOWI</u> | LING | <u>I</u> | | | | |
| | NAME | WICK | <u>0</u> | M | RUN | BEST | 5FOR | AVE | MTCH |
| А. | MARZOUK | 33 | 130 | 33 | 302 | 7/12 | 2 | 9.15 | 12 |
| М. | LABROOY | 23 | 132.5 | 46 | 304 | 5/42 | 1 | 13.22 | 9 |
| D. | PAPANIS | 23 | 135.3 | 23 | 436 | 4/41 | | 18.96 | 12 |
| М. | WAKEFORD | 17 | 100.1 | 19 | 323 | 4/43 | | 19.00 | 10 |
| L. | CHRISTOU | 12 | 54 | 10 | 185 | 3/20 | | 15.42 | 5 |
| S. | ALAM | 10 | 43.3 | 12 | 120 | 4/32 | | 12.00 | 4 |
| М. | DEWJI | 7 | 59 | 15 | 151 | 2/8 | | 21.57 | 7 |
| J. | JEWISS | 6 | 19 | 7 | 46 | 6/27 | 1 | 7.67 | 1 |
| Р. | ANANIN | 6 | 60.4 | 7 | 215 | 3/44 | | 35.83 | 9 |
| S. | GITTE | 2 | 11.1 | 1 | 61 | 1/13 | | 30.50 | 12 |
| S. | RANA | 2 | 12.5 | 0 | 80 | 2/29 | | 40.00 | 8 |
| J. | O'NIEN | 1 | 7 | 2 | 12 | 1/12 | | 12.00 | 1 |
| A. | BAKER | 1 | 5 | 0 | 18 | 1/18 | | 18.00 | 1 |
| S. | СООК | 1 | 10 | 1 | 35 | 1/35 | | 35.00 | 1 |
| Р. | BASTOW | 1 | 10.3 | 1 | 42 | 1/10 | | 42.00 | 3 |
| G. | COWAN | 1 | 7 | 0 | 46 | 1/21 | | 46.00 | 3 |
| М. | FREEBURN | 0 | 2 | 0 | 20 | 0/7 | | - | 9 |
| М. | RYAN | 0 | 1 | 0 | 4 | 0/4 | | - | 8 |
| S. | FREEBURN | 0 | 1 | 0 | 2 | 0/2 | | - | 13 |

2ND GRADE OUTSTANDING PERFORMANCES 2011-12

<u>BATTING</u>

| S. GITTE | 97 * | V'S | MACQUARIE UNI | P. BASTOW | 66 | V'S | GEORGES RIVER |
|------------|-------------|-----|---------------|-----------|----|-----|---------------|
| S. GITTE | 95 | V'S | EPPING | M. RYAN | 65 | V'S | SOUTH SYDNEY |
| G. COWAN | 86* | V'S | WARRINGAH | S. GITTE | 63 | V'S | WARRINGAH |
| J. NOVOSEL | 81 | V'S | LINDFIELD | S. GITTE | 53 | V'S | LINDFIELD |
| M. LABROOY | 71 | V'S | SOUTH SYDNEY | S. GITTE | 51 | V'S | LINDFIELD |
| S. COOK | 69 | V'S | LANE COVE | G. COWAN | 50 | V'S | EPPING |

BOWLING

| M. LABROOY | 7 / 16 | V'S | BURWOOD | D. PAPANIS | 5 / 55 | V'S | LANE COVE |
|--------------|--------|-----|---------------|-------------|--------|-----|--------------------|
| M. LABROOY | 5 / 15 | V'S | GEORGES RIVER | M. SZADY | 4/5 | V'S | SOUTHERN DISTRICTS |
| S. RANA | 5 / 24 | V'S | LANE COVE | M. CROUCHER | 4 / 17 | V'S | SOUTH SYDNEY |
| M. LABROOY | 5 / 29 | V'S | SOUTH SYDNEY | R. BARBON | 4 / 38 | V'S | ROSEVILLE |
| T. WOOD (Th) | 5 / 37 | V'S | STRATHFIELD | D. PAPANIS | 4 / 71 | V'S | NTH WEST SYDNEY |
| | | | | | | | |

2ND GRADE 50+ PARTNERSHIPS 2011 - 12

| 124 | S. GITTE & J. NOVOSEL | 4TH | v's LINDFIELD |
|-----|----------------------------|-----|------------------------|
| 112 | S. COOK & S. GITTE | 1ST | v's LANE COVE |
| 110 | G. COWAN & P. ANANIN | 3RD | v's WARRINGAH |
| 98 | S. GITTE & G. COWAN | 2ND | v's EPPING |
| 74 | D. RATNARAJAH & M. LABROOY | 3RD | v's NTH WEST SYDNEY |
| 73 | M. LABROOY & J. JEWISS | 8TH | v's SOUTH SYDNEY |
| 60 | S. GITTE & M. FREEBURN | 3RD | v's WARRINGAH |
| 58 | S. GITTE & J. NOVOSEL | 5TH | v's LINDFIELD |
| 57 | J. O'NIEN & M.RYAN | 2ND | v's SOUTH SYDNEY |
| 53 | C. WHEATLEY & M. FREEBURN | 4TH | v's SOUTHERN DISTRICTS |
| 52 | S. GITTE & S. RANA | 7TH | v's MACQUARIE UNI |
| | | | |

2ND GRADE STATISTICS FROM 1954 - 55

CENTURIES IN 2ND GRADE: (39)

| | D. NOYES | 2 | N. DAY | | 1 | S. ABERCROMBIE | 1 |
|-------|--|-----------------------------------|---------------------------------------|------------------------------|---|--|--|
| | G. KENNY | 2 | T.MATTHYSZ | | 1 | N. RUGLESS | 1 |
| | G. KASSIS | 2 | N. LEWIS | | 1 | A. MIHALJ | 1 |
| | T. SUCHY | 1 | R. HADLEY | | 1 | M. TRELOAR | 1 |
| | P. PERCEY | 1 | K.GRIFFITHS | | 1 | M. LABROOY | 1 |
| | T. ROSS | 1 | J. LIDDLE | | 1 | S. RANA | 1 |
| | G. BRAZIER | 1 | P. MOONEY | | 1 | J. NOVOSEL | 1 |
| | P. GANE | 1 | P. PERKINS | | 1 | S. FREEBURN | 1 |
| | D. SCLAVOS | 1 | D. HARVEY | | 1 | G. STARKEY | 1 |
| | P. WOOD | 1 | D. HUDSON | | 1 | K. BULATHSINGHALA | 1 |
| | L. FRY | 1 | M. COTTER | | 2 | N. SOUTH | 1 |
| | B. COUPAR | 1 | N. HOPPER | | 1 | | |
| | WICKETS IN A | SEAS | SON : | 67 | | A. RUDGELEY | 1965 - 6 |
| 11001 | WICKETS IN A | SEAS | <u>SON :</u> | 67 | | A. RUDGELEY | 1965 - 6 |
| | | | | | | | |
| | <u>WICKETS IN A</u> BATTING AVER | | | 67 67 | | A. RUDGELEY P. ANANIN | |
| BEST | | AGE : | | | | | 2010 - 1 |
| BEST | BATTING AVER | RAGE : RAGE | <u>.</u> | 67 | | P. ANANIN | 2010 - 1 1985 - 8 |
| BEST | BATTING AVER BOWLING AVE | RAGE : RAGE | <u>.</u> | 67 6.45 | | P. ANANIN S. GUTHRIE | 2010 - 1 1985 - 8 2002 - 0 |
| BEST | BATTING AVER BOWLING AVE | RAGE : RAGE | <u>:</u> SON : | 67 6.45 28 | | P. ANANIN S. GUTHRIE A. MIHALJ (Wkt-Kpr) | 2010 - 1 1985 - 8 2002 - (1968 - 6 |
| BEST | BATTING AVER BOWLING AVE CATCHES IN A | AGE : RAGE SEAS | <u>:</u> SON : EASON : | 67 6.45 28 16 | | P. ANANIN S. GUTHRIE A. MIHALJ (Wkt-Kpr) D. TRIBOLET(Fielder) A. MIHALJ (Wkt-Kpr) | 2010 - 1 1985 - 8 2002 - 0 1968 - 0 2002 - 0 |
| BEST | BATTING AVER BOWLING AVE CATCHES IN A DISMISSALS IN | AGE : RAGE A SEAS N A SH | <u>:</u> SON : EASON : PRE : | 67 6.45 28 16 28 | | P. ANANIN S. GUTHRIE A. MIHALJ (Wkt-Kpr) D. TRIBOLET(Fielder) A. MIHALJ (Wkt-Kpr) (28 ct, 0 st) | 1965 - 6 2010 - 1 1985 - 8 2002 - 0 1968 - 6 2002 - 0 2010 - 1 1960 - 6 |

TEAM SCORES

| <u>HIGHEST :</u> | FOR : AGAINST : | | v's v's | LANE COVE BEXLEY | 1964 - 65 1994 - 95 |
|------------------|--------------------|----|------------|---------------------|------------------------|
| LOWEST : | FOR : | 18 | v's | BURWOOD (Semi) | 1982 - 83 |
| | AGAINST : | 24 | v's | ROSEVILLE | 1965 - 66 |

BEST PARTNERSHIP FOR EACH WICKET

<u>WKT</u> <u>SCORE</u> <u>PARTNERSHIP</u>

<u>OPPONENT</u>

SEASON

| 1ST 178 2ND 160 3RD 124 4TH 158 5TH 177 6TH 153 7TH 132 8TH 148 9TH 108 | N. SOUTH S. POLITI S.Abercrombie * J. NOVOSEL P. PERCEY M. LABROOY M. COTTER N. DAY | & & & & & & & & & & & & & & & & & & & | D. NOYES D. RICE T. SUCHY A. PICO S. FREEBURN R. HOLMES C. CLUNAS D. BETTIOL K. GOUGH | v's v's v's v's v's v's v's v's v's | EPPING PENNANT HILLS BAULKHAM HILLS WARRINGAH SOUTHERN DISTRICTS BEXLEY GEORGES RIVER ROSEVILLE SUTHERLAND | 1968 - 69 2010 - 11 1987 - 88 1991 - 92 2007 - 08 1966 - 67 2005 - 06 2000 - 01 1964 - 65 |
|---|--|---|---|---|--|---|
| | | ••• | | | | |

2ND GRADE MATCH STATISTICS SINCE 1967 - 68

WIN / LOSS RATIO AGAINST ALL OPPONENTS

| OPPONENT | GAMES | FIRST | INNS | OUTE | RIGHT | DRAW | TIE |
|--|-----------|-------|----------|----------|-----------|---------------|-----|
| | PLAYED | WIN | LOSS | WIN | LOSS | | |
| | | | | | | | |
| BAULKHAM HILLS }} | 12 | 1 | 5 | 0 | 0 | 6 | 0 |
| HILLS SHIRE ** | 4 | 1 | 2 | 0 | 0 | 1 | 0 |
| BEXLEY }} | 30 | 14 | 8 | 2 | 0 | 6 | 0 |
| CANTERBURY-BEXLEY ** | | 3 | 0 | 0 | 1 | 1 | 0 |
| BLACKTOWN ** | 8 | 3 | 5 | 0 | 0 | 0 | 0 |
| BURWOOD | 51 | 10 | 28 | 1 | 4 | 8 | 0 |
| CANTERBURY ** | 33 | 13 | 9 | 2 | 1 | 7 | 1 |
| EPPING | 48 | 20 | 17 | 0 | 2 | 9 | 0 |
| LANE COVE | 48 | 23 | 12 | 4 | 3 | 6 | 0 |
| LINDFIELD | 49 | 27 | 13 | 2 | 3 | 4 | 0 |
| MACQUARIE UNI | 41 | 17 | 9 | 3 | 2 | 10 | 0 |
| PENNANT HILLS | 45 | 18 | 20 | 3 | 0 | 3 | 1 |
| ROSEVILLE | 49 | 24 | 16 | 1 | 2 | 6 | 0 |
| SOUTH SYDNEY | 19 | 8 | 6 | 1 | 1 | 3 | 0 |
| SOUTHERN DISTRICTS | 11 | 3 | 2 | 5 | 0 | 1 | 0 |
| STRATHFIELD | 30 | 12 | 10 | 3 | 1 | 4 | 0 |
| WARRINGAH | 42 | 14 | 22 | 2 | 2 | 2 | 0 |
| WENTWORTHVILLE ** | 28 | 7 | 13 | 0 | 0 | 8 | 0 |
| HOLROYD HILLS ** | 12 | 3 | 6 | 0 | 0 | 3 | 0 |
| GEORGES RIVER | 10 | 3 | 5 | 1 | 0 | 1 | 0 |
| NTH WEST SYDNEY | 7 | 4 | 2 | 1 | 0 | 0 | 0 |
| | | | | | | | |
| UNI NSW ** | 10 | 2 | 6 | 0 | 1 | 1 | 0 |
| RYDE ** | 9 | 6 | 0 | 1 | 0 | 2 | 0 |
| SUTHERLAND ** | 3 | 1 | 1 | 1 | 0 | 0 | 0 |
| TOTALS | 604 | 237 | 217 | 33 | 23 | 92 | 2 |
| SUMMARY : | TOTAL P | AVED | 604 | | | | |
| | TOTAL W | | 270 | (| 44.7% |) | |
| | TOTAL LO | | 240 | (| 39.7% | / | |
| | DRAWN / | | <u> </u> | (| | , | |
| OUADTED FINALS | PLAYED | 8 | WON | ^ | | 3 | |
| QUARTER FINALS | FLAIED | o | | | | 5 ING DRAW | 1 |
| <u>SEMI FINALS</u> | PLAYED | 15 | WON | 5 | LOST | 9 | |
| | | 10 | | | | ING DRAW | 0 |
| <u>FINALS</u> | PLAYED | 6 | WON | 1 | LOST | 1 | |
| | | | WINNING | G DRAW | 1 LOS | ING DRAW | 3 |
| N.B. A winning / losing table in the ever | | | | | the compe | tition | |
| ** Teams with this syn | | | • | | | | |
| <pre>}} Wentworthville char</pre> | | | | | | | |
| <pre>}} Baulkham Hills char</pre> | | | | | | | |
| <pre>}} Bexley changed the</pre> | | | | | | | |

Holroyd changed their name to Holroyd Hills in 2000 - 01.) *

| | 3RD GRAI | DE TEAM SCORES | S AND R | ESI | JLTS 20 | 110 - 12 |
|------------------|--------------------|--------------------------------|---------------------|-----|---------|--------------------|
| ROUND | <u>OPPONENT</u> | <u>SCORES</u> | | | | RESULT |
| 1 | SOUTH SYDNEY | AUBURN SOUTH SYDNEY | 5/236 dec 10/42 | & | 10/65 | Won Outright |
| 2 | NTH WEST SYDNEY | AUBURN NTH WEST SYDNEY | 10/107 10/198 | & | 2/79 | Loss First Innings |
| 3 | GEORGES RIVER | AUBURN GEORGES RIVER | 10/254 10/231 | | | Won First Innings |
| 4 | LINDFIELD | AUBURN LINDFIELD | 9/267 dec 10/143 | & | 10/82 | Won Outright |
| 5 | STRATHFIELD | AUBURN STRATHFIELD | 6/180 10/176 | | | Won First Innings |
| 6 | WARRINGAH | AUBURN WARRINGAH | 6/178 10/177 | | | Won First Innings |
| 7 | SOUTHERN DISTRICTS | AUBURN SOUTHERN DISTRICTS | 4/103 10/102 | | | Won First Innings |
| 8 | SOUTHERN DISTRICTS | AUBURN SOUTHERN DISTRICTS | 7/143 10/81 | | | Won First Innings |
| 9 | EPPING | AUBURN EPPING | 10/199 10/121 | & | 9/188 | Won First Innings |
| 10 | PENNANT HILLS | AUBURN PENNANT HILLS | 10/135 10/60 | & | 3/55 | Won First Innings |
| 11 | BURWOOD | AUBURN BURWOOD | 10/106 10/100 | | | Won First Innings |
| 12 | MACQUARIE UNI | AUBURN MACQUARIE UNI | 4/165 10/159 | | | Won First Innings |
| 13 | ROSEVILLE | AUBURN ROSEVILLE | 10/120 10/40 | & | 8/104 | Won First Innings |
| 14 | LANE COVE | AUBURN LANE COVE | - | | | DRAWN |
| QUARTER FINAL | STRATHFIELD | AUBURN STRATHFIELD | - | | | DRAWN |
| SEMI FINAL | NTH WEST SYDNEY | AUBURN NTH WEST SYDNEY | 10/178 10/205 | | | Loss First Innings |

3rd Grade Captain's Report



Round 1 vs South Sydney

Auburn 5(dec)/236 (Gauci 59, N Ross 46, D Ratnarajah 39) defeated South Sydney 42 (Gauci 3/11, Naboulsi 2/1, Whittle 2/9) & 65 (Whittle 5/16, Bastow 3/9) Won outright.

Pete Bastow took the captaincy & led the team to a very comfortable victory to open the season with Gauci performing well with both bat & ball & Grant picking up 5 in the 2^{nd} innings.

Round 2 vs North West Sydney

North West Sydney 198 (Bastow 3/40, Gauci 3/51, Burton 2/23) defeated Auburn 107 (Wheatley 33) & 2/79 (N Ross 59no).Lost on 1st innings.

Day 1 was washed out allowing the captain to return from holidays but poor 1st innings batting saw us fall well short of their 198.

Round 3 vs Georges River

Auburn 254 (Cook 115, N Ross 91) defeated Georges River 231 (Burton 4/25, Cook 4/64).Won on 1st innings.

Back home against Georges River & we got off to a flyer with Cook & Nathan breaking the opening partnership record for 3rd Grade with 159. The rest of the order didn't back up the great start however. Things were looking shaky until Burton & Cook combined to removed the last 4 Georges River wickets for 7 runs & see us home by 23 runs.

Round 4 vs Lindfield

Auburn 9(dec)/267 (G Cowan 101no, Mujadeddi 53, Baker 47) defeated **Lindfield 143** (S Alam 5/27, Gauci 3/7) & **82** (Burton 5/26, Brazzell 3/29) **Won outright.**

Convincing victory set up with the bowling of Sohaib in the 1^{st} innings, the batting of Gavin, Bakes (opening) & Suliaman, & the skipper's 5 wickets in the 2^{nd} innings.

Round 5 vs Strathfield

Auburn 6/180 (Mujadeddi 29, Kumar 22, Burton 22no) defeated Strathfield 176 (Ali 3/32, Christou 2/27, Cook 2/29).Won on 1st innings.

A one day game away & we restricted them to 176. A few shaky moments with the bat, but we managed to get over the line for the win.

Round 6 vs Warringah

Auburn 6/178 (Starkey 58no, Burton 50no) defeated Warringah 177 (Alam 4/39, Cook 2/38, Christou 2/38).Won on 1st innings.

A staggering 47 sundries given up in the field in this one day game, coupled with 6 dropped catches & we were lucky to only be chasing 177. In trouble at 6/82, but Flash & the skipper steered the side home with 2 overs to spare, both scoring unbeaten 50's.

Round 7 vs Southern Districts

Auburn 4/103 (Starkey 34no, Burton 28no) defeated **Southern Districts 102** (Burton 3/27, Gauci 3/37, S Alam 2/13). Won on 1st innings with 1 bonus point.

Another one day game saw 1^{st} playing last but by the way we fielded & caught you'd have thought it was us at the bottom of the table. We let Southern Districts get to 102 with the skipper & Gauci grabbing 3 each. Shaky start at 3/14 but managed to get over the line 4 down & pick up a bonus point.

Round 8 vs Southern Districts

Auburn 7/143 (Cook 36, Munro 29no, T Ross 26) defeated Southern Districts 81 (Christou 3/10, Burton 3/20, S Alam 2/7) Won on 1st innings.

Away for a T20 with the DJ blaring out music all day. Cook got us off to good start with Tony & Aaron contributing well. The bowlers were well on top from the outset to ensure a comfortable victory.

Round 9 vs Epping

Auburn 199 (Kumar 57, L Christou 39no, Bastow 27) defeated Epping 121 (L Christou 6/30, Gauci 2/32) & 9/188 (Gauci 4/51, L Christou 3/51). Won on 1st innings.

First game after Xmas saw us at home against Epping. Massive effort from Leo in 1^{st} innings set us up nicely, before Sumit's half century saw us safely bank 6 points. Epping were more resilient in the 2^{nd} innings staving off our push for an outright.

Round 10 vs Pennant Hills

Auburn 135 (Wheatley 24, Gregory 23) defeated Pennant Hills 60 (L Christou 7/23, Gauci 2/2) & 3/55 (Baker 2/18). Won on 1st innings.

Leo destroyed them with the ball in the 1st innings but our batting let us down, meaning only a lead of 75. We had them 3/55 overnight with day 2 being washed out.

Round 11 vs Burwood

Auburn 106 (N Ross 37, Cook 24) defeated Burwood 100 (Cook 3/21, L Christou 2/19). Won on 1st innings.

With the captain out injured, Cooky led the team in this top of the table clash. Runs from Rossy & Captain Cook saw us get to 106 but an inspired bowling effort all round saw Burwood fall 6 runs short.

Round 12 vs Macquarie University

Auburn 4/165 (Cook 114no) defeated Macquarie University 159 (L Christou 4/24, Cook 3/33, Gauci 2/32) Won on 1st innings with 1 bonus point.

With the skipper out still, Cooky led the side again & led it brilliantly from the front to a comfortable bonus point victory.

Round 13 vs Roseville

Auburn 120 (Cook 39) defeated **Roseville 40** (S Alam 5/16, Gauci 2/2, Cook 2/4) & **8/104** (Cook 3/32, L Christou 2/30). **Won on 1st innings.**

Sohaib began with an inspired spell to blow Roseville off the park for 40, with Flash taking 3 of the best slips catches ever seen. Our reply should have been better but when day 2 was washed out, 6 points was still ours.

Round 14 vs Lane Cove

Auburn drew Lane Cove Washed out without a ball being bowled.

Qualifying Final vs Strathfield Auburn defeated Strathfield. Winning draw.

Again, no play was possible, so as the top ranked team, we progressed to the semi finals.

Semi Final vs North West Sydney

North West Sydney 205 (Burton 3/34, Baker 3/38, Gauci 2/39, Cook 2/49) defeated Auburn 178 (Wheatley 32, J Novosel 31, Cook 27, Starkey 25) Lost on 1st innings.

Disappointing end to the season yet again with another semi final at what now must be considered our bogey ground. We fought hard on day after winning the toss to restrict NWS to 205 off 94 overs. Marathon spells from the skipper (25 overs) & Bakes (18.4) gave us an achievable target. At stumps on day 1 we were well placed at 0/32. Cruising at 3/128, we lost our last 7 wickets for 50 to bow out at the semi final stage once again.

After leading the competition for most of the season, it was disappointing not to bring the trophy home. Our 4th Minor Premiership in 7 seasons but unfortunately we still only have 1 Premiership in that time. In a very rain affected season, it became hard for both batsmen & bowlers to get into any rhythm which showed in the 104 over days of finals cricket.

3rd Grade's Player of the Year this season is Shane Cook, just ahead of Dan Gauci & Leo Christou. Cooky scored 392 runs @ 49 including 2 centuries & also took 23 wickets @ 15.4, as well as 6 catches & leading the side when I was injured for a couple of games.

All in all a very good season from the always consistent 3rd Grade with many individual highlights contributing to a successful team.

Dan Burton Captain

3rd Grade Player Profiles

Daniel Gauci (**14 matches**) – Busted his guts week in, week out with the ball finishing with 31 wickets @ 13.8. Also led the side in catches with 11. Scored 59 in round 1, but then decided to focus on the duck award, returning an impressive 5 ducks.

Andrew Baker (10 matches) – With all the rain this season & the pace men cleaning sides up easily at times, Bakes' opportunities with the ball were limited but showed in the semi he is still a quality leggie with 3/38 off almost 19 overs. Finished with 10 wickets @ 19 & unusually only 4 catches but will no doubt be telling the story for years of how he opened the batting and threw away a 50, being dismissed for 47.

Leo Christou (9 matches) – Started the year in 2^{nd} Grade but was a welcome addition to 3's when he returned. Always gives it 110% & returned some big bags of wickets including 6/30 vs Epping & 7/23 vs Pennant Hills. Took 32 wickets @ 8.9 & scored 94 runs @ 23.5. Unfortunately was hampered by an injury in the semi final. An endless source of amusement for the boys & a quality bloke. Hope to see him back.

Shane Cook (9 matches) – Big season from Cooky. Stepped in to captain the side when needed due to injury issues. 392 runs @ 49 including 115 vs Georges River & 114no vs Macquarie Uni. Also took 23 wickets @ 15.4 & was always the most enthusiastic in pumping the side up. Good pair of hands except for that one time at Roseville.

Gordon Starkey (9 matches) – Decent season again for Flash without being outstanding. 143 runs @ 20.3 but his 58 vs Warringah was a match winner. Took 3 of the greatest catches ever seen at Roseville.

Cameron Wheatley (8 matches) – Wheats suffered an on/off season due to work commitments but was always giving his all with the bat & gloves. 147 runs @ 18.4 to go with his 14 catches & 2 stumpings are not a true reflection of the effort shown this season. Here's hoping the retirement talk isn't true!

Manuel Naboulsi (7 matches) – Mani unfortunately only got very limited opportunities in his time in 3^{rd} grade but has the ability to perform at this level & develop into the higher grades.

Tony Ross (7 matches) – Tony performed well when needed in 3's but you expect that from someone of his class & experience.

Dilan Ratnarajah (7 matches) – Played 3rd Grade in round 1 before being promoted but rejoined the side in round 6. Always looked likely to score but just never took off. 80 runs @ 13.3 with a high score of 39.

Sohaib Alam (7 matches) – Didn't start his season until round 4 but stepped straight up with 5/27 vs Lindfield. Spell of the season vs Roseville with 5/16 where he was virtually unplayable. Took 20 wickets @ 7.9 & rightfully ended the season in 2^{nd} Grade. I have no doubt he will fit into 1^{st} Grade comfortably next season.

Peter Bastow (5 matches) – Took the captaincy in round 1 while I was away in the US. Pete suffered as a result of the bowling strength in 3rd grade & wasn't able to get the opportunities a player of his calibre requires. Scored 71 runs @ 35.5 & took 8 wickets @ 10.1 in 3's. Always gave 110% when he played.

Aaron Munro (5 matches) – Aaron filled in in a number of roles for 3^{rd} Grade which did not always suit him but he did so without complaint. Showed what he is capable of with the bat in the T20 round & is a handy medium pace bowler. Also kept wickets when required. Unselfishly gave up his weekend for the semi final to be 12^{th} man.

Brendon Gregory (5 matches) – Brendon came aboard after Xmas & showed a tonne of promise. Can hit a long ball & is brilliant in the field. Hope to see him back for a full season next time around.

Nathan Ross (5 matches) – Rossy struggled to find time for cricket initially due to work commitments & then due to suspension at season's end. Scored 242 runs in 3rd grade @ 48.4 showing, had he been available more, would have made a big difference to the side.

Thanks also to the following;

Suliaman Mujaddedi (6 matches), Noel South, Grant Whittle & Imran Ali (4 matches), Michael Alvarez & Sumit Kumar (3 matches), Byron Frankson & Gavin Cowan (2 matches) & Jason Novosel, Chris Novosel, Matt Szady, Wayne Moore, Ash Crasto, Steve Christou & Carl Brazzell (1 match).

THIRD GRADE AVERAGES

2011 - 12

BATTING

| | NAME | RUNS | INNS | NO | <u>50</u> | <u>100</u> | <u>HS</u> | СТСН | <u>ST</u> | AVE | MTCH |
|----|------------|------|------|----|-----------|------------|--------------|------|-----------|--------|------|
| S. | СООК | 392 | 9 | 1 | 0 | 2 | 115 | 6 | | 49.00 | 9 |
| N. | ROSS | 242 | 6 | 1 | 2 | 0 | 91 | 3 | | 48.40 | 5 |
| D. | BURTON | 186 | 12 | 3 | 1 | 0 | 50 x | 7 | | 20.67 | 12 |
| C. | WHEATLEY | 147 | 9 | 1 | 0 | 0 | 33 | 12 | 2 | 18.38 | 8 |
| G. | STARKEY | 143 | 9 | 2 | 1 | 0 | 58 x | 5 | | 20.43 | 9 |
| T. | ROSS | 124 | 6 | 0 | 0 | 0 | 27 | 2 | | 20.67 | 7 |
| G. | COWAN | 117 | 2 | 1 | 0 | 1 | 101 x | 0 | | 117.00 | 2 |
| S. | MUJADDEDI | 106 | 7 | 0 | 1 | 0 | 53 | 4 | | 15.14 | 6 |
| L. | CHRISTOU | 94 | 7 | 3 | 0 | 0 | 39 x | 3 | | 23.50 | 9 |
| D. | GAUCI | 94 | 10 | 0 | 1 | 0 | 59 | 11 | | 9.40 | 14 |
| S. | KUMAR | 79 | 3 | 0 | 1 | 0 | 57 | 0 | | 26.33 | 3 |
| D. | RATNARAJAH | 80 | 6 | 0 | 0 | 0 | 39 | 2 | | 13.33 | 7 |
| A. | BAKER | 79 | 7 | 3 | 0 | 0 | 47 | 4 | | 19.75 | 10 |
| Р. | BASTOW | 71 | 4 | 2 | 0 | 0 | 27 | 1 | | 35.50 | 5 |
| B. | GREGORY | 56 | 5 | 1 | 0 | 0 | 23 | 5 | | 14.00 | 5 |
| A. | MONRO | 47 | 5 | 1 | 0 | 0 | 29 x | 5 | | 11.75 | 5 |
| М. | NABOULSI | 37 | 6 | 1 | 0 | 0 | 19 x | 2 | | 7.40 | 7 |
| N. | SOUTH | 36 | 4 | 0 | 0 | 0 | 19 | 1 | | 9.00 | 4 |
| J. | NOVOSEL | 31 | 1 | 0 | 0 | 0 | 31 | 0 | | 31.00 | 1 |
| М. | ALVAREZ | 21 | 3 | 0 | 0 | 0 | 16 | 1 | | 7.00 | 3 |
| G. | WHITTLE | 16 | 3 | 0 | 0 | 0 | 9 | 3 | | 5.33 | 4 |
| А. | CRASTO | 11 | 1 | 0 | 0 | 0 | 11 | 1 | | 11.00 | 1 |
| B. | FRANKSON | 10 | 2 | 0 | 0 | 0 | 7 | 0 | | 5.00 | 2 |
| I. | ALI | 9 | 2 | 0 | 0 | 0 | 7 | 1 | | 4.50 | 4 |
| C. | BRAZZELL | 6 | 1 | 0 | 0 | 0 | 6 | 0 | | 6.00 | 1 |
| S. | ALAM | 3 | 3 | 2 | 0 | 0 | 2 x | 0 | | 3.00 | 7 |
| C. | NOVOSEL | 0 | 1 | 0 | 0 | 0 | 0 | 0 | | 0.00 | 1 |
| S. | CHRISTOU | 0 | 1 | 0 | 0 | 0 | 0 | 1 | | 0.00 | 1 |
| М. | SZADY | 0 | 1 | 1 | 0 | 0 | 0 x | 0 | | - | 1 |
| W. | MOORE | 0 | 0 | 0 | 0 | 0 | 0 | 0 | | - | 1 |

| THIRD | CDADI | | VFD | ACES | | 2011 | 10 |] | |
|---------------|---------|----------|-----|------------|-------------|-------------|------------|------|--|
| THIRD | GRADI | | | | | 2011 - | 12 | | |
| | BOWLING | | | | | | | | |
| NAME | WICK | <u>0</u> | M | <u>RUN</u> | BEST | <u>5FOR</u> | <u>AVE</u> | MTCH | |
| L. CHRISTOU | 32 | 110.4 | 25 | 284 | 7/23 | 2 | 8.88 | 9 | |
| D. GAUCI | 31 | 146.2 | 25 | 429 | 4/51 | | 13.84 | 14 | |
| D. BURTON | 23 | 120.2 | 38 | 241 | 5/26 | 1 | 10.48 | 12 | |
| S. COOK | 23 | 106.1 | 15 | 354 | 4/64 | | 15.39 | 9 | |
| S. ALAM | 20 | 65.1 | 25 | 158 | 5/16 | 2 | 7.90 | 7 | |
| A. BAKER | 10 | 57.4 | 7 | 190 | 3/38 | | 19.00 | 10 | |
| G. WHITTLE | 9 | 45 | 5 | 124 | 5/16 | 1 | 13.78 | 4 | |
| P. BASTOW | 8 | 29 | 4 | 81 | 3/9 | | 10.13 | 5 | |
| I. ALI | 5 | 23.1 | 2 | 69 | 3/32 | | 13.80 | 4 | |
| C. BRAZZELL | 3 | 6 | 1 | 29 | 3/29 | | 9.67 | 1 | |
| M. NABOULSI | 2 | 17 | 5 | 24 | 2/1 | | 12.00 | 7 | |
| A. MONRO | 2 | 9 | 0 | 24 | 1/9 | | 12.00 | 5 | |
| B. GREGORY | 2 | 13 | 1 | 54 | 1/13 | | 27.00 | 5 | |
| W. MOORE | 1 | 8 | 2 | 13 | 1/13 | | 13.00 | 1 | |
| M. SZADY | 0 | 16 | 3 | 63 | 0/63 | | - | 1 | |
| G. COWAN | 0 | 5 | 0 | 39 | 0/39 | | - | 2 | |
| S. KUMAR | 0 | 2 | 0 | 11 | 0/11 | | - | 3 | |
| M. ALVAREZ | 0 | 1 | 0 | 1 | 0/1 | | - | 3 | |
| D. RATNARAJAH | 0 | 1 | 0 | 3 | 0/3 | | - | 7 | |
| T. ROSS | 0 | 1 | 0 | 1 | 0/1 | | - | 7 | |

3RD GRADE OUTSTANDING PERFORMANCES 2011-12

BATTING

| S. COOK | 115 | V'S | GEORGES RIVER | D. GAUCI | 59 | V'S | SOUTH SYDNEY |
|-------------------|--------|-----|--------------------|-------------------|--------|-----|--------------------|
| S. COOK | 114* | V'S | MACQUARIE UNI | G. STARKEY | 58* | V'S | WARRINGAH |
| G. COWAN | 101* | V'S | LINDFIELD | S. KUMAR | 57 | V'S | EPPING |
| N. ROSS | 91 | V'S | GEORGES RIVER | S. MUJADDEDI | 53 | V'S | LINDFIELD |
| N. ROSS | 59* | V'S | NTH WEST SYDNEY | D. BURTON | 50* | V'S | WARRINGAH |
| | | | | | | | |
| | | | BOWL | ING | | | |
| S. ALAM | 7 / 48 | V'S | SOUTHERN DISTRICTS | L. CHRISTOU | 4 / 21 | V'S | GEORGES RIVER |
| S. COOK | 6 / 31 | V'S | BURWOOD | D. BURTON | 4 / 24 | V'S | LANE COVE |
| L. CHRISTOU | 6 / 44 | V'S | PENNANT HILLS | S. ALAM | 4 / 27 | V'S | SOUTHERN DISTRICTS |
| M. WAKEFORD | 6 / 46 | V'S | WARRINGAH | S. COOK | 4 / 28 | V'S | LANE COVE |
| S. COOK | 5 / 12 | V'S | LANE COVE | D. KARAMEHMEDOVIC | 4 / 31 | V'S | LINDFIELD |
| M. DEWJI | 5/14 | V'S | SOUTH SYDNEY | S. COOK | 4 / 32 | V'S | BURWOOD |
| D. KARAMEHMEDOVIC | 5 / 29 | V'S | PENNANT HILLS | D. BURTON | 4/32 | V'S | MACQUARIE UNI |
| S. COOK | 4/6 | V'S | BURWOOD | L. CHRISTOU | 4 / 33 | V'S | STRATHFIELD |
| D. BURTON | 4/6 | V'S | ROSEVILLE | D. KARAMEHMEDOVIC | 4 / 34 | V'S | SOUTH SYDNEY |
| L. CHRISTOU | 4 / 8 | V'S | ROSEVILLE | L. CHRISTOU | 4 / 46 | V'S | LINDFIELD |
| D. PAPANIS | 4/13 | V'S | WARRINGAH | | | | |

3RD GRADE 50+ PARTNERSHIPS 2011 - 12

| *** | 159 | N. ROSS & S. COOK | 1ST | v's GEORGES RIVER |
|-----|-----|-------------------------|-------------|------------------------|
| | 96 | G. STARKEY & D. BURTON | 7 TH | v's WARRINGAH |
| | 89 | S. MUJADDEDI & G. COWAN | 3RD | v's LINDFIELD |
| | 82 | A. BAKER & T. ROSS | 1ST | v's LINDFIELD |
| | 69 | N. ROSS & S. COOK | 1ST | v's BURWOOD |
| | 62 | S. COOK & C. WHEATLEY | 1ST | v's MACQUARIE UNI |
| | 55 | D. RATNARAJAH & T. ROSS | 3RD | v's SOUTH SYDNEY |
| | 55 | G. STARKEY & D. BURTON | 5TH | v's SOUTHERN DISTRICTS |
| | 53 | S. COOK & D. RATNARAJAH | 2ND | v's MACQUARIE UNI |
| *** | 3rd | Grade Record | | |

3RD GRADE STATISTICS FROM 1964-65 CENTURIES IN 3RD GRADE: (42) W. MARSHALL **3** G. CLARKE **B. FRANKSON** 1 1 G. RYAN 3 T. ROSS 1 N. DEERY 1 **D. BURTON** 3 N. YOUNIS M. TRELOAR 1 1 S. COOK ** 2 S. SATHIAH S. LIYANAGE 1 1 R. LOPEZ 2 C. CLUNAS 1 **R. HAKIM** 1 T. AFFLECK G. PENNYCOOK 2 A. LAWSON 1 1 2 G. GUTHRIE S. GITTE P. ANANIN 1 1 2 C. ZAMMITT M. WAKEFORD 1 N. SOUTH 1 P. PERKINS G. COWAN ** 1 S. FREEBURN 1 1 **R. GENTLES** 1 S. LAING 1 C. RYAN 1 C. WILKINSON 1 MOST RUNS IN A SEASON: 769 **R. LOPEZ** 1998 - 99 MOST WICKETS IN A SEASON: 80 K. WILLIAMS 1966 - 67 **BEST BATTING AVERAGE:** 78.7 C. DENHAM 2005 - 06 **BEST BOWLING AVERAGE : R. JOHNSON** 1976 - 77 6.4 28 MOST CATCHES IN A SEASON : C. WHEATLEY (Wkt-Kpr) 2010 - 11 1966 - 67 22 **D. TRIBOLET (Fielder)** 33 C. WHEATLEY (Wkt-Kpr) 2010 - 11 MOST DISMISSALS IN A SEASON: (28 ct, 5 st) 170* R. LOPEZ 1998 - 99 **HIGHEST INDIVIDUAL SCORE :** MOST WICKETS IN AN INNINGS : 10/43 K. WILLIAMS 1966 - 67 TEAM SCORES 7/410 dec BURWOOD 2008 - 09 HIGHEST : FOR : v's AGAINST : 356 **EPPING** 1980 - 81 v's AGAINST : 8/356 v's BURWOOD 2002 - 03 LOWEST : FOR: 23 v's HOLROYD HILLS 2002 - 03 AGAINST : 19 v's MOSMAN 1965 - 66

BEST PARTNERSHIP FOR EACH WICKET

| | <u>WKT</u> | <u>SCORE</u> | PARTNERSHIP | | | | <u>OPPONENT</u> | <u>SEASON</u> |
|----|------------|--------------|------------------|------|------------------|-----|-----------------|---------------|
| ** | 1ST | 159 | N. ROSS | & | S. COOK | v's | GEORGES RIVER | 2011 - 12 ** |
| | 2ND | 145 | W. MARSHALL | & | C. ZAMMITT | v's | STRATHFIELD | 1985 - 86 |
| | 3RD | 143 | S. GITTE | & | R. HAKIM | v's | ROSEVILLE | 2009 - 10 |
| | 4TH | 164 | T. BYRNES | & | G. KENNY | v's | BURWOOD | 1986 - 87 |
| | 5TH | 136 | C. NOVOSEL | & | S. LIYANAGE | v's | HOLROYD HILLS | 2005 - 06 |
| | 6TH | 149 | A. LAWSON | & | G. KENNY | v's | BLACKTOWN | 1995 - 96 |
| | 7TH | 123* | D. BURTON | & | P. ANANIN | v's | MACQUARIE | 2008 - 09 |
| | 8TH | 158* | M. WAKEFORD | & | P. BASTOW | v's | BURWOOD | 2008 - 09 |
| | 9TH | 279 | M. WAKEFORD | & | D. BURTON | v's | NTH WEST SYDNEY | 2007 - 08 |
| | 10TH | 82 | P. BASTOW | & | D. PAPANIS | v's | EPPING | 2009 - 10 |
| | | | ** 3rd Grade Re | cord | | | | |

| 3RD GRADE | MATCH | STAT | FISTIC | S SI | NCE | 1967 - (| 68 |
|--|-----------|----------|----------------|---------|-----------------|---------------|--------|
| WIN / LOSS RATIO | O AGAINS | ST ALI | OPPO | NENT | S | | |
| OPPONENT | GAMES | FIRST | INNS | OUT | RIGHT | DRAW | TIE |
| | PLAYED | WIN | LOSS | WIN | LOSS | | |
| BAULKHAM HILLS }} | 12 | 6 | 1 | 0 | 1 | 4 | 0 |
| HILLS SHIRE ** | 4 | 1 | 1 | 1 | 0 | 1 | 0 |
| BEXLEY }} | 12 | 5 | 2 | 3 | 1 | 1 | 0 |
| CANTERBURY-BEXLEY ** | | 2 | 0 | 1 | 0 | 2 | 0 |
| BLACKTOWN ** | 7 | 3 | 3 | 1 | 0 | 0 | 0 |
| BURWOOD | 58 24 | 22 | 16 | 3 | 4 | 11 | 2 |
| CANTERBURY ** EPPING | 34 68 | 14 22 | 11 22 | 3 5 | 1 3 | 5 15 | 0 |
| LANE COVE | 08 51 | 22 22 | 22 7 | 5 10 | 3 2 | 15 10 | 1 0 |
| LINDFIELD | 31 46 | 22 20 | , 14 | 10 7 | 0 | 10 4 | 1 |
| MACQUARIE UNI | 40 | 20 20 | 14 | 2 | 3 | 5 | 0 |
| PENNANT HILLS | 43 | 20 | 14 | 3 | 0 | 5 | ı 1 |
| ROSEVILLE | 31 | 16 | 7 | 4 | 0 | 3 | 1 |
| SOUTH SYDNEY | 19 | 6 | 6 | 1 | 1 | 5 | 0 |
| SOUTHERN DISTRICTS | 13 | 7 | 1 | 5 | 0 | 0 | 0 |
| STRATHFIELD | 30 | 13 | 10 | 2 | 1 | 4 | 0 |
| WARRINGAH | 38 | 21 | 9 | 3 | 0 | 5 | 0 |
| WENTWORTHVILLE ** | 32 | 13 | 11 | 3 | 2 | 3 | 0 |
| HOLROYD HILLS ** | 13 | 6 | 4 | 1 | 1 | 1 | 0 |
| GEORGES RIVER | 12 | 5 | 3 | 3 | 0 | 1 | 0 |
| NTH WEST SYDNEY | 8 | 4 | 2 | 1 | 1 | 0 | 0 |
| UNI NSW ** | 16 | 6 | 3 | 2 | 2 | 3 | 0 |
| CUMBERLAND ** | 4 | 0 | 1 | 0 | 2 | 1 | 0 |
| ST. GEORGE ** | 4 | 0 | 1 | 0 | 1 | 2 | 0 |
| OTHERS ** | 9 | 2 | 3 | 1 | 1 | 2 | 0 |
| TOTALS | 610 | 256 | 163 | 65 | 27 | 93 | 6 |
| <u>SUMMARY :</u> | TOTAL PL | AYED | 610 | | | | |
| | TOTAL WO | | 321 | (| 52.6% |) | |
| | TOTAL LO | | 190 | (| 31.1% | , | |
| | DRAWN / T | 'IED | 99 | (| 16.2% |) | |
| QUARTER FINALS | PLAYED | 11 | WON WINNING | | LOST V 2 LOS | 3 SING DRA | W 1 |
| STAT DINAT S | | 10 | | | | | |
| <u>SEMI FINALS</u> | PLAYED | 19 | WON WINNING | | LOST V 0 LO | o SING DRA | AW 1 |
| <u>FINALS</u> | PLAYED | 12 | WON | 4 | LOST | 5 | |
| | | | WINNING | G DRAV | V 1 LO | SING DRA | AW 2 |
| N.B. A winning / losing draw is determined by a team's position on the competition table in the event of a semi or final being drawn or tied. ** Teams with this symbol are no longer in the competition. }} Wentworthville changed their name to Holroyd in 1993 - 94. }} Baulkham Hills changed their name to Hills Shire in 1996 - 97. | | | | | | | |
| <pre>}} Bexley changed their r * Holroyd changed their</pre> | | | | 3. | | | |

| | 4TH GRAD | DE TEAM SCORES | AND RESULTS | 2011 - 12 |
|-------|--------------------|------------------------------|---|-----------------------|
| ROUND | <u>OPPONENT</u> | <u>SCORES</u> | | <u>RESULT</u> |
| 1 | SOUTH SYDNEY | AUBURN SOUTH SYDNEY | 10/206 & 1/74 10/97 & 10/7 | 5 |
| 2 | NTH WEST SYDNEY | AUBURN NTH WEST SYDNEY | 10/109 & 10/ ⁻ 4/181 dec & 5/42 | |
| 3 | GEORGES RIVER | AUBURN GEORGES RIVER | 10/239 9/248 | Loss First Innings |
| 4 | LINDFIELD | AUBURN LINDFIELD | 10/155 8/160 | Loss First Innings |
| 5 | STRATHFIELD | AUBURN STRATHFIELD | 10/143 8/145 | Loss First Innings |
| 6 | WARRINGAH | AUBURN WARRINGAH | 10/208 5/214 | Loss First Innings |
| 7 | SOUTHERN DISTRICTS | AUBURN SOUTHERN DISTRICTS | 7/81 10/78 | Won First Innings |
| 8 | SOUTHERN DISTRICTS | AUBURN SOUTHERN DISTRICTS | 10/90 9/91 | Loss First Innings |
| 9 | EPPING | AUBURN EPPING | 10/141 & 9/16 10/202 | 55 Loss First Innings |
| 10 | PENNANT HILLS | AUBURN PENNANT HILLS | - | DRAWN |
| 11 | BURWOOD | AUBURN BURWOOD | - 4/71 | DRAWN |
| 12 | MACQUARIE UNI | AUBURN MACQUARIE UNI | 10/173 4/174 | Loss First Innings |
| 13 | ROSEVILLE | AUBURN ROSEVILLE | 1/54 10/176 | DRAWN |
| 14 | LANE COVE | AUBURN LANE COVE | 10/250 5/252 | Loss First Innings |

4th Grade Captain's Report



This season for fourth grade was a season of what ifs and what could have been. Also my first season as a full time captain and Friday afternoon phone calls ... even the odd midnight text message for unavailabilities!

We achieved 2 wins 3 draws (2 wash outs where we were in a winning position and a complete wash out against Pennant Hills who didn't win a game) and 10 losses of which 5 we lost by less than 10 runs or 2 wickets which tells me were always competitive and maybe a touch unlucky.

Congratulations to 1st 2nd and 3rd grade for reaching the semis.

36 players played this in year in 4th grade of which only two players played more than 10 games. Thanks must be given to JA and his 5th grade team.

There were some great highlights which come out this year which made captaining all the more enjoyable. They are as follows:

Round 1: Outright win great start to the year with good performances from debutants Carl Brazell 8/40 for the match, Karamvir Singh 8/41, Jason Bell scoring 51 in quick time (2^{nd} Innings) to set up the outright win unfortunately this where we peaked!

Round 3: vs. Georges River at Bland Oval, we batted first to be 4/5 Club legend Tony Ross with Carl Brazell combine with a 177 run partnership Tony (123) Carl first half century for the club (72) give us a score to defend, only to miss out by 1 wicket, with a few dubious home ground umpiring decisions!

Round 4: vs. Lindfield Grant Sanders 52, Musab Alam 1st game for 4th grade debuted with 3/34

Round 6: vs. Warringah opened the batting with Karamvir Singh who produced a swashbuckling 93.

Round 9: vs. Epping Karamvir continued the good form with the bat scoring 62 Carl Brazell 4/50

Round 13: Tony Ross thrown the ball and ends up with 4/54 on a slow turning Dave Tribolet Oval

Round 14: Tony Ross achieves greatest run scorer for the Auburn surpassing Ted Suchy scoring 55, Aaron Munro finishes the season on a high note scoring 76 with the bat and taking 3/52 with the ball.

A big thank you to Mike Wood and Ray Gentles. Their help and insight into what was an interesting year was invaluable and very much appreciated. To the committee I thank you for tireless work done behind the scenes. Peter Abboud thank you for your help laying covers on Friday Nights and finally thank you to Ned, the afternoon teas are by far the best in shires cricket.

4th Grade Player Profiles

Musab Alam: (10 games) 12 wickets @ 20.83 first season with the club, good swing bowler who bowled plenty of un playable balls at time too good for opposition batters, always energetic with the ball and in the field, always wanting to bat higher didn't get many opportunities too.

Carl Brazzell: (9 games) First year for Carl who impressed strongly with both bat and ball, Carl has the potential and ability to go a long way in this game, A strong opening bowler and middle order batsmen with a good technique, Carl needs to believe in himself a bit more and the future looks bright, 17 wickets @ 16.94 and 152 runs @ 20.71 a good start to his career on turf.

Karamvir Singh: (9 games) Unfortunately injury and work commitments stopped the season short for this debutant, opened the batting as of round 3 and took to that extremely well with scores of 93 and 62, Karamvir always opened the bowling with good sustained pace with a good slower ball his figures stand up extremely well for someone who did not complete the season, Karamvir topped the bowling stats this year even though missing the last 3 games 20 wickets @ 13.25 his batting @ 218 @ 24.22 was also impressive a good solid all round performance.

Aaron Munro: (8 matches) Aaron bounced between 3^{rd} and 4^{th} grade this season his performances in 4^{th} grade were always good whether keeping, batting or bowling! Aaron impressed with his attitude and should be looking towards a more permanent role in 3^{rd} grade next year, always good to have in the team Aaron brought a good enthusiasm into the side which the team fed off.

Michael Alvarez: (6 matches) Mick suffered from the lack of consistency in fielding sides each week moving up and down the grades, not having the year he would of liked with the bat, good hands in the slips and underutilised as an quickish off spinner, Mick has decided to have a year away from the Eagles, enjoy mate and look forward to seeing you back soon.

Grant Whittle : (6 matches) Grant didn't enjoy the season with the ball which we all hoped for and injury played a part in that as well, a good team player always looking to bat higher up the order, hard hitting lower order batsmen, always with a positive attitude in the field.

Nigel Sandanam (8 matches) Nigel first season for the club found to be a solid off spin bowler who produced good turn and flight, solid in the field with a good pair of hands, a good guy to have in the side, with good prospects for the future.

Byron Frankson (7 matches) probably a season to chalk up to experience for Byron missed a few games for personal reasons, and didn't have a season he would of liked with the bat, always good to have in the field encouraging the rest of the team.

Manuel Naboulsi: (6 matches) played more games in 3s than 4s but always showed his talent when playing 4^{th} grade, showed he good bowl good left arm spin in one game, a good talent and always good to have in the team.

Damir Karamehmedovic (5 games) Damir come to us from Parramatta, Damir is always good to have in the side was a popular with all the players unfortunately Damir had a year which wasn't his best and finished the year in 5s, Damir has talent but with more self-belief and focus next year hopefully he can turn his form around.

Marc Cotter : (9 matches) Marc proved an invaluable source of wisdom for me personally as first year as full time captain, I am sure the younger players in the side all benefited from Marc insights into the game and are better off for playing with one of the clubs Life Members and stalwarts. Marc had some good innings holding the team together although a big score escaped him this year. A helmet may be worth investing for next year as well!

Tony Ross (5 games) As with Marc Tony insights and vision into the game were always beneficial to myself his guidance and encouragement to the younger and not so younger players in the side is invaluable, scored 123 against Georges River and 55 against Lane Cove

in the last round (eventual premiers) to surpass Ted Suchy as the all-time run scorer for the club!

Not to forget: Pete Bastow- invaluable member of any side always giving 100% 60 runs @ 30 4 wickets @ 24.25

Jason Bell - 52 against South Sydney to set up the only outright of the year.

Thank you to the below players all contributed and filled in when required:

Andrew Baker, Steve Christou, Brendan Gregory, Noel South, Peter Abboud Michael Potter Sumit Kumar, Andy Loveridge Matt Szady, Tony HO, Matthew Perry, Grahame Davidson, Wayne Moore, Azm Aftab Hussan Khan, Rahim Noori, Jasjeet Makkar Avinash Baji and Marc Rouillon,

If I missed anyone I do apologize there were a lot of faces this year!

In summary I enjoyed captaining 4th grade for Auburn, the nucleus of players which played 4th grade does show there is a lot of good talent in and around the club, a few of those close losses could have been close wins and the season could have been quite different, also player unavailability's and last minute pull outs didn't help the balance of the side.

Thank you Grant Sanders Captain

FOURTH GRADE AVERAGES

2011 - 12

BATTING

| | NAME | RUNS | INNS | NO | <u>50</u> | <u>100</u> | HS | СТСН | <u>ST</u> | AVE | МТСН |
|----|----------------|------|------|----|-----------|------------|-------------|------|-----------|-------|------|
| G. | SANDERS | 244 | 13 | 0 | 1 | 0 | 52 | 2 | | 18.77 | 12 |
| К. | SINGH | 218 | 11 | 2 | 2 | 0 | 93 | 1 | | 24.22 | 9 |
| Т. | ROSS | 196 | 4 | 1 | 1 | 1 | 123 | 1 | | 65.33 | 5 |
| C. | BRAZZELL | 152 | 9 | 2 | 1 | 0 | 72 | 2 | | 21.71 | 9 |
| А. | MONRO | 123 | 6 | 0 | 1 | 0 | 76 | 4 | | 20.50 | 8 |
| J. | BELL | 90 | 2 | 0 | 1 | 0 | 59 | 4 | | 45.00 | 1 |
| S. | CHRISTOU | 79 | 3 | 0 | 0 | 0 | 33 | 0 | | 26.33 | 2 |
| М. | ALVAREZ | 77 | 4 | 0 | 0 | 0 | 38 | 2 | | 19.25 | 6 |
| А. | BAKER | 67 | 3 | 0 | 0 | 0 | 35 | 0 | | 22.33 | 2 |
| G. | WHITTLE | 62 | 5 | 1 | 0 | 0 | 25 x | 4 | | 15.50 | 6 |
| В. | FRANKSON | 61 | 6 | 1 | 0 | 0 | 24 | 1 | | 12.20 | 7 |
| М. | COTTER | 61 | 10 | 1 | 0 | 0 | 19 | 4 | | 6.78 | 9 |
| Р. | BASTOW | 60 | 3 | 1 | 0 | 0 | 29 x | 2 | | 30.00 | 5 |
| М. | NABOULSI | 53 | 5 | 1 | 0 | 0 | 15 | 3 | | 13.25 | 6 |
| А. | BAJI | 47 | 3 | 0 | 0 | 0 | 44 | 2 | | 15.67 | 3 |
| М. | POTTER | 45 | 3 | 0 | 0 | 0 | 16 | 0 | | 15.00 | 3 |
| S. | MUJADDEDI | 42 | 2 | 1 | 0 | 0 | 24 | 0 | | 42.00 | 1 |
| М. | ALAM | 39 | 8 | 0 | 0 | 0 | 12 | 6 | | 4.88 | 10 |
| J. | MAKKER | 38 | 3 | 0 | 0 | 0 | 26 | 4 | | 12.67 | 3 |
| N. | SANDANAM | 29 | 9 | 4 | 0 | 0 | 9 x | 6 | | 5.80 | 8 |
| S. | KUMAR | 28 | 3 | 1 | 0 | 0 | 11 | 4 | | 14.00 | 3 |
| А. | LOVERIDGE | 24 | 2 | 0 | 0 | 0 | 24 | 1 | | 12.00 | 1 |
| N. | SOUTH | 23 | 1 | 0 | 0 | 0 | 23 | 0 | | 23.00 | 1 |
| w. | MOORE | 20 | 1 | 0 | 0 | 0 | 20 | 0 | | 20.00 | 1 |
| G. | DAVIDSON | 18 | 1 | 0 | 0 | 0 | 18 | 1 | | 18.00 | 1 |
| А. | AFTAB | 17 | 2 | 0 | 0 | 0 | 11 | 0 | | 8.50 | 2 |
| М. | SZADY | 16 | 1 | 0 | 0 | 0 | 16 | 0 | | 16.00 | 1 |
| Н. | VO | 15 | 3 | 1 | 0 | 0 | 10 x | 3 | | 7.50 | 2 |
| В. | GREGORY | 13 | 1 | 0 | 0 | 0 | 13 | 0 | | 13.00 | 1 |
| R. | NOORI | 13 | 5 | 0 | 0 | 0 | 10 | 1 | | 2.60 | 4 |
| Р. | CAMILLERI | 11 | 1 | 0 | 0 | 0 | 11 | 1 | | 11.00 | 1 |
| М. | PERRY | 8 | 2 | 0 | 0 | 0 | 8 | 0 | | 4.00 | 1 |
| H. | KHAN | 7 | 2 | 1 | 0 | 0 | 7 x | 0 | | 7.00 | 1 |
| D. | KARAMEHMEDOVIC | 6 | 5 | 1 | 0 | 0 | 4 | 0 | | 1.50 | 5 |
| М. | ROUILLON | 0 | 1 | 0 | 0 | 0 | 0 | 0 | | 0.00 | 1 |
| Р. | ABBOUD | 0 | 1 | 0 | 0 | 0 | 0 | 0 | | 0.00 | 1 |
| В. | CROWTHER | 0 | 0 | 0 | 0 | 0 | 0 | 1 | | - | 1 |

| FOURTH | GRADI | E A | VER | AGES | | 2011 - | 12 | |
|--------------------|-------|----------|------|------|------|--------|-------|------|
| | | BOW | LING | | | | | _ |
| NAME | WICK | <u>0</u> | M | RUN | BEST | 5FOR | AVE | MTCH |
| K. SINGH | 20 | 88.1 | 20 | 265 | 6/31 | 1 | 13.25 | 9 |
| C. BRAZZELL | 17 | 85.4 | 18 | 288 | 6/27 | 1 | 16.94 | 9 |
| M. ALAM | 12 | 70 | 5 | 250 | 3/16 | | 20.83 | 10 |
| M. NABOULSI | 8 | 65 | 14 | 179 | 3/9 | | 22.38 | 6 |
| A. MONRO | 6 | 23.3 | 1 | 101 | 3/52 | | 16.83 | 8 |
| N. SANDANAM | 6 | 44.4 | 8 | 145 | 3/56 | | 24.17 | 8 |
| T. ROSS | 4 | 11 | 2 | 25 | 4/25 | | 6.25 | 5 |
| A. BAKER | 4 | 11 | 0 | 48 | 3/11 | | 12.00 | 2 |
| M. ALVAREZ | 4 | 8 | 0 | 61 | 2/25 | | 15.25 | 6 |
| P. BASTOW | 4 | 3.23 | 5 | 97 | 2/12 | | 24.25 | 5 |
| S. KUMAR | 3 | 19 | 4 | 46 | 2/31 | | 15.33 | 3 |
| R. NOORI | 3 | 17 | 1 | 92 | 2/20 | | 30.67 | 4 |
| G. WHITTLE | 3 | 47.4 | 5 | 226 | 2/68 | | 75.33 | 6 |
| J. MAKKER | 2 | 7.1 | 2 | 38 | 1/11 | | 19.00 | 3 |
| D. KARAMEHMEDOVIC | 2 | 15 | 3 | 52 | 1/17 | | 26.00 | 5 |
| M. POTTER | 1 | 8 | 1 | 29 | 1/21 | | 29.00 | 3 |
| W. MOORE | 0 | 10.4 | 4 | 22 | 0/22 | | - | 1 |
| M. SZADY | 0 | 10 | 0 | 56 | 0/56 | | - | 1 |
| P. CAMILLERI | 0 | 8 | 1 | 33 | 0/33 | | - | 1 |
| P. ABBOUD | 0 | 6 | 2 | 17 | 0/17 | | - | 1 |
| G. SANDERS | 0 | 5 | 1 | 38 | 0/38 | | - | 12 |
| A. AFTAB | 0 | 2 | 0 | 3 | 0/3 | | - | 2 |
| B. CROWTHER | 0 | 2 | 0 | 23 | 0/23 | | - | 1 |

| | | 4TH | GR | ADE OUTSTANDING | J PERFORMANC | CES 2011 | - 12 | |
|-------------|----------|---------|--------|-------------------------|---------------------|-----------|-----------------|-----------------------|
| | | | | BATT | ING | | | |
| T.] | ROSS | 123 | V'S | GEORGES RIVER | K. SINGH | 62 | V'S | EPPING |
| K. | SINGH | 93 | V'S | WARRINGAH | J. BELL | 59 | V'S | SOUTH SYDNEY |
| A. 1 | MONRO | 76 | V'S | LANE COVE | T. ROSS | 55 | V'S | LANE COVE |
| С. | BRAZZELL | 72 | V'S | GEORGES RIVER | G. SANDERS | 52 | V'S | LINDFIELD |
| | | | | BOWL | ING | | | |
| G. | WHITTLE | 6 / 34 | V'S | LANE COVE | M. NABOULSI | 5 / 29 | V'S | GEORGES RIVER |
| V. 1 | PEIRIS | 5 / 12 | V'S | PENNANT HILLS | G. WHITTLE | 5 / 60 | V'S | BURWOOD |
| w. | MOORE | 5 / 18 | V'S | SOUTHERN DISTRICTS | M. BINKINS | 4 / 20 | V'S | SOUTHERN DISTRIC |
| | | | 4TH | H GRADE 50+ PA | RTNERSHIPS | 2011 - 12 | | |
| | | | | | | | | |
| *** | 177 | T. ROSS | 5 & C. | BRAZZELL | 6TH | | | GES RIVER |
| | 82 | | | & J. BELL | 1ST | | | SYDNEY |
| | 72 | | | N & A. BAJI | 1ST | | | UARIE UNI |
| | 71 67 | | | . CHRISTOU 4. COTTER | 1ST 1ST | | EPPINO VARRI | } INGAH |
| | 67 | | | G. WHITTLE | 151 8TH | | VARRI | |
| | 65 | | | B. FRANKSON | 4TH | | | INGAH |
| | | T ROSS | 5 & N. | SOUTH | 3RD | | LANE (| |
| | 64 | I. RODL | | | | | | |

4TH GRADE STATISTICS FROM 1982-83

CENTURIES IN 4th GRADE: (40)

| J. BELL | 3 | C. RYAN | 1 | N. DEERY | 1 |
|---------------|---|-------------|---|-------------------|---|
| T. SANDERSON | 2 | G. RYAN | 1 | B. EDWARDS | 1 |
| N. ROSS | 2 | D. HARVEY | 1 | R. ANANDAPPA | 1 |
| T. ROSS ** | 2 | C. ZAMMITT | 1 | M. WILTON | 1 |
| M. COTTER | 1 | D. FISHER | 1 | J. ATKINSON | 1 |
| T. RICHARDS | 1 | J. COOK | 1 | S. GITTE | 1 |
| W. SHEARGOLD | 1 | R. PALAMINO | 1 | O. BRAY | 1 |
| S. BLOMFIELD | 1 | W. SAUNDERS | 1 | J. STARKEY | 1 |
| I. COWAN | 1 | D. METCALFE | 1 | C. NOVOSEL | 1 |
| A. DOWNTON | 1 | B. BERGAN | 1 | M. NABOULSI | 1 |
| A. FARLEY | 1 | D. BETTIOL | 1 | P. BASTOW | 1 |
| G. WESTERBERG | 1 | R. HAKIM | 1 | | |
| | | | | | |

| MOST RUNS IN A SEASON : | 480 | J. BELL | 1998 - 99 |
|------------------------------|----------|--|------------------------|
| MOST WICKETS IN A SEASON: | 38 | A. JULIEN | 1988 - 89 |
| BEST BATTING AVERAGE: | 65.20 | N. ROSS | 2007 - 08 |
| BEST BOWLING AVERAGE: | 6.54 | R. JOHNSON | 1985 - 86 |
| MOST CATCHES IN A SEASON: | 24 14 | J. BELL (Wkt-Kpr) J. BELL (Fielder) | 2000 - 01 1997 - 98 |
| MOST DISMISSALS IN A SEASON: | 28 | J. BELL (Wkt-Kpr) (24 ct , 4 st) | 2000 - 01 |
| HIGHEST INDIVIDUAL SCORE: | 187 | R. ANANDAPPA | 2004 - 05 |
| MOST WICKETS IN AN INNINGS: | 8/34 | I. ZUBAK | 1985 - 86 |

TEAM SCORES

| <u>HIGHEST :</u> | FOR : 6 AGAINST : | 6/ 383 dec 7/ 422 | | MACQUARIE UNI (Semi) SOUTH SYDNEY | 2007 - 08 1997 - 98 |
|------------------|----------------------|----------------------|-----|--------------------------------------|------------------------|
| LOWEST : | FOR : | 19 | v's | BURWOOD | 1995 - 96 |
| | AGAINST : | 20 | v's | SOUTHERN DISTRICTS | 2007 - 08 |

BEST PARTNERSHIP FOR EACH WICKET

| | <u>WKT</u> | <u>SCORE</u> | PARTNERSHIP | | | <u>(</u> | <u>OPPONENT</u> | <u>SEASON</u> |
|----|-------------|--------------|-------------------|-----|-------------|----------|-----------------|---------------|
| | 1ST | 173* | N. VARSANI | & | T. ROSS | v's | HOLROYD HILLS | 2005 - 06 |
| | 2ND | 278* | T. SANDERSON | & | G. RYAN | v's | STRATHFIELD | 1986 - 87 |
| | 3RD | 189 | S. GITTE | & | S. BELL | v's | STRATHFIELD | 2008 - 09 |
| | 4TH | 139 | T. RICHARDS | & | W. SHEPHERD | v's | LINDFIELD | 1984 - 85 |
| | 5TH | 168 | N. DEERY | & | I. COWAN | v's | WARRINGAH | 2001 - 02 |
| ** | 6TH | 177 | T. ROSS | & | C. BRAZZELL | v's | GEORGES RIVER | 2011 - 12 ** |
| | 7TH | 87 | P. BASTOW | & | C. NOVOSEL | v's | WARRINGAH | 2010 - 11 |
| | 8TH | 87* | B. EDWARDS | & | T. SHAD | v's | ROSEVILLE | 2003 - 04 |
| | 9TH | 90 | D. DAWSON | & | S. BOWLES | v's | EPPING | 2000 - 01 |
| | 10TH | 86* | J. AITKEN | & | P. ABBOUD | v's | BURWOOD | 2002 - 03 |
| | | | ** 4th Grade Rec | ord | | | | |

4TH GRADE MATCH STATISTICS SINCE 1967 - 68

WIN / LOSS RATIO AGAINST ALL OPPONENTS

| OPPONENT | GAMES | FIRST | INNS | OUTH | RIGHT | DRAW | TIE |
|---|---------------|------------|-------------|--------|--------|---------------|------|
| | PLAYED | WIN | LOSS | WIN | LOSS | | |
| BAULKHAM HILLS }} | 13 | 6 | 3 | 1 | 0 | 2 | 1 |
| HILLS SHIRE ** | 4 | 2 | 1 | 0 | 1 | 0 | 0 |
| BEXLEY }} | 10 | 2 | 4 | ů 1 | 2 | 1 | Ő |
| CANTERBURY-BEXLEY * | | 0 | 3 | 1 | 0 | 1 | Õ |
| BLACKTOWN ** | 8 | 4 | 4 | 0 | Õ | 0 | Õ |
| BURWOOD | 29 | 10 | 10 | Õ | 2 | 7 | Õ |
| CANTERBURY ** | 12 | 6 | 1 | 2 | 2 | 1 | 0 |
| EPPING | 42 | 15 | 12 | 4 | 1 | 10 | 0 |
| LANE COVE | 31 | 13 | 8 | 4 | 1 | 5 | 0 |
| LINDFIELD | 32 | 8 | 16 | 2 | 1 | 5 | 0 |
| MACQUARIE UNI | 28 | 8 | 9 | 1 | 1 | 9 | 0 |
| PENNANT HILLS | 30 | 18 | 7 | 3 | 0 | 2 | 0 |
| ROSEVILLE | 27 | 11 | 9 | 3 | 1 | 3 | 0 |
| SOUTH SYDNEY | 23 | 6 | 11 | 1 | 1 | 4 | 0 |
| SOUTHERN DISTRICTS | 10 | 3 | 2 | 4 | 0 | 1 | 0 |
| STRATHFIELD | 30 | 16 | 9 | 2 | 0 | 3 | 0 |
| WARRINGAH | 39 | 14 | 17 | 3 | 0 | 5 | 0 |
| WENTWORTHVILLE ** | 10 | 2 | 3 | 3 | 1 | 1 | 0 |
| HOLROYD HILLS ** | 13 | 2 | 5 | 3 | 1 | 2 | Õ |
| GEORGES RIVER | 10 | 5 | 2 | 2 | 0 | 1 | 0 |
| NTH WEST SYDNEY | 6 | 4 | 2 | 0 | 0 | 0 | 0 |
| UNI NSW ** | 3 | 2 | 1 | 0 | 0 | 0 | 0 |
| SYDNEY UNI ** | 3 | 0 | 2 | 0 | 0 | 1 | 0 |
| CUMBERLAND ** | 2 | 1 | 1 | 0 | 0 | 0 | 0 |
| TOTALS | 420 | 158 | 142 | 40 | 15 | 64 | 1 |
| | | | | | | | |
| <u>SUMMARY :</u> | TOTAL PL | | | (| 47 10/ |) | |
| | TOTAL WO | | 198 157 | (| 47.1% |) | |
| | | | 157 | (| 37.4% | , | |
| | DRAWN / T | IED | 65 | (| 15.5% |) | |
| OUARTER FINALS | PLAYED | 10 | WON | 2 | LOST | 7 | |
| | | 10 | | | | SING DRA | AW 1 |
| <u>SEMI FINALS</u> | PLAYED | 9 | WON | 1 | LOST | 6 | |
| | | | WINNING | G DRAW | 0 LO | SING DRA | AW 2 |
| FINALS | PLAYED | 1 | WON | 1 | LOST | 0 | |
| | | - | | | | ° SING DR⊿ | 4W 0 |
| N.B. A winning / losing dra | | | position of | | | | |
| table in the event of | | - | | | | | |
| ** Teams with this symbol} Wentworthville change | | | | | | | |
| <pre>}} Wentworthville change</pre> | o mer name to | HOUTOVA 11 | | | | | |
| <pre>}} Baulkham Hills change</pre> | | | | 7. | | | |

| | 5TH GRADE | TEAM SCORES AND | RESULTS | 2011 - 12 |
|-------|-------------------------|---------------------------------------|-----------------|--------------------|
| ROUND | <u>OPPONENT</u> | <u>SCORES</u> | | RESULT |
| 1 | GEORGES RIVER STINGRAYS | AUBURN GEORGES RIVER STINGRAYS | 9/114 10/141 | Loss First Innings |
| 2 | BURWOOD | AUBURN BURWOOD | 10/81 0/83 | Loss First Innings |
| 3 | LINDFIELD GOLD | AUBURN LINDFIELD GOLD | 7/172 10/169 | Won First Innings |
| 4 | MACQUARIE UNI | AUBURN MACQUARIE UNI | 9/113 10/112 | Won First Innings |
| 5 | LANE COVE | AUBURN LANE COVE | 6/179 10/175 | Won First Innings |
| 6 | NSW UNI | AUBURN NSW UNI | 10/96 8/191 | Loss First Innings |
| 7 | NTH WEST SYDNEY | AUBURN NTH WEST SYDNEY | 10/112 1/115 | Loss First Innings |
| 8 | GEORGES RIVER SHARKS | AUBURN GEORGES RIVER SHARKS | 10/116 8/165 | Loss First Innings |
| 9 | WARRINGAH GREEN | AUBURN WARRINGAH GREEN | - | DRAW |
| 10 | WARRINGAH WHITE | AUBURN WARRINGAH WHITE | 8/148 9/108 | Won First Innings |
| 11 | BALMAIN INNER SYDNEY | AUBURN BALMAIN INNER SYDNEY | - | DRAW |
| 12 | SOUTH SYDNEY | AUBURN SOUTH SYDNEY | 7/135 9/86 | Won First Innings |
| 13 | LINDFIELD BLUE | AUBURN LINDFIELD BLUE | 9/152 8/152 | TIE |
| 14 | GEORGES RIVER STINGRAYS | AUBURN GEORGES RIVER STINGRAYS | 10/105 5/106 | Loss First Innings |
| 15 | BURWOOD BRIARS | AUBURN BURWOOD BRIARS | 10/81 10/133 | Loss First Innings |
| 16 | LINDFIELD GOLD | AUBURN LINDFIELD GOLD | : | DRAW |
| 17 | MACQUARIE UNI | AUBURN MACQUARIE UNI | - | DRAW |
| 18 | NSW UNI | AUBURN NSW UNI | 0/34 | DRAW |
| 19 | LANE COVE | AUBURN LANE COVE | 10/78 8/155 | Loss First Innings |
| 20 | NTH WEST SYDNEY | AUBURN NTH WEST SYDNEY | 9/183 3/187 | Loss First Innings |
| 21 | WARRINGAH WHITE | AUBURN WARRINGAH WHITE | - | DRAW |
| 22 | GEORGES RIVER SHARKS | AUBURN GEORGES RIVER SHARKS | 10/116 7/142 | Loss First Innings |

5th Grade Captain's Report



Firstly, congratulations to Balmain Inner Sydney for winning the Tim Creer Cup Premiership. The Tim Creer Competition continues to grow in status and this season two more teams entered the competition. This allowed for the six top sides to compete in the Finals series for the Premiership after 22 rounds.

This season over 40 players competed enthusiastically. Some fine talents were promoted up to 4^{th} grade and beyond. The gradual blending of young

players into our side will reap amazing results in the years ahead.

Season Summary

| Won | 5 | Runs For | 1981 | |
|----------|----|---------------|------|---------------|
| Lost | 10 | Runs Against | 2254 | |
| Drawn | | Wickets Lost | 144 | Average 13.70 |
| Position | | Wickets Taken | 116 | Average 19.40 |
| | | | | |

Season Highlights

- 1. 1^{st} , 2^{nd} and 3^{rd} grade making the Semi Finals
- 2. 2nd grade's amazing win in the Qualifying Final
- 3. The Frank Gray team's performance in the Qualifying Final vs. North West Sydney. Unfortunately rain denied them the chance to win.
- 4. 104 partnership vs. North West Sydney: A Baji and Peter Abboud
- 5. Round 13 vs. Lindfield for a number of exciting reasons:
 - The 152 runs James Perry hitting the tying run on the last ball;
 - George Kassis and his son Isaac Kassis playing and performing well. George got 79 and took 3-25 while Isaac got 21; and
 - Peter Abboud 1-11 off 8 overs and Partha Palit 2-15
- T20 match vs. South Sydney was a good win. Auburn scored 7-135 including a superb 64 by Greg Ryan. The opposition got 9-86 due to some outstanding bowling including D Pandya 2-9 (4), J. Makkar 2-15 (4), P. Abboud 2-16 (4) and Rahim Ullah-Noori 2-24 (4).
- 7. The away round 4 match against Macquarie Uni. Resulted in an exciting last over victory. Andrew Davino hit winning runs and took a valuable wicket. Azm Aftab's 35 runs set us on the road to victory. Outstanding bowling by Peter Abboud 3-17 and Dhaval Pandya 3-22. The final score was Auburn Eagles 9-113 defeated Macquarie Uni. 112.
- 8. The round 5 match against Lane Cove saw the opposition hit an imposing 175. Musab Alam took 4-15 with quality inswing but this was surpassed by Sumit Kumar's astonishing 84 which ensured the win for us at 6-179. Both players deserved promotion to 4th grade.
- 9. In Round 10 we had a great win over Warringah. Peter Abbound 45 n.o., Partha Palit's 4-17and Azm Aftab 3-20 saw the opposition all out for 107. Jasjeet Makkar played his first game and is a future star player.
- 10. The round 8 match was a loss against Georges River Sharks. However the performance of Avanish Baji 48 and Michael Perry 11 in a partnership of 65 was an indicator of a bright future.
- 11. Round 3 saw an imposing win after chasing Lindfield Gold's imposing 169. Sumit Kumar took 4-31, Nigel Sandanam 4-16. Sunil Rodham's 34 set us on the path to get 7-172.
- 12. Finally we moved onto our wonderful new oval called prosaically Mona Park No. 3 and it is a great success. Congratulations on a facility which with further shaping will make Mona Park the No. 1 showcase for T20 carnivals. A great showpiece.
- 13. Congratulations to the Under 14 team who made the Grand Final. Well done to Auburn's hard working Administration team led by Michael Wood; they continue to excel. Thanks.

Remember: <u>Success</u> – Aim to be No. 1. Everyone must have an achievable goal (admin. & players)

Challenge yourself to keep on Improving

Best of luck John Aitken

5th Grade Player Profiles

Peter Abboud—Peter had an excellent season passing 2,000 runs and passing 200 wickets for Auburn which are both silver medallion milestones. Gold is next. 20 wickets at 17.55 and 286 runs at 17.88 plus 4 catches were a great contribution. He is always ready with support for the leadership role.

Azm Aftab—This is Azm's first year. He is a quality left hand pace bowler with above average pace. His best bowling was 3-18. His foot speed and good hands make him valuable in the field. His aggressive batting created winning opportunities with a best knock of 35. He trained regularly and kept an above-average fitness level. Azm can progress to higher grades next season.

Omer Aftab—Omer started later in the season and made an immediate impact with his aggressive boundary hitting and had a high score of 41. Omer is a promising right hand pace bowler. He also trained regularly and maintained a high level of fitness. He is a quality fieldsman with a great arm and good speed. Omer is also capable of progressing through the grades with appropriate opportunities.

Musab Alam—Musab is a quality right arm inswing bowler with a best performance of 4-15. His above average all round ability won him early promotion to 4th grade. He had a best batting performance of 35 no. Musab is a bright prospect but must maintain his enthusiasm.

Avinash Baji—Avinash was another late season starter and immediately displayed his above average batting talent with a high score of 71. This won him promotion to 4^{th} grade. Avinash is a quality slips fielder. If he improves his fitness level he could progress as high as 2^{nd} grade next season.

Graham Davidson—Grahame is a quality wicketkeeper which is hard to find. When he is fit he is a number 1 selection with great hands and also a good batting technique. Grahame knows the game. Please come back next season.

Damir Karamehmedovic—Damir is an impressive left hand wrist spinner capable of playing at a much higher level. He has a great confident, aggressive approach.

Isaac Kassis—The son of one of the club greats, Isaac is a stylish free-scoring left hand batsman and should play at the highest level. This guy has a bright future.

George Kassis—Isaac's dad and a club great, George only played one game but had a major impact with 79 runs and 3-25. A top class performance from a top act.

Sumit Kumar—Sumit's outstanding performances earned him early promotion. He smashed 84 against Lane Cove, took 4-31 against Lindfield and even filled in as a wicketkeeper when required. He is a match winner.

Jasjeet Makkar—There is a bright future for this talented right hand fast bowler. He must train regularly and he will also see his bating improving quickly. His quiet confidence will see him progress to higher grades.

Mason Naboulsi—Mason is a member of our great Under 14 grand finalist side where is starred through the season. Mason filled in towards the end of the season. He is an all-round cricket talent. If he maintains his fitness levels he will see further success in the years ahead.

Partha Palit—Partha is a handy all-rounder who combines aggressive right hand batting with a high score of 29 and bowls right arm fast. With more control, Partha will create problems for the opposition. His best performance was 2-15 and he is a valuable fieldsman.

Dhaval Pandya—Dhaval is a right hand off-spinner who has improved every season. This year he was the team's leading wicket-taker with 21 wickets at 13.76. His best performance was 4-17 and he featured in a major award for his batting. Some fielding improvement will gain him promotion.

Matthew Perry—Matt is a young, determined opening batsman who will continue to improve and be a valuable regular player next season. His high score of 26 and an opening partnership of 65 against Georges River Sharks were highlights.

Michael Potter—Mr. Reliable. Mike filled in as required and is a valuable all-rounder. His best bowling was 2-23.

Sunil Rodhan—Sunil made a good impression in his first game with a valuable 34 helping to a win over Lindfield Gold. He also assisted by filling in as a wicketkeeper when required.

Tony Ross—Tony only played one match and got 26 runs. Tony is an invaluable clubman who created Auburn club history by becoming the highest ever run-scorer with over 7335 runs. Congratulations Tony!

Greg Ryan—Greg is a master opening batsman who played two games this season. Greg top-scored with 64 against South Sydney. His tally of runs now places him in the top ten of run accumulators in the Auburn club's history. If we could get him in the team we would win many more matches. Thanks.

Rahim UllaNoori—Rahim's bowling continues to improve and he always put our team in a good position after his opening spells. His best was 3-24. His batting skill was evident late in the season. Rahim is a dedicated trainer and deserves success.

Other Players—A. Davino, P. Camilleri, B. Frankson, I. Holy, R. Izadeen, H. Khan, M.A. Khan, R. Meghani, A. Monro, C. Monro, M. Monro, L. Nguyen, J. Perry, M. Rouillon, N. Sandanam, K. Singh, A. Vella, T. Vo.

Thanks to all of you for your contribution.

FIFTH GRADE AVERAGES

2011 - 12

BATTING

| | NAME | RUNS | INNS | NO | 50 | 100 | HS | CTCH | ST | AVE | МТСН |
|----|----------------|------|------|----|----|-----|------|------|----|-------|------|
| | | | | | | | | | | | |
| Р. | ABBOUD | 286 | 16 | 1 | 0 | 0 | 45 x | 4 | | 19.07 | 17 |
| S. | KUMAR | 176 | 4 | 0 | 1 | 0 | 84 | 2 | | 44.00 | 4 |
| А. | AFTAB | 168 | 14 | 1 | 0 | 0 | 35 | 6 | | 12.92 | 16 |
| 0. | AFTAB | 156 | 7 | 0 | 0 | 0 | 41 | 6 | | 22.29 | 8 |
| А. | BAJI | 143 | 5 | 0 | 0 | 0 | 71 | 1 | | 28.60 | 5 |
| S. | RODHAN | 105 | 12 | 0 | 0 | 0 | 34 | 6 | | 8.75 | 13 |
| G. | RYAN | 82 | 2 | 0 | 1 | 0 | 64 | 1 | | 41.00 | 2 |
| М. | ALAM | 82 | 5 | 1 | 0 | 0 | 35 x | 0 | | 20.50 | 5 |
| G. | KASSIS | 79 | 1 | 0 | 1 | 0 | 79 | 0 | | 79.00 | 1 |
| М. | PERRY | 76 | 8 | 0 | 0 | 0 | 22 | 2 | | 9.50 | 8 |
| Р. | PALIT | 58 | 8 | 0 | 0 | 0 | 29 | 2 | | 7.25 | 9 |
| R. | NOORI | 51 | 9 | 0 | 0 | 0 | 14 | 5 | | 5.67 | 11 |
| I. | KASSIS | 37 | 2 | 0 | 0 | 0 | 21 | 0 | | 18.50 | 2 |
| L. | NGUYEN | 34 | 7 | 1 | 0 | 0 | 20 | 1 | | 5.67 | 7 |
| J. | MAKKER | 33 | 3 | 1 | 0 | 0 | 15 | 2 | | 16.50 | 3 |
| В. | FRANKSON | 28 | 1 | 0 | 0 | 0 | 28 | 0 | | 28.00 | 1 |
| w. | MOORE | 27 | 1 | 0 | 0 | 0 | 27 | 1 | | 27.00 | 1 |
| Т. | ROSS | 26 | 1 | 0 | 0 | 0 | 26 | 0 | | 26.00 | 1 |
| Н. | KHAN | 22 | 3 | 0 | 0 | 0 | 11 | 2 | | 7.33 | 3 |
| J. | AITKEN | 20 | 11 | 10 | 0 | 0 | 5 x | 1 | | 20.00 | 16 |
| М. | POTTER | 19 | 4 | 1 | 0 | 0 | 8 | 0 | | 6.33 | 4 |
| D. | PANDYA | 14 | 13 | 5 | 0 | 0 | 4 | 2 | | 1.75 | 16 |
| А. | VELLA | 11 | 1 | 0 | 0 | 0 | 11 | 2 | | 11.00 | 1 |
| D. | KARAMEHMEDOVIC | 9 | 2 | 0 | 0 | 0 | 8 | 0 | | 4.50 | 2 |
| C. | MONRO | 8 | 2 | 0 | 0 | 0 | 7 | 0 | | 4.00 | 3 |
| G. | DAVIDSON | 8 | 4 | 0 | 0 | 0 | 6 | 2 | | 2.00 | 4 |
| N. | SANDANAM | 7 | 1 | 0 | 0 | 0 | 7 | 0 | | 7.00 | 1 |
| А. | MONRO | 7 | 1 | 0 | 0 | 0 | 7 | 0 | | 7.00 | 1 |
| М. | ROUILLON | 6 | 1 | 0 | 0 | 0 | 6 | 0 | | 6.00 | 1 |
| I. | HOLY | 6 | 1 | 1 | 0 | 0 | 6 x | 0 | | - | 1 |
| М. | KHAN | 5 | 2 | 0 | 0 | 0 | 3 | 0 | | 2.50 | 2 |
| К. | SINGH | 4 | 1 | 0 | 0 | 0 | 4 | 1 | | 4.00 | 1 |
| H. | VO | 4 | 2 | 0 | 0 | 0 | 4 | 1 | | 2.00 | 2 |
| А. | DAVINO | 4 | 1 | 1 | 0 | 0 | 4 x | 0 | | - | 1 |
| J. | PERRY | 2 | 3 | 1 | 0 | 0 | 2 x | 1 | | 1.00 | 4 |
| R. | MEGHANI | 1 | 2 | 0 | 0 | 0 | 1 | 1 | | 0.50 | 2 |
| М. | NABOULSI | 0 | 2 | 0 | 0 | 0 | 0 | 0 | | 0.00 | 3 |
| Р. | CAMILLERI | 0 | 1 | 0 | 0 | 0 | 0 | 0 | | 0.00 | 1 |
| М. | MONRO | 0 | 1 | 0 | 0 | 0 | 0 | 0 | | 0.00 | 1 |
| R. | IZADEEN | 0 | 1 | 0 | 0 | 0 | 0 | 1 | | 0.00 | 1 |

| FIFTH (| GRADE | AVI | ERAG | GES | 20 | 11 - 12 | | |
|--|-------|------|------|-----|------|---------|-------|----|
| BOWLING | | | | | | | | |
| NAME WICK O M RUN BEST 5FOR AVE MTCH | | | | | | | | |
| D. PANDYA | 21 | 84.1 | 10 | 289 | 4/17 | | 13.76 | 16 |
| P. ABBOUD | 20 | 116 | 23 | 351 | 3/17 | | 17.55 | 17 |
| A. AFTAB | 14 | 71.4 | 7 | 303 | 3/18 | | 21.64 | 15 |
| R. NOORI | 12 | 71 | 6 | 259 | 3/29 | | 21.58 | 11 |
| M. ALAM | 7 | 20 | 5 | 85 | 4/15 | | 12.14 | 5 |
| P. PALIT | 6 | 26 | 1 | 111 | 2/15 | | 18.50 | 9 |
| M. POTTER | 6 | 29.5 | 1 | 127 | 2/23 | | 21.17 | 4 |
| S. KUMAR | 5 | 12.2 | 1 | 56 | 4/31 | | 11.20 | 4 |
| N. SANDANAM | 4 | 6.4 | 0 | 16 | 4/16 | | 4.00 | 1 |
| G. KASSIS | 3 | 7 | 1 | 25 | 3/25 | | 8.33 | 1 |
| O. AFTAB | 3 | 13 | 0 | 85 | 1/15 | | 28.33 | 8 |
| W. MOORE | 2 | 5 | 1 | 33 | 2/33 | | 16.50 | 1 |
| J. MAKKER | 2 | 19 | 1 | 55 | 2/15 | | 27.50 | 3 |
| A. DAVINO | 1 | 1 | 0 | 9 | 1/9 | | 9.00 | 1 |
| A. MONRO | 1 | 6 | 0 | 23 | 1/23 | | 23.00 | 1 |
| K. SINGH | 1 | 6 | 0 | 24 | 1/24 | | 24.00 | 1 |
| M. PERRY | 1 | 4 | 0 | 34 | 1/34 | | 34.00 | 8 |
| L. NGUYEN | 1 | 10 | 0 | 38 | 1/29 | | 38.00 | 7 |
| D. KARAMEHMEDOVIC | 1 | 14 | 0 | 60 | 1/27 | | 60.00 | 2 |
| S. RODHAN | 0 | 3 | 0 | 22 | 0/5 | | - | 13 |
| H. VO | 0 | 5 | 0 | 27 | 0/13 | | - | 2 |
| R. IZADEEN | 0 | 3 | 0 | 16 | 0/16 | | - | 1 |
| B. FRANKSON | 0 | 3 | 1 | 9 | 0/9 | | - | 1 |
| R. MEGHANI | 0 | 3 | 0 | 22 | 0/9 | | - | 2 |
| M. NABOULSI | 0 | 2.5 | 0 | 12 | 0/5 | | - | 3 |
| H. KHAN | 0 | 1 | 0 | 7 | 0/7 | | - | 3 |
| A. BAJI | 0 | 1 | 0 | 10 | 0/10 | | - | 5 |
| P. CAMILLERI | 0 | 1 | 0 | 10 | 0/10 | | - | 1 |

| | 5TH GRADE OUTSTANDING PERFORMANCES 2011 - 12 | | | | | | | | | |
|------------|--|--------------|-----------------------------|--|--|--|--|--|--|--|
| | BATTING | | | | | | | | | |
| S. KUMAR | 84 V'S LANE COVE | G. RYAN | 64 V'S SOUTH SYDNEY | | | | | | | |
| G. KASSIS | 79 V'S LINDFIELD | | | | | | | | | |
| | BOW | <u>/LING</u> | | | | | | | | |
| M. ALAM | 4/15 V'S LANE COVE | S. KUMAR | 4/31 V'S LINDFIELD GOLD | | | | | | | |
| N. SANDANA | 4/16 VS LINDFIELD GOLD | D. PANDYA | 4/17 VS WARRINGAH WHITE | | | | | | | |
| | | | | | | | | | | |
| | 5TH GRADE 50+ | PARTNERSHIPS | 2011 - 12 | | | | | | | |
| 104 | А. ВАЛ & P. ABBOUD | 2ND | v's NTH WEST SYDNEY | | | | | | | |
| 73 | G. KASSIS & P. ABBOUD | 3RD | v's LINDFIELD BLUE | | | | | | | |
| 65 | A. BAJI & M. PERRY | 1ST | v's GEORGES RIVER SHARKS | | | | | | | |
| 64 | P. ABBOUD & O. AFTAB | 5TH | v's GEORGES RIVER STINGRAYS | | | | | | | |
| 52 | S. KUMAR & M. ALAM | 4TH | v's LINDFIELD GOLD | | | | | | | |
| 52 | A. AFTAB & O. AFTAB | 6TH | v's BURWOOD BRIARS | | | | | | | |
| 51 | S. KUMAR & P. ABBOUD | 3RD | v's GEORGES RIVER STINGRAYS | | | | | | | |

5TH GRADE STATISTICS FROM 1998-99

CENTURIES IN 5th GRADE: (15)

| | D. ARTHUR | 2 | M. SC | CHOLES | 1 | |
|-----------------------------|---|------------|-------------|--------------------------------|-------|-----------|
| | T. ROSS | 2 | | NARD | 1 | |
| | B. FRANKSON | 1 | | DUILLON | 1 | |
| | J. AFFLECK | 1 | A. SIN | | 1 | |
| | N. WILLOUGHBY | 1 | M. SZ | | 1 | |
| | J. BELL | 1 | | ADDAD | 1 | |
| | G. RYAN | 1 | 11.11 | | 1 | |
| | O. MIM | 1 | | | | |
| MOST R | RUNS IN A SEASON : | | 558 | D. ARTHUR | | 2001 - 02 |
| MOST V | VICKETS IN A SEASON : | | 31 | D. WOOD | | 2004 - 05 |
| DECT D | TTNC AVEDACE . | | 83.50 | J. AFFLECK | | 2001 - 02 |
| <u>MIN 8 IN1</u> | ATTING AVERAGE : NINGS) | | 83.50 | J. AFFLEUK | | 2001 - 02 |
| <u>BEST_B(</u> (MIN 20 W | <u> DWLING AVERAGE :</u> / <u>KTS)</u> | | 9.19 | T. MILLER | | 2006 - 07 |
| MOST C | ATCHES IN A SEASON : | | 32 | D. ARTHUR (Wkt | -Kpr) | 2001 - 02 |
| MOST D | DISMISSALS IN A SEASO | <u>N :</u> | 36 | D. ARTHUR (Wkt (32 ct, 4 st | - | 2001 - 02 |
| | | | | | | |
| HIGHES | T INDIVIDUAL SCORE : | | 170* | T. ROSS | | 2002 - 03 |
| MOST V | VICKETS IN AN INNINGS | <u>5:</u> | 7 / 35 | J. KING James) | | 2001 - 02 |
| | | | | | | |
| | TEAM | S | CORES | | | |
| | | | | | | |
| HIGHEST : | FOR: 10/328 | v's | LINDFIELD | | | 2004 - 05 |
| | AGAINST: 372 v | ' s | LINDFIELD | | | 2003 - 04 |
| LOWEST : | FOR: 50 | v's | NORTH SYDNE | Y | | 1998 - 99 |
| | | - | | | | |

PENNANT HILLS

1999 - 00

BEST PARTNERSHIP FOR EACH WICKET

v's

AGAINST :

18

| <u>WKT</u> | <u>SCORE</u> | PARTNERSHIP | | | | <u>OPPONENT</u> | SEASON |
|-------------|--------------|----------------|---|-----------------|-----|------------------|---------------|
| 1ST | 151 | D. ARTHUR | & | W. SAUNDERS | v's | ROSEVILLE-GORDON | 2001 - 02 |
| 2ND | 202 | T. ROSS | & | S. MORTLOCK | v's | LINDFIELD | 2002 - 03 |
| 3RD | 119 | N. DISSANAYAKE | & | S. COMMONS | v's | EPPING | 2009 - 10 |
| 4TH | 136 | S. STEPHENS | & | T. ROSS | v's | SOUTH SYDNEY | 2002 - 03 |
| 5TH | 125 | J. AFFLECK | & | J. KING (James) | v's | MACCABI | 2001 - 02 |
| 6TH | 144 | N. DEERY | & | S. DESILVA | v's | CANT-BEXLEY | 1999 - 00 |
| 7 TH | 150 | M. SCHOLES | & | G. LANGFORD | v's | MACQUARIE UNI | 2003 - 04 |
| 8TH | 92 | V. CARDINALE | & | M. POONAWALA | v's | MACQUARIE UNI | 2008 - 09 |
| 9TH | 131 | P. COSTIN | & | ASHLEY VELLA | v's | GEORGES RIVER | 2004 - 05 |
| 10TH | 66 | M. COTTER | & | Q. HUSSEIN | v's | SOUTH SYDNEY | 2003 - 04 |
| | | | | | | | |


5TH GRADE MATCH STATISTICS SINCE 1998-99

WIN/LOSS RATIO AGAINST ALL OPPONENTS

| | OPPONENT | GAMES | FIRST | INNS | OUTH | RIGHT | DRAW | TIE |
|------------|--|-----------------|---|-----------------|---|--------|---------------|---------|
| | | PLAYED | WIN | LOSS | | LOSS | | |
| | | | ,,,,,,,,,,,,,,,,,,,,,,,,,,,,,,,,,,,,,,, | 2000 | ,,,,,,,,,,,,,,,,,,,,,,,,,,,,,,,,,,,,,,, | 2000 | | |
| * | BALMAIN | 2 | 2 | | | | | |
| * | BURWOOD | 19 | 5 | 8 | 1 | 1 | 4 | |
| | CANTERBURY-BEXLEY | 3 | 1 | 1 | | 1 | | |
| | EASTERN SUBURBS | 3 | 1 | 1 | | | 1 | |
| ** | LINDFIELD | 32 | 15 | 13 | | | 3 | 1 |
| | MACCABI | 7 | 1 | 3 | | 2 | 1 | |
| ** | MACQUARIE UNI | 19 | 10 | 5 | | | 4 | |
| | NORTH SYDNEY | 2 | | 1 | | 1 | | |
| | PENNANT HILLS | 10 | 3 | 4 | 2 | 1 | _ | |
| | LANE COVE | 14 | 7 | 5 | | | 2 | |
| | PETERSHAM | 3 | | 1 | | | 2 | |
| ** | RANDWICK | 3 | | 1 | | 1 | 1 | |
| ** | ROSEVILLE | 5 | 3 | 2 | | | | |
| | NTH WEST SYDNEY | 4 | 1 | 3 | | | • | |
| | SOUTH SYDNEY GREEN | 8 | 1 | 5 | | | 2 | |
| | SOUTH SYDNEY RED | 3 | 1 | 1 4 | | | 1 | |
| | SOUTH SYDNEY | 11 0 | 7 | 4 | | | | ODEELT |
| ** | SOUTHERN DISTRICTS SYDNEY UNI | | | 2 | | | | FORFEIT |
| | UNI NSW | 2 5 | 1 | 2 3 | | | 1 | |
| *** | BLACKTOWN(1) | 5 9 | 1 2 | 3 4 | | 1 | 1 2 | |
| *** | HOLROYD HILLS | 4 | 2 1 | - 4 1 | 2 | 1 | 4 | |
| *** | EPPING | 8 | 3 | 1 | 1 | | 3 | |
| **** | STRATHFIELD | 1 | 3 1 | T | 1 | | 5 | |
| **** | LINDAELO | 1 | 1 | | | | | |
| **** | ROSEVILLE GORDON | 3 | 1 | | 1 | | 1 | |
| | BLACKTOWN(2) | 2 | - | | • | 1 | 1 | |
| | GEORGES RIVER | 22 | 6 | 11 | 1 | - | 4 | |
| | UTS BALMAIN 1 | 3 | 1 | 1 | _ | | 1 | |
| | UTS BALMAIN 2 | 2 | 1 | 1 | | | | |
| # | WARRINGAH | 4 | 2 | 1 | | | 1 | |
| # | BALMAIN | 3 | | 1 | | | 2 | FORFEIT |
| **** | PENRITH COLTS | 1 | | 1 | | | | |
| **** | HAWKESBURY | 2 | | 2 | | | | |
| ***** | GORDON COLTS | 2 | 1 | 1 | | | | |
| ***** | RANDWICK PETERSHAM GOLD | 2 | 2 | | | | | |
| ***** | RANDWICK PETERSHAM GREEN | 1 | | 1 | | | | |
| | | | 01 | 00 | | | | |
| | TOTALS | 225 | 81 | 89 | 8 | 9 | 37 | 1 |
| | <u>SUMMARY :</u> | TOTAL PL | AYED | 225 | | | | |
| | | TOTAL WO | | 89 | (| 39.6% |) | |
| | | TOTAL LO | | 98 | | 43.6% | | |
| | | DRAWN / T | | 38 | | 16.9% | , | |
| | SEMI FINALS AND FINALS | | | 20 | (| 100270 | , | |
| | QUARTER FINALS | PLAYED | 2 | WON | 1 | LOST | 1 | |
| | <u>SEMI FINALS</u> | PLAYED | 6 | WON WINNING | | LOST | 5 SING DRA | W 0 |
| | <u>FINALS</u> | PLAYED | 1 | WON | 1 | LOST | 0 | |
| ** | NUNCATES TEAMS ENTERED BI 1000 62 COM | DETITION FOR TH | | | | | | |
| *** | INDICATES TEAMS ENTERED IN 1999-00 COM | | | | | | | |
| **** | INDICATES TEAMS ENTERED IN 2000-01 COM | | | | | | | |
| | INDICATES TEAMS ENTERED IN 2001-02 COM | PETITION FOR TH | E FIRST TIME | | | | | |
| **** | | DETUTION FOR | EID CT CT | | | | | |
| ***** ¥ | INDICATES TEAMS ENTERED IN 2004-05 COM INDICATES TEAMS ENTERED IN 2010-11 COM | | | | | | | |

| l | U/24 GRADE | (FRANK GRAY S | HIELD) R | ESULTS 2011 - 12 |
|-------|-----------------|--------------------------------|------------------|-------------------------|
| ROUND | <u>OPPONENT</u> | | <u>SCORES</u> | <u>RESULT</u> |
| 1 | STRATHFIELD | AUBURN STRATHFIELD | 10/166 2/167 | Lost First Innings |
| 2 | GEORGES RIVER | AUBURN GEORGES RIVER | 5/155 6/160 | Lost First Innings |
| 3 | MACQUARIE UNI | AUBURN MACQUARIE UNI | - 10/160 | DRAW |
| 4 | PENNANT HILLS | AUBURN PENNANT HILLS | 6/81 10/80 | Won First Innings |
| 5 | BURWOOD | AUBURN BURWOOD | 2/71 10/69 | Won First Innings |
| 6 | EPPING | AUBURN EPPING | 10/180 10/214 | Lost First Innings |
| 7 | ROSEVILLE | AUBURN ROSEVILLE | 5/155 8/110 | Won First Innings |
| QF | NTH WEST SYDNEY | AUBURN NTH WEST SYDNEY | 9/213 5/75 | DRAW |

-FRANK GRAY SHIELD REPORT-



Mitch Wakeford Captain

The Frank Gray (U/24) season was largely a disappointing one, though in the end we made the Qualifying Final only to be denied by a cloudburst when in an unassailable position. The team played 8 matches for 3 wins, 3 losses and 2 draws. We were dogged by unavailable players and late pullouts which unbalanced the team. Again our key players did not perform with consistency, particularly with the bat, while some younger players showed promising signs for the future. Greater commitment and application should see the

team have a good 2012-2013 campaign.

Team Manager

The Frank Gray Player of the year was **Sohaib Alam** who bowled really well to take 16 wickets at 9.75 including 6-19 v Pennant Hills and 4-26 v Burwood. Sohaib finished second in the Shires Frank Gray Shield Competition Player of the Year and constantly bowled pressure spells. A fine effort.

Other good bowling performances were by Pete Ananin 4-28 v Southern Districts, as well as Mitch Wakeford who bowled tightly throughout the series. Mani Naboulsi also bowled well and showed great improvement.

Our leading and most consistent batsman was our "pom" **Jay O'Nien** who scored 168 runs at 33 including three scores in the 40's and one in the 30's. Though Jay failed to turn starts into big scores he was the backbone of our batting. Peter Ananin scored 60 v Georges River and Mitch Wakeford 44 v NWS in the Qualifying Final. The fact that 60 was our top score in any match is a telling statistic. Our higher grade batsmen really did not step up and win us games. That was largely left to our bowlers.

Young players Mani Naboulsi, Aaron Monro, Sumit Kumar, Musab Alam and Nigel Sandanam all showed pleasing development.

Thanks to Mitch Wakeford who did a good job in his first year as captain and was also one of our best players. Thanks to all players who played Frank Gray Shield for the Eagles this season. Special thanks to Tony Ross and Mike Wood for their support.

Ray Gentles Frank Gray Team Manager

| | FRANK G | RAY SH | IIELD | AVERAGES | | | | 2011 - 2012 | | | |
|----|----------------|--------|-------|------------|-------------|-----|------|-------------|----|-------|------|
| | | | | <u>BAT</u> | <u>TING</u> | | | | | | |
| | NAME | RUNS | INNS | NO | 50 | 100 | HS | стсн | ST | AVE | мтсн |
| J. | O'NIEN | 168 | 6 | 1 | 0 | 0 | 43 | 0 | | 33.60 | 6 |
| М. | WAKEFORD | 133 | 6 | 0 | 0 | 0 | 47 | 1 | | 22.17 | 7 |
| N. | TAYLOR | 119 | 4 | 0 | 0 | 0 | 37 | 1 | | 29.75 | 5 |
| Р. | ANANIN | 110 | 4 | 0 | 0 | 0 | 60 | 2 | | 27.50 | 6 |
| N. | ROSS | 97 | 3 | 1 | 0 | 0 | 37 | 0 | | 48.50 | 4 |
| М. | NABOULSI | 54 | 3 | 1 | 0 | 0 | 31 x | 0 | | 27.00 | 6 |
| A. | MONRO | 44 | 5 | 1 | 0 | 0 | 17 | 2 | | 11.00 | 8 |
| М. | RYAN | 43 | 6 | 0 | 0 | 0 | 21 | 1 | | 7.17 | 6 |
| В. | GREGORY | 42 | 3 | 1 | 0 | 0 | 37 x | 0 | | 21.00 | 3 |
| М. | FREEBURN | 25 | 6 | 1 | 0 | 0 | 9 | 0 | | 5.00 | 8 |
| М. | ALAM | 23 | 2 | 1 | 0 | 0 | 19 x | 0 | | 23.00 | 5 |
| S. | ALAM | 8 | 2 | 1 | 0 | 0 | 8 x | 2 | | 8.00 | 7 |
| N. | SANDANAM | 7 | 1 | 0 | 0 | 0 | 7 | 0 | | 7.00 | 5 |
| D. | KARAMEHMEDOVIC | 6 | 2 | 2 | 0 | 0 | 6 x | 0 | | - | 4 |
| C. | BRAZZELL | 5 | 1 | 0 | 0 | 0 | 5 | 0 | | 5.00 | 3 |
| J. | MAKKAR | 5 | 1 | 0 | 0 | 0 | 5 | 0 | | 5.00 | 1 |
| s. | KUMAR | 2 | 2 | 1 | 0 | 0 | 1 x | 0 | | 2.00 | 2 |
| P. | CAMILLERI | 2 | 1 | 1 | 0 | 0 | 2 x | 0 | | - | 1 |
| S. | MUJADDEDI | 0 | 1 | 0 | 0 | 0 | 0 | 0 | | 0.00 | 2 |

| [| FRANK GR | AY SHI | ELD | AV |] | | | | |
|----|----------------|--------|-------------|------------|-----|--------|------|-------|------|
| _ | | | <u>BOWL</u> | <u>ING</u> | | | | | |
| | NAME | WICK | ο | М | RUN | BEST | 5FOR | AVE | мтсн |
| s. | ALAM | 16 | 48 | 5 | 153 | 6/16 | 1 | 9.56 | 7 |
| М. | NABOULSI | 7 | 15.5 | 0 | 52 | 3/11 | | 7.43 | 6 |
| M. | WAKEFORD | 7 | 42.2 | 3 | 119 | 2/15 | | 17.00 | 7 |
| P. | ANANIN | 5 | 17 | 1 | 63 | 4 / 28 | | 12.60 | 6 |
| D. | KARAMEHMEDOVIC | 3 | 7.1 | 0 | 31 | 3/31 | | 10.33 | 4 |
| C. | BRAZZELL | 3 | 10 | 1 | 52 | 2/27 | | 17.33 | 3 |
| N. | SANDANAM | 3 | 11 | 0 | 61 | 1/7 | | 20.33 | 5 |
| N. | TAYLOR | 3 | 26 | 1 | 120 | 2/19 | | 40.00 | 5 |
| J. | O'NIEN | 3 | 27.5 | 1 | 130 | 2 / 46 | | 43.33 | 6 |
| J. | MAKKAR | 2 | 4 | 1 | 20 | 2 / 20 | | 10.00 | 1 |
| S. | KUMAR | 1 | 3 | 0 | 19 | 1 / 19 | | 19.00 | 2 |
| Р. | CAMILLERI | 1 | 4 | 0 | 24 | 1 / 24 | | 24.00 | 1 |
| B. | GREGORY | 1 | 12.4 | 0 | 47 | 1 / 15 | | 47.00 | 3 |
| M. | FREEBURN | 0 | 3 | 0 | 25 | 0 / 25 | | - | 8 |
| A. | MONRO | 0 | 2.1 | 0 | 15 | 0 / 15 | | - | 8 |
| M. | ALAM | 0 | 2 | 0 | 5 | 0/5 | | - | 5 |
| М. | RYAN | 0 | 1 | 0 | 7 | 0/7 | | - | 6 |
| N. | ROSS | 0 | 1 | 0 | 7 | 0/7 | | - | 4 |

UNDER 24 (FRANK GRAY) STATISTICS FROM 1987 - 88

| CENTURIES SCORED | | 8 | |
|-----------------------------|---------------------|--------|-----------|
| MOST RUNS IN A SERIES | B. DONALDSON | 396 | 2003 - 04 |
| MOST WICKETS IN A SERIES | B. DONALDSON | 18 | 2002 - 03 |
| | S. RANA | 18 | 2005 - 06 |
| BEST BATTING AVERAGE | C. WHITE | 98.5 | 1991 - 92 |
| BEST BOWLING AVERAGE | ASHLEY VELLA | 8.53 | 2009 - 10 |
| MOST CATCHES IN A SERIES | S. FREEBURN | 14 | 2004 - 05 |
| MOST DISMISSALS IN A SERIES | S. FREEBURN | 19 | 2004 - 05 |
| HIGHEST INDIVIDUAL SCORE | B. DONALDSON | 139x | 2004 - 05 |
| BEST BOWLING FIGURES | K. KASSIS | 8 / 36 | 1989 - 90 |

***** Batting average qualification is 2 innings and 100 runs ***** Bowling average qualification is 25 overs and 6 wickets

TEAM SCORES

| <u>HIGHEST :</u> | FOR 8 | 8/330 | v's | LANE COVE | 2010 -11 |
|------------------|-----------|---------------|-----|-------------|-----------|
| | AGAINST | 6 / 369 | v's | BEXLEY | 1996 - 97 |
| LOWEST : | FOR : | 60 | v's | STRATHFIELD | 1998 - 99 |
| | AGAINST : | 7 /45 all out | v's | EPPING | 2001 - 02 |

- BEST PARTNERSHIP FOR EACH WICKET-

WKT SCORE PARTNERSHIP

<u>OPPONENT</u> <u>SEASON</u>

| 1ST | 91 | G. SANDERS | & | M.BENSEMANN | v's | BURWOOD | 1994 - 95 |
|-------------|-----|---------------------|---|---------------------|-----|----------------|-----------|
| 2ND | 120 | M. TRELOAR | & | B. DONALDSON | v's | GEORGES RIVER | 2004 - 05 |
| 3RD | 150 | I. COWAN | & | B. DONALDSON | v's | EPPING | 2003 - 04 |
| 4TH | 127 | B. DONALDSON | & | B. TRELOAR | v's | STHN DISTRICTS | 2003 - 04 |
| 5 TH | 151 | G. WESTERBERG | & | G. KASSIS | v's | BAULKHAM HILLS | 1988 - 89 |
| 6TH | 118 | B. TRELOAR | & | S. RANA | v's | ROSEVILLE | 2004 - 05 |
| 7 TH | 85* | S. SARINA | & | C. WHITE | v's | BURWOOD | 1991 - 92 |
| 8TH | 62 | S. FREEBURN | & | T. PALMER | v's | CANT-BEXLEY | 1999 - 00 |
| 9TH | 56 | S. ROY | & | M. MITCHELL | v's | HILLS SHIRE. | 1996 - 97 |
| 10TH | 61 | G. BIRT | & | J. NOVOSEL | v's | HILLS SHIRE. | 1998 - 99 |
| | | | | | | | |

UNDER 24 (FRANK GRAY) STATISTICS FROM 1987 - 88

WIN / LOSS RATIO AGAINST ALL OPPONENTS

| OPPONENT | GAMES | FIRST | INNS | DRAW | N TIED |
|--------------------|------------|-------|-----------|--------|---------------|
| | PLAYED | WIN | LOSS | | |
| BAULKHAM HILLS }} | 7 | 3 | 3 | 1 | 0 |
| HILLS SHIRE | 3 | 1 | 2 | 0 | 0 |
| BEXLEY }} | 7 | 4 | 3 | 0 | 0 |
| CANTERBURY-BEXLEY | 3 | 1 | 1 | 1 | 0 |
| BURWOOD | 17 | 8 | 9 | 0 | 0 |
| CANTERBURY }} | 5 | 1 | 4 | 0 | 0 |
| GEORGES RIVER | 7 | 6 | 1 | 0 | 0 |
| EPPING | 7 | 4 | 2 | 1 | 0 |
| LANE COVE | 8 | 1 | 7 | 0 | 0 |
| LINDFIELD | 6 | 3 | 2 | 1 | 0 |
| MACQUARIE UNI | 10 | 6 | 3 | 1 | 0 |
| PENNANT HILLS | 8 | 6 | 2 | 0 | 0 |
| ROSEVILLE | 11 | 8 | 1 | 2 | 0 |
| STRATHFIELD | 19 | 5 | 11 | 3 | 0 |
| WARRINGAH | 10 | 2 | 6 | 2 | 0 |
| WENTWORTHVILLE }} | 4 | 3 | 1 | 0 | 0 |
| HOLROYD HILLS | 8 | 2 | 6 | 0 | 0 |
| BLACKTOWN | 5 | 1 | 4 | 0 | 0 |
| SOUTH SYDNEY | 8 | 4 | 4 | 0 | 0 |
| SOUTHERN DISTRICTS | 7 | 5 | 1 | 1 | 0 |
| NTH WEST SYDNEY | 4 | 2 | 0 | 2 | 0 |
| TOTALS | 164 | 74 | 73 | 13 | 0 |
| SUMMARY : | TOTAL PLA | YED | 164 | | |
| | TOTAL WO | N | 76 | 45.1% | /0 |
| | TOTAL LOS | бТТ | 73 | 44.5% | /0 |
| | DRAWN / TI | ED | 13 | 7.9% | /0 |
| QUARTER FINALS | PLAYED | 7 | WON | 3 | LOST |
| | | | WINNING 1 | DRAW 0 | LOSING DRAW 1 |
| <u>SEMI FINALS</u> | PLAYED | 6 | WON | 3 | LOST |
| | | | WINNING 1 | DRAW 0 | LOSING DRAW 0 |
| <u>FINALS</u> | PLAYED | 3 | WON | | LOST |
| | | | WINNING 1 | DRAW 0 | LOSING DRAW 0 |

SYDNEY MASTERS OVER 40'S SCORES AND RESULTS 2011 - 12

| ROUND | <u>OPPONENT</u> | <u>SCORES</u> | | <u>RESULT</u> |
|----------------------------------|-----------------------|--------------------------------------|-----------------|--------------------|
| 1 | LINDFIELD LEOPARDS | AUBURN LINDFIELD LEOPARDS | - | DRAW |
| 2 | OLD IGNATIANS | AUBURN OLD IGNATIANS | - | WON ON FORFEIT |
| 3 | NWSH CYCLONES | AUBURN NWSH CYCLONES | 7/98 6/95 | Won First Innings |
| 4 | KENTHURST UPPER HILLS | AUBURN KENTHURST UPPER HILLS | 2/85 10/82 | Won First Innings |
| 5 | CRICKETERS CLUB NSW | AUBURN CRICKETERS CLUB NSW | 9/260 0/20 | DRAW |
| 6 | COLLAROY PLATEAU | AUBURN COLLAROY PLATEAU | 9/133 6/115 | Won First Innings |
| 7 | WARRINGAH | AUBURN WARRINGAH | 8/220 10/114 | Won First Innings |
| 8 | LANE COVE WHITE | AUBURN LANE COVE WHITE | - | WON ON FORFEIT |
| 9 | PARRA GOLDEN OLDIES | AUBURN PARRA GOLDEN OLDIES | - | DRAW |
| 10 | MOSMAN | AUBURN MOSMAN | 10/92 4/93 | Lost First Innings |
| 11 | SRI LANKA LIONS | AUBURN SRI LANKA LIONS | 8/211 10/139 | Won First Innings |
| 10 11 12 13 | NWSH HURRICANES | AUBURN NWSH HURRICANES | 9/171 10/63 | Won First Innings |
| 13 | LINDFIELD LEOPARDS | AUBURN LINDFIELD LEOPARDS | 7/70 8/62 | Won First Innings |

SYDNEY MASTERS COMPETITION Auburn Eagles Masters Over 40's Season 2011/12 Season Summary



Commencing in its inaugural season, the Auburn Eagles entered a side into the well established competition. An initial squad of 27 was gathered. By seasons end, the final number reached a mammoth 44 players. GENERAL RULES Batsmen must retire at 40 and may only return once all batsmen are out. Bowlers can bowl a maximum of 9 overs, less for reduced over matches. Team points are awarded at the conclusion of each match using a combination of points via the following system:-Forfeit – 40 points, Win – 20 points. Draw/Washout – 15 points. Runs – 0.05 points per run. Wickets – 1

Win – 20 points, Draw/Washout – 15 points, Runs – 0.05 points per run, Wickets – 1 point per wicket, Bonus Points for Team Batting 2^{nd} – Scoring runs within 50% of maximum overs 5 Bonus points, 60% 4 points, 70% 3 points, 80% 2 points.

ROUND 1 v Lindfield DRAW Match Washed Out (15 Point) Equal 1st position

ROUND 2 v Old Ignatians FORFEIT (40 Points) Outright 1st position

ROUND 3 v NWS Cyclones WON (34.9 Points) Outright 1st position (Eagles 8 for 98 from 22 overs V Cyclones 5 for 95 from 40 overs). A lop sided match which was always in the Eagles favour with both bat and ball. Fielding 1st, we restricted the opposition to an extremely slow start keeping them to 4 / 38 after 20 overs. The Eagles to chase a mediocre total. The total was smashed apart quickly and the match was won convincingly in the 22nd over. **HIGHLIGHTS** – Wilkinson 42* (Retired), Bastow 3/12, Thomas 1/2

ROUND 4 v Kenthurst Upper Hills WON (39.25 Points) 2nd Position

(Eagles 2 for 85 from 11 overs V Kenthurst 10 for 82 from 27 Overs) A one sided affair as Auburn dominated with bat and ball once again. The opposition limped to be 7 / 54 after 20 overs ending with a score of 82 runs. 6 players not required to bat as the match was over after 11 overs.

HIGHLIGHTS – Wilkinson 42*(Retired), Wicks – 21*, Sullivan 3/20, Holmes – 3/24, Wicks – 2/5

ROUND 5 v Cricketers Club of NSW DRAW (Rain Affected) (28 Points) 2nd Position

(Eagles 9 for 260 from 40 overs V CCNSW 0 for 19 from 4 overs)7 players reached double figures ensuring a massive total to defend. Unfortunately, after only 4 overs bowled from the Eagles, rain stopped play. Ending the match in a draw was disappointing result.

HIGHLIGHTS – Ross – 53* (Retired), Bastow – 49* (Retired), O'Neill – 37, Wildman – 27, Ledwidge 21

ROUND 6 v Collaroy Plateau WON (Reduced to 23 overs max per side) (32.65 Points) (Eagles 9 for 133 from 23 overs V Collaroy 6 for 115 from 23 overs) Outright 1st position

Due to rain, this match was reduced to 23 overs. We batted 1^{st} and were 4/49 after 10 overs and 6/110 after 20. With the match up for grabs in the 18^{th} over, Collaroy blocked it out for the last 5 overs. A cruisy victory in the end for the Eagles.

HIGHLIGHTS Thomas 32, Ledwidge 25, Wicks 19, Wilton 3/34, Wicks 2/4

ROUND 7 v Warringah WON (41 Points) Outright 1^{st} position (Eagles 8-220 from 40 overs V Warringah 10-114 from 32 overs) Batted 1^{st} and 6 players scored double figures. At 3/108 after 20 overs, the match was set up nicely. With a massive target to chase, after 20 overs, Eagles were in control with Warringah at 3/63. A massive win by 106 runs.

HIGHLIGHTS – Barbon 53* Retired, Hardy 41* Retired, Ledwidge 38, Bastow 26, Dowling 30, Wilton 3/16, Barbon 3/16, Hardy 2/20, Bastow 2/26

ROUND 8 v Lane Cove White FORFEIT (40 Points) Outright 1st position

ROUND 9 v Parramatta Golden Oldies DRAW Match Washed Out (15 Points) Outright 1st position

ROUND 10 v Mosman LOST (8.6 Points) 2nd position (Eagles 10 for 92 from 35 overs V Mosman 4 for 93 from 15 overs) Batted 1st and were 3/66 after 20 overs but all out for 92. We lost 6 wickets for 8 runs with 1 bowler taking 6/18. Mosman won the match with 1 player dominated by scoring 42 from only 10 scoring shots. Our one and only loss costing us the competition.

HIGHLIGHTS – Wilkinson – 26, O'Neill – 24, Sullivan – 3/28

ROUND 11 v Sri Lankan Lions WON (40.55 Points) 2^{nd} position (Eagles 8 for 211 from 40 overs V Lions 10 for 139 from 36 overs) Lost the toss and batted 1^{st} . At 0/125 after 20 overs, saw 7 Batsmen hitting double figures. The Lions struggled to be 5/82 after 20 overs. The Eagles batted the Lions out of the game and backed it up with the ball. Solid win against the benchmark team of the competition. HIGHLIGHTS – Ross 45*, Wilkinson 44*, Bastow 27, Wicks 26, Wilton 24, Holmes 3/37, Bastow 2/19

ROUND 12 v NWS Hurricanes WON (41.55 Points) 2nd position (Eagles 9 for 171 from 40 overs V Hurricanes 10 for 63 from 28 overs) Batting 1st once again seen the Eagles at 3/93 after 20 overs. 8 batsmen scoring double figures. The Hurricanes were never in it as they slumped to 6/41 after 20 overs. Another dominating performance. HIGHLIGHTS – Bastow 34, Hardy 34, Wilkinson 26, Barbon 21, Bastow 4/22, Barbon 3/11, Panecasio 3/16

ROUND 13 v Linfield Leopards – T20 Match WON (10 Points) 2^{nd} position (Eagles 7 for 70 from 20 Overs V Lindfield Leopards 9 for 62 from 20 overs) Losing the toss and fielding 1^{st} , we had them at 5/29 after 10 overs with none of the top 6 scoring double figures and only scoring 62 runs. In huge trouble early after being 4/22 after 10 overs, we managed to scrape home and win with 1 over to spare. A nail biter with 7 Eagles batsmen hitting single figures. HIGHLIGHTS – O'Neill 20* Retired, Bastow 14, Thomas 3/12, Ross 2/5, Dowling – 1/2

COMPETITION FINAL POSITIONS

1st Mosman 380.55 2nd Auburn Eagles 373.50 3rd Mac. Uni 345.25 4th Sri Lankan Lions 335.65

PLAYER PROFILES

PETER BASTOW (Captain) (Total Season Runs 174) (Total Season Wickets 13) I was delighted to lead a new Eagles squad. Sneaky Pete led the side with 9 completely different teams. The Eagles lead the competition for the majority of the season. A courageous effort from a fantastic team in just our 1st year of the competition. Looking forward to another crack at the title in the upcoming 2012/13 season. HIGHLIGHTS Batting Round 5 49* v CCNSW, Round 7 26 v Warringah, Round 11 27 v Lions, Round 12 34 v Cyclones Bowling Round 12 4/22 v NWS Cyclones, Round 3 3/12 v NWS Cyclones

RAOUL BARBON (Vice Captain) 5 Matches (Total Season Runs 93) (Total Season Wickets 9)

A.K.A Growler, and The Hitman. Respected all-rounder with a great attitude Always gives 100% and would be 1^{st} picked in any side on guts alone. Unfortunately, Growler missed several matches whilst on holidays overseas. HIGHLIGHTS Batting Round 7 53* v Warringah. Bowling Round 12 3/11 v NWS Hurricanes

TONY ROSS – 7 Matches (Total Season Runs 125) (Total Season Wickets 2) Rossy finally broke the clubs batting record which was set at a massive 7335 runs. Congratulations Tony !! Rossy knows how to win and apparently doesn't mind a few quiet beverages on a Saturday night. HIGHLIGHTS Batting Round 5 53* v CCNSW, Round 11 45* v Lions Bowling Round 13 2/5 v Lindfield

CHRIS WILKINSON 7 Matches (Total Season Runs 209) (Did Not Bowl) An ex-clubman returning to duty, proving his value with the bat, outscoring all players in the team. He has much more ability than he would like to admit. A great pair of hands, whether keeping or in the field. HIGHLIGHTS Batting Round 3 42* v Cyclones, Round 4 42* v CCNSW, Round 11 44* v Sri Lankan Lions

DENIS LEDWIDGE 7 Matches (Total Season Runs 103) (Did Not Bowl) A new player to the Eagles, reaching the top 5 batters. A captains dream and a true team player. A self confessed social network junky. Big D is also the proud owner of the worlds largest calves. HIGHLIGHT Batting Round 7 38 v Warringah

DARREN THOMAS 6 Matches (Total Season Runs 53) (Total Season Wickets 5) New to the Eagles nest, he commenced as an unknown quantity. Injured himself during a bowling spell early in the season. Showed himself to be quite a handy all-round cricketer. Loves a few Tooheys Extra Dry after stumps and enjoys pulling out of matches as late as possible on a Sunday morning/afternoon. HIGHLIGHTS Batting Round 6 32 v Collaroy Plateau Bowling Round 13 3/12 v Lindfield Leopards

JEFF O'CONNOR 5 Matches (Total Season Runs 48) (Did Not Bowl) Wood Duck, a keeper /batsman who can also bowl leg spin. Contributed with 3 consecutive innings of double figures. Woody was one of the most reliable members of the squad and was a pleasure to have in the team. HIGHLIGHTS Batting Round 11 15 v Collaroy Plateau Round 12 15 v NWS Hurricanes

COLIN MONRO 5 Matches (Total Season Runs 4) (Total Season Wickets 0) Col is one of the fastest players in the field. Another of the most reliable members of the squad assists wherever required. Col is well respected throughout the club. A complete privilege to have in the side. HIGHLIGHTS Batting Round 3 4* v NWS Cyclones Bowling Round 4 0/18 v Kenthurst Upper Hills

PAUL SULLIVAN 4 Matches (Total Season Runs 12) (Total Season Wickets) When Sully did play, his class and the game came alive as he performed with the ball. An easy selection every match he was available. Certainly one of the top 3 players in the squad. Mosman awaits you for 2012/13. HIGHLIGHTS Batting Round 3 11* v Cyclones Bowling Round 4 3/20 v Kenthurst, Round 10 3/28 v Mosman

CHRISTIAN O'NEILL 4 Matches (Total Season Runs 81) (Total Season Wickets 1) Slugga was out 1^{st} ball of the season. Redeemed himself by scoring 20+ in his next 3 innings. A quality batsman to watch. However, not the biggest fan of the short ball. Hopefully he will play more matches in 2012/13. HIGHLIGHTS Batting Round 5 11* v NWS Cyclones, Round 10 v Mosman Bowling Round 13 1/6 v Lindfield Leopards

MICHAEL HOLMES 4 Matches (Total Season Runs 12) (Total Season Wickets 6) Holmesy showed true grit taking 3 wickets in 2 seperate matches saw him emerge as a frontline bowler. A pleasure to have in the side. It would be fantastic to have him backing up again in 2012/13. HIGHLIGHTS Batting Round 6 9 v Collaroy, Bowling Round 4 – 3/24 v Kenthurst, Round 11 3/37 v Lions

MARC ROUILLON 4 Matches (Total Season Runs 17) (Total Season Wickets 0) Roolos is a great clubman and always willing to do whatever it takes to win. He has a great set of hands and pulled off 1 of the best catches of the season. Fingers crossed he can play on a more regular basis in 2012/13. SEASON HIGHLIGHTS Batting Round 5 7 v Cricketers Club of NSW Bowling Round 13 - 0/7 v Lindfield.

SANJIV SATHIA 3 Matches (Total Season Runs 22) Sanjiv had a few chances with the bat but found himself on the receiving end of a few suspicious LBW decisions including a 21 ball Duck. A dry 2012/13 could see Sanjiv play a larger proportion of the competition. HIGHLIGHT Batting Round 7 12 v Warringah

JASON WILTON 3 Matches (Total Season Runs 37) (Total Season Wickets 7) Jason is a talented all round cricketer and had a mixed season. Wilton knows how to keep the troops happy with his great selection of afternoon teas. Certainly a welcomed talent at the Eagles nest. HIGHLIGHTS Batting Round 11 24 v Sri Lankan Lions Bowling Round 6 3/34 v Collaroy, Round 7 3/16 v Warringah

JASON DOWLING 3 Matches (Total Season Runs 39) (Total Season Wickets 2) J.D is one of the quickest bowlers and still sends down plenty of sharp deliveries. Showed he can be handy with the bat also. J.D is a walk up start and it would be great if he can be a regular player for season 2012/13. HIGHLIGHTS Batting Round 7 30 v Warringah Bowling Round 13 1/2 v Lindfield Leopards.

BRAD WICKS 3 Matches (Total Season Runs 39) (Total season Wickets 2) Wicksy is a quality all-rounder and a pleasure to watch. A full season could see him as contender to take out the top honours. Hopefully he can come back next season for a bigger and better season. HIGHLIGHTS Batting Round $4 - 21^*$ v Kenthurst, Round 11 26 v Lions Bowling Round 4 2/5 v Kenthurst, Round 6 2/4 v Collaroy Plateau

TONY PANECASIO 3 Matches (Total Season Runs 23) (Total Season Wickets 4) Tony would give an arm or a leg to play in any match. A class left hand bowler with many strings to his bow. Would be the highest wicket takers if he could play a full season. The Eagles welcome T.P back for 2012/13. HIGHLIGHTS Batting Round 11 - 12 v Mosman Bowling Round 12 - 3/16 v NWS Hurricanes

BRIAN McCARRON 3 Matches (Total Season Runs 14) (Did Not Bowl) Brian is a fit man for his age and made the gully position his own taking 2 magnificent catches. Brian totally enjoyed the match reports, especially if his mate Rossy got any "Special Mentions" HIGHLIGHT Batting Round 5-8 v Cricketers Club of NSW

Thank you to the following players (2 Matches) Craig Wildman Jason Hardy David Wilkinson Jason Bell (1 Match) Gary Bowyer Michael Sullivan Andrew Loveridge Johnny Sultan George Kassis Aaron Monro Also, a Huge Thankyou to the following players who did not play a match but agreed to be part of the team Ray Gentles Mark Cotter Scott Philipson Mike Potter Cameron Wheatley Jason Jewis, Nathan Willoughby Paul Marchesi Phil Reardon Lee Morris Steve Carmody Steve Briffa, Andrew Jamieson Dave Richardson Craig Davidson.

FINAL WORD

I must thank a few key people for their continued support throughout the whole season.

MARIE DEMARIA Marie volunteered so much of her own time to support the team and manage most of the administration tasks. She prepared afternoon tea, served customers, looked after Ned's Kitchen, collecting team payments. She liaised with the club regarding deposits into the clubs account and keeping them well informed of all cash transactions. Marie made it much easier for all players to get on with the game each match we played. Thankyou very much Marie. Your hard work with your own spare time does not go unnoticed and I appreciate your continued support of the Auburn Cricket Club and my personal cricket.

MIKE WOOD I would like to show my appreciation to Mike for helping out at home games on a Sunday and being accessible throughout the season for advice on various matters. Considered as the glue that keeps the club together and the best clubman any club could ever hope to have. I really appreciate your assistance Mike.

PETER ABBOUD Pete is the Guru when it comes to the covers. He has more experience in that area than anyone associated with the club. He kept me informed with local weather and possible washouts. This assisted me to inform all players/officials with any updates that were required on a dreary Sunday morning. Pete made my life much easier with the work that he did all season. Thanks Pete, much appreciated.

| | SYDNEY | MA | STER | RS | U/4 | 0'S | 201 | 11 - 201 |)11 - 2012 | | | |
|----|-----------|-------------|-------------|-----------|-----------|------------|-------------|-------------|------------|-------|------|--|
| | | | BAT7 | CING | Ĭ | | | | | | | |
| | NAME | <u>RUNS</u> | <u>INNS</u> | <u>NO</u> | <u>50</u> | <u>100</u> | HS | <u>СТСН</u> | <u>ST</u> | AVE | мтсн | |
| C. | WILKINSON | 209 | 7 | 3 | 0 | 0 | 44 x | 6 | 1 | 52.25 | 8 | |
| Р. | BASTOW | 174 | 9 | 2 | 0 | 0 | 49 x | 2 | 1 | 24.86 | 10 | |
| т. | ROSS | 125 | 6 | 2 | 1 | 0 | 53 x | - | | 31.25 | 8 | |
| D. | LEDWIDGE | 103 | 7 | 0 | 0 | 0 | 38 | 2 | | 14.71 | 8 | |
| R. | BARBON | 93 | 4 | 2 | 1 | 0 | 53 x | 2 | 3 | 46.50 | 5 | |
| C. | O'NEILL | 81 | 4 | 1 | 0 | 0 | 37 | 1 | | 27.00 | 4 | |
| J. | HARDY | 75 | 2 | 1 | 0 | 0 | 41 x | 1 | | 75.00 | 3 | |
| К. | WICKS | 66 | 3 | 1 | 0 | 0 | 26 | 1 | | 33.00 | 3 | |
| D. | THOMAS | 53 | 5 | 1 | 0 | 0 | 32 | 1 | | 13.25 | 7 | |
| J. | DOWLING | 39 | 3 | 1 | 0 | 0 | 30 | 1 | | 19.50 | 4 | |
| J. | WILTON | 37 | 3 | 0 | 0 | 0 | 24 | - | | 12.33 | 3 | |
| J. | O'CONNOR | 33 | 4 | 1 | 0 | 0 | 15 | - | | 11.00 | 4 | |
| C. | WILDMAN | 28 | 2 | 1 | 0 | 0 | 27 | 1 | | 28.00 | 2 | |
| т. | PANECASIO | 23 | 3 | 0 | 0 | 0 | 12 | 1 | | 7.67 | 3 | |
| s. | SATHIAH | 23 | 4 | 0 | 0 | 0 | 12 | - | | 5.75 | 5 | |
| М. | ROUILLON | 17 | 4 | 2 | 0 | 0 | 7 | 1 | | 8.50 | 4 | |
| G. | KASSIS | 16 | 1 | 0 | 0 | 0 | 16 | - | | 16.00 | 1 | |
| G. | BOWER | 15 | 1 | 0 | 0 | 0 | 15 | - | | 15.00 | 2 | |
| B. | McCARRON | 14 | 2 | 0 | 0 | 0 | 8 | 1 | | 7.00 | 3 | |
| P. | SULLIVAN | 12 | 3 | 2 | 0 | 0 | 11 x | 1 | | 12.00 | 4 | |
| М. | HOLMES | 12 | 3 | 0 | 0 | 0 | 9 | 3 | | 4.00 | 5 | |
| D. | WILKINSON | 9 | 2 | 0 | 0 | 0 | 9 | - | | 4.50 | 2 | |
| J. | BELL | 4 | 2 | 0 | 0 | 0 | 4 | - | | 2.00 | 2 | |
| C. | MONRO | 4 | 4 | 2 | 0 | 0 | 4 x | - | | 2.00 | 5 | |
| А. | LOVERIDGE | 3 | 1 | 0 | 0 | 0 | 3 | - | | 3.00 | 1 | |
| M. | SULLIVAN | 3 | 1 | 0 | 0 | 0 | 3 | - | | 3.00 | 1 | |
| J. | SULTAN | 2 | 1 | 0 | 0 | 0 | 2 | - | | 2.00 | 1 | |

Γ

| SYDNEY | MAST | ERS | U/4 | 0'S | 201 | 1 - 2012 | 2 | |
|--------------|------|----------|-----|-----|------|----------|-------|------|
| | | BOW | | | | | | 1 |
| NAME | WICK | <u>0</u> | M | RUN | BEST | 5FOR | AVE | MTCH |
| P. BASTOW | 13 | 50.3 | 8 | 167 | 4/22 | - | 12.85 | 10 |
| R. BARBON | 9 | 25.5 | 4 | 78 | 3/11 | - | 8.67 | 5 |
| J. WILTON | 7 | 16 | 2 | 66 | 3/16 | - | 9.43 | 3 |
| P. SULLIVAN | 7 | 27 | 2 | 90 | 3/20 | - | 12.86 | 4 |
| M. HOLMES | 6 | 14 | 3 | 82 | 3/24 | - | 13.67 | 5 |
| D. THOMAS | 5 | 12 | 3 | 31 | 3/12 | - | 6.20 | 7 |
| K. WICKS | 4 | 4 | 0 | 9 | 2/4 | - | 2.25 | 3 |
| T. PANECASIO | 4 | 19.5 | 3 | 43 | 3/16 | - | 10.75 | 3 |
| T. ROSS | 2 | 9 | 1 | 21 | 2/5 | - | 10.50 | 8 |
| J. HARDY | 2 | 11 | 1 | 28 | 2/20 | - | 14.00 | 3 |
| J. DOWLING | 2 | 19 | 3 | 57 | 1/2 | - | 28.50 | 4 |
| C. O'NEILL | 1 | 8 | 1 | 20 | 1/6 | - | 20.00 | 4 |
| M. SULLIVAN | 0 | 2 | 0 | 5 | 0/5 | - | NA | 1 |
| M. ROUILLON | 0 | 1 | 0 | 7 | 0/7 | - | NA | 4 |
| C. WILDMAN | 0 | 3 | 0 | 15 | 0/15 | - | NA | 2 |
| C. MONRO | 0 | 4 | 0 | 18 | 0/18 | - | NA | 5 |

-2011/2012 Juniors Annual Report-

The Auburn District Cricket Club can take pride in the development of some amazing young talent in the new Junior Division. In addition, the Junior Division put in many hours into the In2Cricket program both during the season and in winter In2Cricket. The Auburn club management wants it known that everyone associated with the Junior teams including the players, coaches, managers that the entire club is immensely proud of both Junior teams.

Overall the season was an enjoyable if frustrating season with the number of wash outs and limiting the amount of cricket we played. However it was also a season of mixed successes. Congratulations to the Under 14's who had a great season, being the Minor Premiers and making the Grand Final where they played well did not win. The Under 15's had another tough year with players missing for long periods, playing without a full team and missed opportunities resulting in an enjoyable but frustrating season.

Individual Performances

The season also produced some outstanding individual performances with three players format the 14's achieving significant individual milestones.

In round 4 Mason Naboulsi scored 162 runs and took 10/11 in the match against Hills Barbarians and in round 6 took 6/10 against AKA Crusaders. More has been said about Mason's amazing feats in the Secretary's Report.

In round 3 Michael Patti took 5/7 against Seven Hills-Toongabbie RSL; and

In round 11 Simon Monro scored 100 n.o. against Hills Barbarians.

These are outstanding efforts and the boys are to be congratulated.

Overall the individual statistics for each of the teams are detailed in the tables below:

| | Unde | r 14's | | | |
|--|--|---|---|---|---------------------------------------|
| Batsman | Innings | Not out | High Score | Runs | Average |
| Naboulsi, Mason | 13 | 2 | 162 | 494 | 44.9 |
| Monro, Simon C | 11 | 4 | 100 | 239 | 34.1 |
| Hughes, Jayden | 13 | 3 | 65 | 216 | 21.6 |
| Hughes, Lachlan | 9 | 2 | 33 | 107 | 15.3 |
| Monro, Matthew L | 9 | 0 | 27 | 106 | 11.8 |
| Rana, Aurangzeb | 8 | 3 | 39 | 100 | 20.0 |
| Patti, Michael | 11 | 1 | 15 | 55 | 5.5 |
| Senthilnathan, Michael | 9 | 0 | 15 | 50 | 5.6 |
| Mahmood, Zahab | 7 | 2 | 13 | 28 | 5.6 |
| Khan, Muhammad Nofil | 3 | 0 | 9 | 14 | 4.7 |
| Thommadura, Shayne | 7 | 5 | 4 | 11 | 5.5 |
| Qureshi, Ahmad M | 2 | 0 | 5 | 5 | 2.5 |
| Qian, Kevin | 1 | 0 | 4 | 4 | 4.0 |
| Muhammad, Samir | 2 | 0 | 3 | 3 | 1.5 |
| Bowler | Overs | Wickets | Runs | Average | Catche |
| | | | | - | |
| Naboulsi, Mason | 93.3 | 39 | 122 | 3.1 | 6 |
| Naboulsi, Mason Senthilnathan, Michael | 93.3 78 | 39 22 | 122 157 | 3.1 7.1 | 6 3 |
| Senthilnathan, Michael | | | | | |
| | 78 | 22 | 157 | 7.1 | 3 |
| Senthilnathan, Michael Patti, Michael | 78 46 | 22 15 | 157 113 | 7.1 7.5 | 3 3 |
| Senthilnathan, Michael Patti, Michael Hughes, Jayden Monro, Matthew L | 78 46 64 | 22 15 11 | 157 113 202 | 7.1 7.5 18.4 | 3 3 4 |
| Senthilnathan, Michael Patti, Michael Hughes, Jayden | 78 46 64 47.2 | 22 15 11 10 | 157 113 202 104 | 7.1 7.5 18.4 10.4 | 3 3 4 |
| Senthilnathan, Michael Patti, Michael Hughes, Jayden Monro, Matthew L Thommadura, Shayne | 78 46 64 47.2 18 | 22 15 11 10 9 | 157 113 202 104 26 | 7.1 7.5 18.4 10.4 2.9 | 3 3 4 7 |
| Senthilnathan, Michael Patti, Michael Hughes, Jayden Monro, Matthew L Thommadura, Shayne Hughes, Lachlan | 78 46 64 47.2 18 51 | 22 15 11 10 9 7 | 157 113 202 104 26 136 | 7.1 7.5 18.4 10.4 2.9 19.4 | 3 3 4 7 6 |
| Senthilnathan, Michael Patti, Michael Hughes, Jayden Monro, Matthew L Thommadura, Shayne Hughes, Lachlan Khan, Muhammad Nofil | 78 46 64 47.2 18 51 17 | 22 15 11 10 9 7 5 | 157 113 202 104 26 136 63 | 7.1 7.5 18.4 10.4 2.9 19.4 12.6 | 3 3 4 7 6 2 |
| Senthilnathan, Michael Patti, Michael Hughes, Jayden Monro, Matthew L Thommadura, Shayne Hughes, Lachlan Khan, Muhammad Nofil Rana, Aurangzeb | 78 46 64 47.2 18 51 17 23.4 3 2 | 22 15 11 10 9 7 5 3 | 157 113 202 104 26 136 63 64 | 7.1 7.5 18.4 10.4 2.9 19.4 12.6 21.3 | 3 3 4 7 6 2 3 |
| Senthilnathan, Michael Patti, Michael Hughes, Jayden Monro, Matthew L Thommadura, Shayne Hughes, Lachlan Khan, Muhammad Nofil Rana, Aurangzeb Monro, Simon C | 78 46 64 47.2 18 51 17 23.4 3 | 22 15 11 10 9 7 5 3 1 | 157 113 202 104 26 136 63 64 12 | 7.1 7.5 18.4 10.4 2.9 19.4 12.6 21.3 | 3 3 4 7 6 2 3 10 |

Under 14's

| _ | | | Highest | _ | |
|--------------------|---------|---------|---------|---------|---------|
| Batsman | Innings | Not out | Score | Runs | Average |
| Khan, Muhammad Ali | 7 | 3 | 67 | 238 | 59.5 |
| Chaudhry, Zohaib | 11 | 1 | 64 | 177 | 17.7 |
| Chattha, Muhammad | 11 | 0 | 40 | 151 | 13.7 |
| Haris, Hizam | 12 | 0 | 32 | 127 | 10.6 |
| Alam, Ishraq | 11 | 1 | 34 | 94 | 9.4 |
| Perry, James | 11 | 2 | 27 | 91 | 10.1 |
| Mohammed, Musab | 7 | 0 | 27 | 62 | 8.9 |
| Burton, Aidan | 9 | 0 | 19 | 44 | 4.9 |
| Youssef, Ibrahim | 10 | 4 | 12 | 31 | 5.2 |
| Tariq, Mohammad T | 9 | 3 | 4 | 11 | 1.8 |
| Sandanam, Joseph | 8 | 1 | 4 | 8 | 1.1 |
| Bowler | Overs | Wickets | Runs | Average | |
| Chaudhry, Zohaib | 56.1 | 14 | 150 | 10.7 | |
| Chattha, Muhammad | 56 | 14 | 163 | 11.6 | |
| Mohammed, Musab | 49 | 11 | 148 | 13.5 | |
| Perry, James | 50 | 9 | 123 | 13.7 | |
| Youssef, Ibrahim | 48 | 8 | 195 | 24.4 | |
| Haris, Hizam | 48 | 6 | 197 | 32.8 | |
| Burton, Aidan | 12.3 | 4 | 54 | 13.5 | |
| Sandanam, Joseph | 12 | 3 | 37 | 12.3 | |
| Khan, Muhammad Ali | 25 | 3 | 60 | 20.0 | |
| | 2 | 1 | 3 | 3.0 | |
| Alam, Ishraq | 3 | 1 | - | | |
| Alam, Ishraq | 3 5 | 1 | 19 | 19.0 | |
| | | | - | 19.0 | |

Under 15's

No. of catches not available.

As well we ran a successful Milo In2Cricket program during the summer months and as this is being written we are in the middle of another highly successful winter program with hopes of being able to build more teams next season.

2011 - 2012 SEASON SUMMARY ALL GRADES

| NAME | TOTAL | RUN 1ST | RUN 2ND | RUN 3RD | RUN 4TH | <u>RUN</u> 5TH | INN | NO | <u>50</u> | <u>100</u> | HS | CTCH | AVE | MTCH |
|-------------------|-------|------------|-------------|------------|------------|-------------------|---------|----|-----------|------------|-------------------|------|----------------|------|
| | | 151 | <u>211D</u> | <u>3ND</u> | 7111 | 5111 | | | | | | | | |
| S. COOK | 461 | - | 69 | 392 | - | - | 10 | 1 | 1 | 2 | 115 | 7 | 51.22 | 10 |
| S. GITTE | 435 | 9 | 426 | - | - | - | 14 | 4 | 5 | 0 | 97 x | 3 | 43.50 | 15 |
| T. ROSS | 353 | - | 7 | 124 | 196 | 26 | 12 | 2 | 1 | 1 | 123 | 3 | 35.30 | 14 |
| J. O'NIEN | 328 | 300 | 28 | - | - | - | 17 | 1 | 2 | 0 | 65 | 6 | 20.50 | 15 |
| S. KUMAR | 290 | - | 7 | 79 | 28 | 176 | 12 | 2 | 2 | 0 | 84 | 8 | 29.00 | 11 |
| P. ABBOUD | 286 | - | - | - | 0 | 286 | 17 | 1 | 0 | 0 | 45 x | 4 | 17.88 | 18 |
| B. DONALDSON | 282 | 282 | - | - | - | - | 15 | 3 | 0 | 0 | 48 x | 12 | 23.50 | 16 |
| N. TAYLOR | 268 | 268 | - | - | - | - | 16 | 1 | 1 | 0 | 71 | 11 | 17.87 | 15 |
| N. ROSS | 263 | _ | 21 | 242 | - | - | 8 | 2 | 2 | 0 | 91 | 3 | 43.83 | 7 |
| G. COWAN | 258 | - | 141 | 117 | - | - | 5 | 2 | 2 | 1 | 101 x | 1 | 86.00 | 5 |
| I. COWAN | 257 | 257 | _ | _ | _ | - | 15 | 2 | 1 | 0 | 88 x | 7 | 19.77 | 14 |
| G. SANDERS | 244 | - | _ | - | 244 | - | 13 | 0 | 1 | 0 | 52 | 2 | 18.77 | 12 |
| K. SINGH | 222 | _ | _ | _ | 218 | 4 | 12 | 2 | 2 | 0 | 93 | 2 | 22.20 | 10 |
| R. BARBON | 216 | 216 | - | - | - | - | 12 | 4 | 1 | 0 | 51 x | 6 | 30.86 | 10 |
| P. BASTOW | 210 | - 210 | 75 | 71 | 60 | - | 11 | 3 | 1 | 0 | 66 | 3 | 25.75 | 14 |
| J. NOVOSEL | 200 | - | 171 | 31 | | - | 11 | 1 | 1 | 0 | 81 | 4 | 20.20 | 13 |
| G. WHEATLEY | 194 | 0 | 47 | 147 | - | - | 10 | 2 | 0 | 0 | 47 x | 18 | 20.20 | 10 |
| A. BAJI | 194 | - | - 47 | - | 47 | 143 | 8 | | 0 | 0 | 47 x 71 | 3 | 24.25 23.75 | 8 |
| D. BURTON | 190 | - | - | 186 | - 47 | - | 0 12 | 3 | | 0 | 50 x | 7 | 20.67 | 12 |
| A. AFTAB | 185 | | | | - 17 | | | | 1 | 0 | | 6 | 12.33 | |
| | | - | - | - | | 168 | 16 | 1 | 0 | | 35 | | | 18 |
| A. MONRO | 177 | - | - | 47 | 123 | 7 | 12 | 1 | 1 | 0 | 76 | 9 | 16.09 | 14 |
| C. BRAZZELL | 158 | - | - | 6 | 152 | - | 10 | 2 | 1 | 0 | 72 | 2 | 19.75 | 10 |
| M. RYAN | 157 | 50 | 107 | - | - | - | 10 | 1 | 1 | 0 | 65 | 21 | 17.44 | 12 |
| O. AFTAB | 156 | - | - | - | - | 156 | 7 | 0 | 0 | 0 | 41 | 6 | 22.29 | 8 |
| C. SIMPSON | 152 | 152 | - | - | - | - | 10 | 2 | 1 | 0 | 62 | 5 | 19.00 | 11 |
| L. CHRISTOU | 151 | - | 57 | 94 | - | - | 13 | 3 | 0 | 0 | 39 x | 6 | 15.10 | 14 |
| M. LABROOY | 148 | - | 148 | - | - | - | 7 | 0 | 1 | 0 | 71 | 3 | 21.14 | 9 |
| S. MUJADDEDI | 148 | - | - | 106 | 42 | - | 9 | 1 | 1 | 0 | 53 | 4 | 18.50 | 7 |
| A. BAKER | 146 | - | 0 | 79 | 67 | - | 10 | 3 | 0 | 0 | 47 | 4 | 20.86 | 13 |
| G. STARKEY | 143 | - | - | 143 | - | - | 9 | 2 | 1 | 0 | 58 x | 5 | 20.43 | 9 |
| M. KIRWAN | 137 | 137 | - | - | - | - | 13 | 3 | 0 | 0 | 35 x | 0 | 13.70 | 14 |
| J. COLEMAN | 136 | 136 | - | - | - | - | 12 | 3 | 0 | 0 | 41 x | 1 | 15.11 | 15 |
| D. RATNARAJAH | 136 | - | 56 | 80 | - | - | 11 | 1 | 0 | 0 | 39 | 4 | 13.60 | 11 |
| M. ALAM | 121 | - | - | - | 39 | 82 | 13 | 1 | 0 | 0 | 35 x | 6 | 10.08 | 15 |
| S. RANA | 118 | - | 118 | - | - | - | 5 | 2 | 0 | 0 | 40 | 4 | 39.33 | 8 |
| M. FREEBURN | 117 | 18 | 99 | - | - | - | 10 | 1 | 0 | 0 | 34 | 7 | 13.00 | 12 |
| P. ANANIN | 111 | 4 | 107 | - | - | - | 7 | 0 | 0 | 0 | 35 | 7 | 15.86 | 10 |
| K. BULATHSINGHALA | 110 | 110 | - | - | - | - | 9 | 2 | 0 | 0 | 43 | 16 | 15.71 | 11 |
| S. RODHAN | 105 | - | - | - | - | 105 | 12 | 0 | 0 | 0 | 34 | 6 | 8.75 | 13 |
| B. FRANKSON | 99 | - | 0 | 10 | 61 | 28 | 10 | 1 | 0 | 0 | 28 | 1 | 11.00 | 11 |
| M. ALVAREZ | 98 | - | 0 | 21 | 77 | - | 10 | 0 | 0 | 0 | 38 | 5 | 9.80 | 11 |
| D. GAUCI | 94 | - | - | 94 | - | - | 10 | 0 | 1 | 0 | 59 | 11 | 9.40 | 14 |
| J. BELL | 90 | - | - | - | 90 | - | 2 | 0 | 1 | 0 | 59 | 4 | 45.00 | 1 |
| M. NABOULSI | 90 | - | - | 37 | 53 | 0 | 13 | 2 | 0 | 0 | 19 x | 5 | 8.18 | 16 |
| N. SOUTH | 86 | 27 | - | 36 | 23 | - | 7 | 0 | 0 | 0 | 23 | 1 | 12.29 | 6 |
| M. PERRY | 84 | - | - | - | 8 | 76 | 10 | 0 | 0 | 0 | 22 | 2 | 8.40 | 9 |
| D. JOHNSON | 83 | 83 | - | - | - | - | 10 | 4 | 0 | 0 | 21 x | 7 | 13.83 | 14 |
| | - | | | | | | | | | | | | | |

<u>BATTING</u>

2011 - 2012 SEASON SUMMARY ALL GRADES

TOTAL RUN RUN RUN RUN INN NO 50 100 **MTCH** <u>HS</u> CTCH AVE NAME <u>1ST</u> <u>2ND</u> <u>3RD</u> 4TH 5TH G. RYAN 41.00 _ S. BAWA 29 x 16.00 G. KASSIS 79.00 S. CHRISTOU 19.75 G. WHITTLE 25 x 11.14 M. WAKEFORD 7.40 J. MAKKER 14.20 **B. GREGORY** _ _ 13.80 M. DEWJI 9.43 S. FREEBURN _ _ _ _ 7.33 C. GARDINER 21.33 M. POTTER _ 10.67 **R. NOORI** 4.57 -M. COTTER _ _ _ 6.78 7.25 P. PALIT _ A. MARZOUK 8.17 _ _ _ 20 x W. MOORE 23.50 _ J. JEWISS --_ _ 44.00 I. KASSIS 18.50 _ _ 9 x N. SANDANAM ---6.00 L. NGUYEN 5.67 _ _ _ -H. KHAN 7.25 ---G. DAVIDSON 5.20 ---A. LOVERIDGE 12.00 --_ J. AITKEN 5 x 20.00 ----H. VO _ -_ 10 x 4.75 M. SZADY 16.00 -_ **D. KARAMEHMEDOVIC** 2.50 --D. PANDYA 1.75 _ _ _ **D. PAPANIS** 6.50 ----A. CRASTO 11.00 _ _ A. VELLA 11.00 --P. CAMILLERI 5.50 -I. ALI 4.50 ---C. MONRO 4.00 -M. ROUILLON 3.00 --I. HOLY 6 x -S. ALAM 2 x 5.00 --M. KHAN 2.50 A. DAVINO 4 x ---J. PERRY 2 x 1.00 **R. MEGHANI** 0.50 **R. IZADEEN** 0.00 M. MONRO 0.00 C. NOVOSEL 0.00 **B. CROWTHER** ----

BATTING

2011 - 2012 SEASON SUMMARY ALL GRADES

BOWLING

| | NAME | TOTAL | WK 1ST | WK 2ND | WK 3RD | WK 4TH | WK 5TH | 0 | M | RUN | BEST | 5FOR | AVE | МТСН |
|------------|----------|-------|-----------|-----------|-----------|-----------|-----------|-------|----|-----|------|------|-------|------|
| L. | CHRISTOU | 44 | - | 12 | 32 | - | - | 164.4 | 35 | 469 | 7/23 | 2 | 10.66 | 14 |
| C. | GARDINER | 43 | 43 | - | - | - | - | 200.1 | 37 | 599 | 7/42 | 3 | 13.93 | 15 |
| J. | COLEMAN | 37 | 37 | - | - | - | - | 187.3 | 29 | 536 | 5/17 | 2 | 14.49 | 15 |
| A . | MARZOUK | 33 | - | 33 | - | - | - | 130.0 | 33 | 302 | 7/12 | 2 | 9.15 | 12 |
| D. | GAUCI | 31 | - | - | 31 | - | - | 146.2 | 25 | 429 | 4/51 | 0 | 13.84 | 14 |
| S. | ALAM | 30 | - | 10 | 20 | - | - | 108.4 | 37 | 278 | 5/16 | 2 | 9.27 | 11 |
| D. | JOHNSON | 30 | 30 | - | - | - | - | 153.5 | 24 | 434 | 4/19 | 0 | 14.47 | 14 |
| S. | СООК | 24 | - | 1 | 23 | - | - | 116.1 | 16 | 389 | 4/64 | 0 | 16.21 | 10 |
| D. | BURTON | 23 | - | - | 23 | - | - | 120.2 | 38 | 241 | 5/26 | 1 | 10.48 | 12 |
| М. | LABROOY | 23 | - | 23 | - | - | - | 132.5 | 46 | 304 | 5/42 | 1 | 13.22 | 9 |
| D. | PAPANIS | 23 | - | 23 | - | - | - | 135.3 | 23 | 436 | 4/41 | 0 | 18.96 | 12 |
| К. | SINGH | 21 | - | - | - | 20 | 1 | 94.1 | 20 | 289 | 6/31 | 1 | 13.76 | 10 |
| D. | PANDYA | 21 | - | - | - | - | 21 | 84.1 | 10 | 289 | 4/17 | 0 | 13.76 | 16 |
| C. | BRAZZELL | 20 | - | - | 3 | 17 | - | 91.4 | 19 | 317 | 6/27 | 1 | 15.85 | 10 |
| Р. | ABBOUD | 20 | - | - | - | 0 | 20 | 122.0 | 25 | 368 | 3/17 | 0 | 18.40 | 18 |
| М. | ALAM | 19 | - | - | - | 12 | 7 | 90.0 | 10 | 335 | 4/15 | 0 | 17.63 | 15 |
| М. | WAKEFORD | 18 | 1 | 17 | - | - | - | 108.1 | 19 | 347 | 4/43 | 0 | 19.28 | 12 |
| Α. | BAKER | 15 | - | 1 | 10 | 4 | - | 73.4 | 7 | 256 | 3/11 | 0 | 17.07 | 13 |
| R. | NOORI | 15 | - | - | - | 3 | 12 | 88.0 | 7 | 351 | 3/29 | 0 | 23.40 | 15 |
| М. | DEWJI | 14 | 7 | 7 | - | - | - | 81.4 | 17 | 223 | 6/37 | 1 | 15.93 | 13 |
| Α. | AFTAB | 14 | - | - | - | 0 | 14 | 73.4 | 7 | 306 | 3/18 | 0 | 21.86 | 17 |
| Р. | BASTOW | 13 | - | 1 | 8 | 4 | - | 72.0 | 10 | 220 | 3/9 | 0 | 16.92 | 13 |
| I. | COWAN | 12 | 12 | - | - | - | - | 97.0 | 30 | 236 | 3/22 | 0 | 19.67 | 14 |
| G. | WHITTLE | 12 | - | - | 9 | 3 | - | 92.4 | 10 | 350 | 5/16 | 1 | 29.17 | 10 |
| М. | KIRWAN | 11 | 11 | - | - | - | - | 70.4 | 13 | 194 | 3/22 | 0 | 17.64 | 14 |
| N. | SANDANAM | 10 | - | - | - | 6 | 4 | 51.2 | 8 | 161 | 4/16 | 0 | 16.10 | 9 |
| М. | NABOULSI | 10 | - | - | 2 | 8 | 0 | 84.5 | 19 | 215 | 3/9 | 0 | 21.50 | 16 |
| A . | MONRO | 9 | - | - | 2 | 6 | 1 | 38.3 | 1 | 148 | 3/52 | 0 | 16.44 | 14 |
| S. | KUMAR | 8 | - | 0 | 0 | 3 | 5 | 33.2 | 5 | 113 | 4/31 | 0 | 14.13 | 11 |
| М. | POTTER | 7 | - | - | - | 1 | 6 | 37.5 | 2 | 156 | 2/23 | 0 | 22.29 | 7 |
| C. | SIMPSON | 7 | 7 | - | - | - | - | 62.0 | 11 | 216 | 2/1 | 0 | 30.86 | 11 |
| J. | JEWISS | 6 | - | 6 | - | - | - | 19.0 | 7 | 46 | 6/27 | 1 | 7.67 | 1 |
| R. | BARBON | 6 | 6 | - | - | - | - | 28.2 | 5 | 99 | 2/6 | 0 | 16.50 | 14 |
| Р. | PALIT | 6 | - | - | - | - | 6 | 26.0 | 1 | 111 | 2/15 | 0 | 18.50 | 9 |
| Р. | ANANIN | 6 | 0 | 6 | - | - | - | 60.4 | 7 | 215 | 3/44 | 0 | 35.83 | 10 |

2011 - 2012 SEASON SUMMARY ALL GRADES

BOWLING

| | NAME | TOTAL | WK 1ST | WK 2ND | WK 3RD | WK 4TH | WK 5TH | 0 | M | RUN | BEST | 5FOR | AVE | МТСН |
|------------|----------------|-------|-----------|-----------|-----------|-----------|-----------|------|---|-----|------|------|-------|------|
| I. | ALI | 5 | - | - | 5 | - | - | 23.1 | 2 | 69 | 3/32 | 0 | 13.80 | 4 |
| т. | ROSS | 4 | - | 0 | 0 | 4 | 0 | 12.0 | 2 | 26 | 4/25 | 0 | 6.50 | 14 |
| м. | ALVAREZ | 4 | - | 0 | 0 | 4 | - | 9.0 | 0 | 62 | 2/25 | 0 | 15.50 | 11 |
| J. | MAKKER | 4 | - | - | - | 2 | 2 | 26.1 | 3 | 93 | 2/15 | 0 | 23.25 | 6 |
| G. | KASSIS | 3 | - | - | - | - | 3 | 7.0 | 1 | 25 | 3/25 | 0 | 8.33 | 1 |
| w . | MOORE | 3 | - | - | 1 | 0 | 2 | 23.4 | 7 | 68 | 2/33 | 0 | 22.67 | 3 |
| О. | AFTAB | 3 | - | - | - | - | 3 | 13.0 | 0 | 85 | 1/15 | 0 | 28.33 | 8 |
| D. | KARAMEHMEDOVIC | 3 | - | - | - | 2 | 1 | 29.0 | 3 | 112 | 1/17 | 0 | 37.33 | 7 |
| N. | TAYLOR | 2 | 2 | - | - | - | - | 10.0 | 2 | 38 | 1/6 | 0 | 19.00 | 15 |
| В. | GREGORY | 2 | - | - | 2 | 0 | - | 13.0 | 1 | 54 | 1/13 | 0 | 27.00 | 6 |
| S. | GITTE | 2 | 0 | 2 | - | - | - | 11.1 | 1 | 61 | 1/13 | 0 | 30.50 | 15 |
| S. | RANA | 2 | - | 2 | - | - | - | 12.5 | 0 | 80 | 2/29 | 0 | 40.00 | 8 |
| J. | O'NIEN | 2 | 1 | 1 | - | - | - | 26.0 | 3 | 101 | 1/12 | 0 | 50.50 | 15 |
| A . | DAVINO | 1 | - | - | - | - | 1 | 1.0 | 0 | 9 | 1/9 | 0 | 9.00 | 1 |
| В. | DONALDSON | 1 | 1 | - | - | - | - | 7.0 | 3 | 16 | 1/16 | 0 | 16.00 | 16 |
| м. | PERRY | 1 | - | - | - | 0 | 1 | 4.0 | 0 | 34 | 1/34 | 0 | 34.00 | 9 |
| L. | NGUYEN | 1 | - | - | - | - | 1 | 10.0 | 0 | 38 | 1/29 | 0 | 38.00 | 7 |
| G. | COWAN | 1 | - | 1 | 0 | - | - | 12.0 | 0 | 85 | 1/21 | 0 | 85.00 | 5 |
| М. | SZADY | 0 | - | - | 0 | 0 | - | 26.0 | 3 | 119 | 0/56 | 0 | - | 2 |
| Ρ. | CAMILLERI | 0 | - | - | - | 0 | 0 | 9.0 | 1 | 43 | 0/10 | 0 | - | 2 |
| н. | VO | 0 | - | - | - | 0 | 0 | 5.0 | 0 | 27 | 0/13 | 0 | - | 4 |
| G. | SANDERS | 0 | - | - | - | 0 | - | 5.0 | 1 | 38 | 0/38 | 0 | - | 12 |
| В. | FRANKSON | 0 | - | 0 | 0 | 0 | 0 | 3.0 | 1 | 9 | 0/9 | 0 | - | 11 |
| R. | IZADEEN | 0 | - | - | - | - | 0 | 3.0 | 0 | 16 | 0/16 | 0 | - | 1 |
| R. | MEGHANI | 0 | - | - | - | - | 0 | 3.0 | 0 | 22 | 0/9 | 0 | - | 2 |
| S. | RODHAN | 0 | - | - | - | - | 0 | 3.0 | 0 | 22 | 0/5 | 0 | - | 13 |
| В. | CROWTHER | 0 | - | - | - | 0 | - | 2.0 | 0 | 23 | 0/23 | 0 | - | 1 |
| М. | FREEBURN | 0 | 0 | 0 | - | - | - | 2.0 | 0 | 20 | 0/7 | 0 | - | 12 |
| Н. | KHAN | 0 | - | - | - | 0 | 0 | 1.0 | 0 | 7 | 0/7 | 0 | - | 4 |
| D. | RATNARAJAH | 0 | - | 0 | 0 | - | - | 1.0 | 0 | 3 | 0/3 | 0 | - | 11 |
| S. | FREEBURN | 0 | - | 0 | - | - | - | 1.0 | 0 | 2 | 0/2 | 0 | - | 13 |
| A . | BAJI | 0 | - | - | - | 0 | 0 | 1.0 | 0 | 10 | 0/10 | 0 | - | 8 |
| М. | RYAN | 0 | 0 | 0 | - | - | - | 1.0 | 0 | 4 | 0/4 | 0 | - | 12 |

CAREER BATTING STATISTICS OF 2011-12 PLAYERS

| P. A. O. J. M. S. | ABBOUD AFTAB AFTAB AITKEN | 2186 185 | 1 <u>ST</u> | <u>2ND</u> | <u>3RD</u> | <u>4TH</u> | CUP | | | | | | | | |
|----------------------------------|------------------------------------|-------------|-------------|------------|------------|------------|------|-----|----|----|---|-------|-------|-----|-----|
| A. O. J. M. S. | AFTAB AFTAB AITKEN | | | | | | | | | | | | | | |
| 0. J. M. S. | AFTAB AITKEN | 185 | 0 | 2 | 0 | 914 | 1270 | 171 | 28 | 4 | 0 | 79 | 15.29 | 53 | 198 |
| J. M. S. | AITKEN | | 0 | 0 | 0 | 17 | 168 | 16 | 1 | 0 | 0 | 35 | 12.33 | 6 | 17 |
| M. S. | | 156 | 0 | 0 | 0 | 0 | 156 | 7 | 0 | 0 | 0 | 41 | 22.29 | 6 | 8 |
| S. | | 908 | 298 | 78 | 0 | 358 | 174 | 107 | 65 | 2 | 0 | 56 x | 21.62 | 30 | 174 |
| | ALAM | 121 | 0 | 0 | 0 | 39 | 82 | 13 | 1 | 0 | 0 | 35 x | 10.08 | 6 | 15 |
| - | ALAM | 19 | 0 | 2 | 17 | 0 | 0 | 13 | 6 | 0 | 0 | 4 | 2.71 | 0 | 21 |
| I. | ALI | 9 | 0 | 0 | 9 | 0 | 0 | 2 | 0 | 0 | 0 | 7 | 4.50 | 1 | 4 |
| М. | ALVAREZ | 930 | 0 | 0 | 208 | 412 | 310 | 45 | 2 | 4 | 0 | 88 | 21.63 | 27 | 47 |
| Р. | ANANIN | 1632 | 191 | 399 | 921 | 75 | 46 | 58 | 9 | 10 | 2 | 141 x | 33.31 | 37 | 61 |
| A. | BAJI | 190 | 0 | 0 | 0 | 47 | 143 | 8 | 0 | 0 | 0 | 71 | 23.75 | 3 | 8 |
| A. | BAKER | 1029 | 0 | 44 | 547 | 344 | 94 | 110 | 38 | 1 | 0 | 70 x | 14.29 | 59 | 141 |
| R. | BARBON | 3815 | 408 | 1623 | 1553 | 223 | 8 | 191 | 43 | 20 | 0 | 89 | 25.78 | 101 | 207 |
| P. | BASTOW | 1781 | 24 | 426 | 632 | 691 | 8 | 97 | 27 | 6 | 1 | 101 x | 25.44 | 50 | 117 |
| S. | BAWA | 80 | 16 | 64 | 0 | 0 | 0 | 6 | 1 | 0 | 0 | 29 x | 16.00 | 2 | 6 |
| J. | BELL | 4169 | 0 | 78 | 328 | 3578 | 185 | 185 | 17 | 17 | 4 | 118 | 24.82 | 206 | 167 |
| C. | BRAZZELL | 158 | 0 | 0 | 6 | 152 | 0 | 10 | 2 | 1 | 0 | 72 | 19.75 | 2 | 10 |
| К. | BULATHSINGHALA | 927 | 552 | 375 | 0 | 0 | 0 | 60 | 10 | 3 | 1 | 100 | 18.54 | 119 | 61 |
| D. | BURTON | 2936 | 206 | 72 | 2634 | 24 | 0 | 165 | 37 | 9 | 3 | 138 x | 22.94 | 87 | 186 |
| Р. | CAMILLERI | 56 | 0 | 0 | 0 | 11 | 45 | 12 | 2 | 0 | 0 | 14 x | 5.60 | 2 | 13 |
| L. | CHRISTOU | 632 | 0 | 107 | 289 | 114 | 122 | 44 | 7 | 2 | 0 | 68 x | 17.08 | 22 | 46 |
| s. | CHRISTOU | 233 | 0 | 0 | 0 | 91 | 142 | 20 | 2 | 0 | 0 | 40 | 12.94 | 29 | 26 |
| J. | COLEMAN | 1471 | 1084 | 387 | 0 | 0 | 0 | 105 | 40 | 2 | 0 | 58 x | 22.63 | 33 | 109 |
| s. | СООК | 1168 | 138 | 71 | 959 | 0 | 0 | 51 | 11 | 5 | 2 | 115 x | 29.20 | 25 | 58 |
| М. | COTTER | 5935 | 1062 | 2371 | 1413 | 705 | 384 | 303 | 27 | 32 | 4 | 108 | 21.50 | 112 | 281 |
| G. | COWAN | 323 | 0 | 141 | 117 | 65 | 0 | 7 | 2 | 3 | 1 | 101 | 64.60 | 2 | 7 |
| I. | COWAN | 2069 | 995 | 521 | 261 | 226 | 66 | 132 | 12 | 3 | 1 | 147 x | 17.24 | 46 | 131 |
| A. | CRASTO | 405 | 0 | 42 | 363 | 0 | 0 | 17 | 1 | 3 | 0 | 83 | 25.31 | 9 | 17 |
| В. | CROWTHER | 0 | 0 | 0 | 0 | 0 | 0 | 0 | 0 | 0 | 0 | 0 | - | 1 | 1 |
| G. | DAVIDSON | 26 | 0 | 0 | 0 | 18 | 8 | 5 | 0 | 0 | 0 | 18 | 5.20 | 3 | 5 |
| а. | DAVINO | 4 | 0 | 0 | 0 | 0 | 4 | 1 | 1 | 0 | 0 | 4 x | - | 0 | 1 |
| М. | DEWJI | 269 | 0 | 76 | 178 | 0 | 15 | 22 | 5 | 0 | 0 | 31 x | 15.82 | 12 | 28 |
| В. | DONALDSON | 3513 | 3359 | 154 | 0 | 0 | 0 | 119 | 14 | 17 | 6 | 202 x | 33.46 | 58 | 115 |
| B. | FRANKSON | 1822 | 0 | 57 | 1074 | 491 | 200 | 109 | 9 | 7 | 2 | 138 | 18.22 | 36 | 101 |
| М. | FREEBURN | 1206 | 33 | 530 | 362 | 242 | 39 | 69 | 5 | 4 | 0 | 79 | 18.84 | 39 | 68 |
| S. | FREEBURN | 3781 | 552 | 1643 | 1067 | 358 | 161 | 183 | 19 | 17 | 2 | 102 x | 23.05 | 131 | 183 |
| C. | GARDINER | 64 | 64 | 0 | 0 | 0 | 0 | 6 | 3 | 0 | 0 | 25 | 21.33 | 4 | 15 |
| D. | GAUCI | 293 | 0 | 0 | 94 | 0 | 199 | 25 | 1 | 1 | 0 | 59 | 12.21 | 12 | 31 |
| S. | GITTE | 1487 | 9 | 485 | 483 | 377 | 133 | 51 | 10 | 10 | 2 | 151 x | 36.27 | 22 | 46 |
| B. | GREGORY | 69 | 0 | 0 | 56 | 13 | 0 | 6 | 1 | 0 | 0 | 23 | 13.80 | 5 | 6 |
| I. | HOLY | 6 | 0 | 0 | 0 | 0 | 6 | 1 | 1 | 0 | 0 | 6 x | - | 0 | 1 |
| R. | IZADEEN | 27 | 0 | 0 | 0 | 0 | 27 | 13 | 1 | 0 | 0 | 13 x | 2.25 | 5 | 14 |
| J. | JEWISS | 1220 | 0 | 146 | 470 | 604 | 0 | 69 | 14 | 5 | 0 | 98 x | 22.18 | 32 | 91 |
| D. | JOHNSON | 1242 | 1242 | 0 | 0 | 0 | 0 | 52 | 11 | 8 | 1 | 129 x | 30.29 | 25 | 57 |
| D. | KARAMEHMEDOVIC | 104 | 0 | 12 | 45 | 38 | 9 | 16 | 4 | 0 | 0 | 32 x | 8.67 | 4 | 18 |
| G. | KASSIS | 2837 | 1968 | 659 | 100 | 31 | 79 | 127 | 11 | 10 | 5 | 144 | 24.46 | 45 | 114 |
| I. | KASSIS | 37 | 0 | 0 | 0 | 0 | 37 | 2 | 0 | 0 | 0 | 21 | 18.50 | 0 | 2 |
| H. | KHAN | 29 | 0 | 0 | 0 | 7 | 22 | 5 | 1 | 0 | 0 | 11 | 7.25 | 2 | 4 |

CAREER BATTING STATISTICS OF 2011-12 PLAYERS

| | NAME | TOT | RUN 1ST | RUN 2ND | RUN 3RD | RUN 4TH | MET CUP | INN | NO | <u>50</u> | <u>100</u> | <u>HS</u> | AVE | <u>СТСН</u> | MTCH |
|----------|----------------------|-------------|------------|------------|-------------|------------|------------|----------|---------|-----------|------------|----------------|---------------|-------------|------------|
| | | | | | | | | | | | | | | | |
| М. | KHAN | 10 | 0 | 0 | 0 | 0 | 10 | 3 | 0 | 0 | 0 | 5 | 3.33 | 0 | 4 |
| М. | KIRWAN | 1034 | 1034 | 0 | 0 | 0 | 0 | 69 | 9 | 3 | 0 | 89 | 17.23 | 19 | 70 |
| S. | KUMAR | 290 | 0 | 7 | 79 | 28 | 176 | 12 | 2 | 2 | 0 | 84 | 29.00 | 8 | 11 |
| М. | LABROOY | 1423 | 158 | 1265 | 0 | 0 | 0 | 67 | 12 | 6 | 1 | 110 x | 25.87 | 30 | 71 |
| А. | LOVERIDGE | 1193 | 7 | 343 | 726 | 40 | 77 | 76 | 7 | 4 | 0 | 99 x | 17.29 | 101 | 75 |
| J. | MAKKER | 71 | 0 | 0 | 0 | 38 | 33 | 6 | 1 | 0 | 0 | 26 | 14.20 | 6 | 6 |
| А. | MARZOUK | 49 | 0 | 49 | 0 | 0 | 0 | 8 | 2 | 0 | 0 | 20 x | 8.17 | 3 | 12 |
| R. | MEGHANI | 1 | 0 | 0 | 0 | 0 | 1 | 2 | 0 | 0 | 0 | 1 | 0.50 | 1 | 2 |
| А. | MONRO | 287 | 0 | 0 | 47 | 148 | 92 | 18 | 1 | 1 | 0 | 76 | 16.88 | 12 | 21 |
| C. | MONRO | 19 | 0 | 0 | 0 | 0 | 19 | 4 | 0 | 0 | 0 | 7 | 4.75 | 1 | 6 |
| М. | MONRO | 0 | 0 | 0 | 0 | 0 | 0 | 1 | 0 | 0 | 0 | 0 | 0.00 | 0 | 1 |
| W. | MOORE | 982 | 0 | 0 | 0 | 273 | 709 | 74 | 6 | 4 | 0 | 78 | 14.44 | 8 | 84 |
| S. | MUJADDEDI | 148 | 0 | 0 | 106 | 42 | 0 | 9 | 1 | 1 | 0 | 53 | 18.50 | 4 | 7 |
| М. | NABOULSI | 366 | 0 | 0 | 46 | 320 | 0 | 30 | 5 | 1 | 1 | 112 | 14.64 | 9 | 30 |
| L. | NGUYEN | 34 | 0 | 0 | 0 | 0 | 34 | 7 | 1 | 0 | 0 | 20 | 5.67 | 1 | 7 |
| R. | NOORI | 152 | 0 | 0 | 0 | 13 | 139 | 26 | 1 | 0 | 0 | 44 | 6.08 | 17 | 29 |
| С. | NOVOSEL | 2498 | 0 | 0 | 760 | 1679 | 59 | 165 | 11 | 9 | 1 | 110 | 16.22 | 87 | 167 |
| J. | NOVOSEL | 3379 | 23 | 1913 | 968 | 398 | 77 | 192 | 17 | 14 | 1 | 111 x | 19.31 | 101 | 181 |
| J. | O'NIEN | 328 | 300 | 28 | 0 | 0 | 0 | 17 | 1 | 2 | 0 | 65 | 20.50 | 6 | 15 |
| Р. | PALIT | 58 | 0 | 0 | 0 | 0 | 58 | 8 | 0 | 0 | 0 | 29 | 7.25 | 2 | 9 |
| D. | PANDYA | 79 | 0 | 0 | 0 | 0 | 79 | 28 | 8 | 0 | 0 | 27 | 3.95 | 5 | 37 |
| D. | PAPANIS | 256 | 0 | 64 | 154 | 31 | 7 | 52 | 26 | 0 | 0 | 33 x | 9.85 | 17 | 77 |
| J. | PERRY | 3 | 0 | 0 | 0 | 0 | 3 | 4 | 1 | 0 | 0 | 2 | 1.00 | 2 | 5 |
| M. | PERRY | 118 | 0 | 0 | 0 | 8 | 110 | 17 | 0 | 0 | 0 | 22 | 6.94 | 2 | 18 |
| M. | POTTER | 849 1599 | 0 | 18 | 23 | 284 | 524 | 128 | 50 | 0 | 0 | 43 | 10.88 | 45 | 169 |
| S. | RANA | 1588 136 | 51 | 1333 | 19 | 185 0 | 0 | 86 | 15 | 3 | 1 | 107 | 22.37 | 28 | 93 |
| D. S. | RATNARAJAH RODHAN | 105 | 0 | 56 0 | 80 0 | 0 | 105 | 11 12 | 1 0 | 0 | 0 0 | 39 34 | 13.60 8.75 | 4 6 | 11 13 |
| з. N. | ROSS | 2778 | 518 | | 299 | 1095 | 105 | 107 | 8 | 17 | 2 | 172 x | 28.06 | 52 | |
| л. Т. | ROSS | 7339 | 2558 | 691 649 | 299 1619 | 1683 | 830 | 298 | 8 31 | 35 | 2 9 | 172 x 170 x | 27.49 | 265 | 111 292 |
| и. | ROUILLON | 2457 | 50 | 275 | 476 | 622 | 1034 | 178 | 23 | 6 | 1 | 100 x | 15.85 | 115 | 174 |
| G. | RYAN | 4193 | 169 | 1061 | 1778 | 780 | 405 | 222 | 22 | 15 | 5 | 150 X | 20.97 | 76 | 194 |
| М. | RYAN | 572 | 98 | 474 | 0 | 0 | 0 | 36 | 1 | 3 | 0 | 91 | 16.34 | 58 | 38 |
| N. | SANDANAM | 36 | 0 | 0 | 0 | 29 | 7 | 10 | 4 | 0 | 0 | 9 x | 6.00 | 6 | 9 |
| G. | SANDERS | 3431 | 0 | 4 | 269 | 1321 | 1837 | 206 | 5 | 12 | 0 | 93 | 17.07 | 57 | 185 |
| C. | SIMPSON | 596 | 596 | 0 | 0 | 0 | 0 | 28 | 4 | 4 | 0 | 91 | 24.83 | 10 | 27 |
| К. | SINGH | 222 | 0 | 0 | 0 | 218 | 4 | 12 | 2 | 2 | 0 | 93 | 22.20 | 2 | 10 |
| N. | SOUTH | 937 | 281 | 470 | 163 | 23 | 0 | 45 | 3 | 3 | 2 | 146 | 22.31 | 12 | 40 |
| G. | STARKEY | 2141 | 6 | 297 | 982 | 685 | 171 | 121 | 23 | 8 | 1 | 103 x | 21.85 | 75 | 119 |
| М. | SZADY | 508 | 0 | 66 | 115 | 127 | 200 | 49 | 12 | 0 | 1 | 103 x | 13.73 | 22 | 70 |
| N. | TAYLOR | 1034 | 936 | 98 | 0 | 0 | 0 | 42 | 3 | 3 | 3 | 117 x | 26.51 | 25 | 39 |
| A. | VELLA | 294 | 0 | 52 | 16 | 178 | 48 | 29 | 5 | 0 | 0 | 48 x | 12.25 | 53 | 30 |
| Н. | vo | 19 | 0 | 0 | 0 | 15 | 4 | 5 | 1 | 0 | 0 | 10 x | 4.75 | 4 | 4 |
| М. | WAKEFORD | 1623 | 19 | 540 | 497 | 331 | 236 | 81 | 14 | 5 | 2 | 145 x | 24.22 | 28 | 88 |
| C. | WHEATLEY | 441 | 8 | 47 | 386 | 0 | 0 | 25 | 5 | 2 | 0 | 65 x | 22.05 | 56 | 25 |
| G. | WHITTLE | 96 | 0 | 0 | 20 | 75 | 1 | 16 | 4 | 0 | 0 | 25 x | 8.00 | 13 | 20 |

CAREER BOWLING STATISTICS OF 2011 - 12 PLAYERS

| | NAME | TOT | WKT 1ST | WKT 2ND | WKT 3RD | WKT 4TH | WKT 5TH | OVER | M | RUNS | BEST | <u>5</u> FOR | AVE | CTCH | MTCH |
|----------|-------------------|--------|------------|------------|------------|------------|------------|----------|--------|--------------|--------------|-----------------|----------------|------|---------|
| Р. | ABBOUD | 200 | 0 | 0 | 0 | 125 | 75 | 1551 | 310 | 4579 | 8\38 | 6 | 22.90 | 53 | 194 |
| А. | AFTAB | 14 | 0 | 0 | 0 | 0 | 14 | 74 | 7 | 306 | 3\18 | | 21.86 | 6 | 17 |
| О. | AFTAB | 3 | 0 | 0 | 0 | 0 | 3 | 13 | 0 | 85 | 1\15 | | 28.33 | 6 | 8 |
| J. | AITKEN | 117 | 73 | 8 | 0 | 12 | 24 | 441 | 75 | 1432 | 6\44 | 3 | 12.24 | 30 | 174 |
| М. | ALAM | 19 | 0 | 0 | 0 | 12 | 7 | 90 | 10 | 335 | 4\15 | | 17.63 | 6 | 15 |
| s. | ALAM | 56 | 0 | 12 | 44 | 0 | 0 | 233 | 63 | 673 | 7\48 | 3 | 12.02 | 0 | 21 |
| I. | ALI | 5 | 0 | 0 | 5 | 0 | 0 | 23 | 2 | 69 | 3\32 | | 13.80 | 1 | 4 |
| м. | ALVAREZ | 9 | 0 | 0 | 0 | 5 | 4 | 37 | 4 | 190 | 2\25 | | 21.11 | 27 | 47 |
| Р. | ANANIN | 46 | 6 | 12 | 25 | 3 | 0 | 323 | 66 | 1004 | 5\46 | 1 | 21.83 | 43 | 61 |
| A. | BAJI | 0 | 0 | 0 | 0 | 0 | 0 | 1 | 0 | 10 | 0\10 | | - | 3 | 8 |
| A. | BAKER | 216 | 0 | 23 | 112 | 46 | 35 | 1239 | 201.3 | 4429 | 6\66 | 3 | 20.50 | 59 | 141 |
| R. | BARBON | 189 | 6 | 149 | 27 | 5 | 2 | 1145 | 268 | 3219 | 6\34 | 3 | 17.03 | 101 | 207 |
| Р. | BASTOW | 188 | 4 | 15 | 111 | 57 | 1 | 1269 | 256 | 4154 | 6\61 | 4 | 22.10 | 50 | 117 |
| J. | BELL | 39 | 0 | 0 | 0 | 39 | 0 | 256 | 52 | 840 | 6\50 | 1 | 21.54 | 204 | 167 |
| С. | BRAZZELL | 20 | 0 | 0 | 3 | 17 | 0 | 92 | 19 | 317 | 6\27 | 1 | 15.85 | 2 | 10 |
| D. | BURTON | 320 | 37 | 17 | 265 | 1 | 0 | 2106 | 529 | 5512 | 7\51 | 7 | 17.23 | 87 | 186 |
| Р. | CAMILLERI | 11 | 0 | 0 | 0 | 0 | 11 | 92 | 9 | 377 | 3\30 | | 34.27 | 2 | 13 |
| L. | CHRISTOU | 137 | 0 | 16 | 72 | 29 | 20 | 518 | 97 | 1621 | 7\23 | 6 | 11.83 | 22 | 46 |
| S. | CHRISTOU | 0 | 0 | 0 | 0 | 0 | 0 | 3 | 0 | 15 | 0\15 | | - | 29 | 26 |
| J. | COLEMAN | 208 | 180 | 28 | 0 | 0 | 0 | 1301 | 239 | 3878 | 6\19 | 8 | 18.64 | 33 | 109 |
| S. | соок | 150 | 64 | 4 | 82 | 0 | 0 | 718 | 150 | 2153 | 7\21 | 6 | 14.35 | 25 | 58 |
| М. | COTTER | 10 | 1 | 1 | 2 | 6 | 0 | 82 | 12 | 304 | 3\14 | | 30.40 | 112 | 281 |
| G. | COWAN | 7 | 0 | 1 | 0 | 6 | 0 | 37 | 3 | 160 | 4\46 | | 22.86 | 2 | 7 |
| I. | COWAN | 154 | 59 | 57 | 22 | 14 | 2 | 994 | 240 | 3210 | 6\23 | 4 | 20.84 | 46 | 131 |
| A. | CRASTO | 5 | 0 | 1 | 4 | 0 | 0 | 26 | 2 | 112 | 3\28 | | 22.40 | 9 | 17 |
| В. | CROWTHER | 0 | 0 | 0 | 0 | 0 | 0 | 2 | 0 | 23 | 0\23 | | - | 1 | 1 |
| A. | DAVINO | 1 | 0 | 0 | 0 | 0 | 1 | 1 | 0 | 9 | 1\9 | | 9.00 | 0 | 1 |
| М. | DEWJI | 32 | 7 | 9 | 15 | 0 | 1 | 202 | 31 | 591 | 6\37 | 2 | 18.47 | 12 | 28 |
| В. | DONALDSON | 21 | 21 | 0 | 0 | 0 | 0 | 131 | 28 | 416 | 4\34 | | 19.81 | 48 | 86 |
| В. | FRANKSON | 5 | 0 | 0 | 1 | 2 | 2 | 36 | 4 | 123 | 2\12 | | 24.60 | 36 | 101 |
| M. | FREEBURN | 4 | 0 | 0 | 0 | 3 | 1 | 53 | 3 | 302 | 1\40 | | 75.50 | 38 | 68 |
| S. | FREEBURN | 72 | 2 | 16 | 40 | 14 | 0 | 486 | 87 | 1691 | 4\16 | | 23.49 | 129 | 180 |
| C. | GARDINER | 43 | 43 | 0 | 0 | 0 | 0 | 200 | 37 | 599 | 7\42 | 3 | 13.93 | 4 | 15 |
| D. | GAUCI | 40 | 0 | 0 | 31 9 | 0 | 9 | 238 | 39 | 772 | 4\51 | | 19.30 | 12 | 31 |
| S. | GITTE GREGORY | 22 | 0 | | | 5 | 6 | 87 | 15 | 299 | 3\15 | | 13.59 | 22 | 46 |
| B. R. | GREGORY | 2 7 | 0 | 0 | 2 0 | 0 | 0 7 | 13 26 | 1 0 | 54 157 | 1\13 5\31 | 1 | 27.00 22.43 | 5 | 6 14 |
| K. J. | JEWISS | 177 | 0 | 36 | 80 | 61 | 0 | 1161 | 287 | 3284 | 6\21 | 4 | 18.55 | 30 | 91 |
| л. Д. | JEWISS JOHNSON | 128 | 128 | 0 | 0 | 0 | 0 | 694 | 128 | 3284 1871 | 5\12 | 2 | 14.62 | 25 | 57 |
| D. | KARAMEHMEDOVIC | 26 | 0 | 0 | 18 | 7 | 1 | 95 | 8 | 427 | 5\29 | 1 | 14.02 | 4 | 18 |
| G. | KASSIS | 161 | 117 | 22 | 6 | 13 | 3 | 1134 | 277 | 2808 | 6\29 | 5 | 17.44 | 45 | 114 |
| Н. | KHAN | 0 | 0 | 0 | 0 | 0 | 0 | 1 | 0 | 7 | 0\29 | | - | 2 | 4 |
| п. | NIIAN | 0 | | 0 | 0 | 0 | 0 | 1 | 0 | / | 0\7 | | - | | 4 |

CAREER BOWLING STATISTICS OF 2011 - 12 PLAYERS

| | NAME | TOT | WKT 1ST | WKT 2ND | WKT 3RD | WKT 4TH | <u>WKT</u> 5TH | OVER | M | RUNS | BEST | <u>5</u> FOR | AVE | СТСН | MTCH |
|----|------------|-----|------------|------------|------------|------------|-------------------|------|-----|------|------|-----------------|-------|------|------|
| | | | | | | | | | | | | | | | |
| м. | KHAN | 0 | 0 | 0 | 0 | 0 | 0 | 5 | 1 | 16 | 0\16 | | _ | 0 | 4 |
| м. | KIRWAN | 82 | 82 | 0 | 0 | 0 | 0 | 482 | 89 | 1445 | 6\27 | 3 | 17.62 | 19 | 70 |
| s. | KUMAR | 8 | 0 | 0 | 0 | 3 | 5 | 33 | 5 | 113 | 4\31 | | 14.13 | 8 | 11 |
| м. | LABROOY | 159 | 15 | 141 | 0 | 0 | 3 | 868 | 282 | 1993 | 7\16 | 6 | 12.53 | 30 | 71 |
| A. | LOVERIDGE | 1 | 0 | 0 | 1 | 0 | 0 | 9 | 0 | 49 | 1\1 | | 49.00 | 101 | 75 |
| J. | MAKKER | 4 | 0 | 0 | 0 | 2 | 2 | 26 | 3 | 93 | 2\15 | | 23.25 | 6 | 6 |
| А. | MARZOUK | 33 | 0 | 33 | 0 | 0 | 0 | 130 | 33 | 302 | 7\12 | 2 | 9.15 | 3 | 12 |
| R. | MEGHANI | 0 | 0 | 0 | 0 | 0 | 0 | 3 | 0 | 22 | 0\9 | | - | 1 | 2 |
| А. | MONRO | 15 | 0 | 0 | 2 | 6 | 7 | 74 | 4 | 302 | 3\52 | | 20.13 | 12 | 21 |
| w. | MOORE | 87 | 0 | 0 | 1 | 21 | 65 | 530 | 69 | 1814 | 5\18 | 1 | 20.85 | 8 | 84 |
| s. | MUJADDEDI | 0 | 0 | 0 | 0 | 0 | 0 | 0 | 0 | 0 | 0 | | - | 4 | 7 |
| м. | NABOULSI | 22 | 0 | 0 | 4 | 18 | 0 | 169 | 24 | 616 | 5\29 | 1 | 28.00 | 9 | 30 |
| L. | NGUYEN | 1 | 0 | 0 | 0 | 0 | 1 | 10 | 0 | 38 | 1\29 | | 38.00 | 1 | 7 |
| R. | NOORI | 22 | 0 | 0 | 0 | 3 | 19 | 128 | 11 | 533 | 4\47 | | 24.23 | 17 | 29 |
| с. | NOVOSEL | 92 | 0 | 0 | 31 | 61 | 0 | 690 | 118 | 2360 | 5\8 | 3 | 25.65 | 86 | 165 |
| J. | NOVOSEL | 6 | 0 | 2 | 1 | 3 | 0 | 36 | 4 | 166 | 1\9 | | 27.67 | 101 | 179 |
| J. | O'NIEN | 2 | 1 | 1 | 0 | 0 | 0 | 26 | 3 | 101 | 1\12 | | 50.50 | 6 | 15 |
| Р. | PALIT | 6 | 0 | 0 | 0 | 0 | 6 | 26 | 1 | 111 | 2\15 | | 18.50 | 2 | 9 |
| D. | PANDYA | 44 | 0 | 0 | 0 | 0 | 44 | 176 | 14 | 691 | 4\17 | | 15.70 | 5 | 37 |
| D. | PAPANIS | 183 | 0 | 48 | 113 | 19 | 3 | 987 | 217 | 2890 | 7\23 | 5 | 15.79 | 17 | 77 |
| J. | PERRY | 0 | 0 | 0 | 0 | 0 | 0 | 1 | 0 | 2 | 0\2 | | - | 2 | 5 |
| М. | PERRY | 1 | 0 | 0 | 0 | 0 | 1 | 14 | 0 | 84 | 1\34 | | 84.00 | 2 | 18 |
| М. | POTTER | 257 | 0 | 1 | 21 | 113 | 122 | 1675 | 346 | 4579 | 6\34 | 3 | 17.82 | 45 | 168 |
| S. | RANA | 115 | 10 | 98 | 5 | 2 | 0 | 783 | 147 | 2385 | 5\24 | 3 | 20.74 | 28 | 93 |
| D. | RATNARAJAH | 0 | 0 | 0 | 0 | 0 | 0 | 1 | 0 | 3 | 0\3 | | - | 4 | 11 |
| S. | RODHAN | 0 | 0 | 0 | 0 | 0 | 0 | 3 | 0 | 22 | 0\5 | | - | 6 | 13 |
| N. | ROSS | 31 | 0 | 1 | 0 | 28 | 2 | 235 | 36 | 785 | 6\52 | 1 | 25.32 | 52 | 111 |
| т. | ROSS | 43 | 2 | 1 | 9 | 19 | 12 | 243 | 34 | 920 | 5\27 | 1 | 21.40 | 265 | 292 |
| М. | ROUILLON | 11 | 0 | 0 | 1 | 0 | 10 | 126 | 12 | 531 | 4\5 | | 48.27 | 115 | 174 |
| G. | RYAN | 8 | 0 | 3 | 2 | 3 | 0 | 56 | 9 | 229 | 2\22 | | 28.63 | 76 | 194 |
| М. | RYAN | 0 | 0 | 0 | 0 | 0 | 0 | 1 | 0 | 4 | 0\4 | | - | 58 | 38 |
| N. | SANDANAM | 10 | 0 | 0 | 0 | 6 | 4 | 51 | 8 | 161 | 4\16 | | 16.10 | 6 | 9 |
| G. | SANDERS | 86 | 0 | 0 | 1 | 14 | 71 | 509 | 72 | 1824 | 5\18 | 1 | 21.21 | 55 | 175 |
| C. | SIMPSON | 35 | 35 | 0 | 0 | 0 | 0 | 219 | 46 | 696 | 5\31 | 1 | 19.89 | 10 | 27 |
| К. | SINGH | 21 | 0 | 0 | 0 | 20 | 1 | 94 | 20 | 289 | 6\31 | 1 | 13.76 | 2 | 10 |
| G. | STARKEY | 62 | 0 | 0 | 11 | 41 | 10 | 405 | 81 | 1251 | 5\26 | 1 | 20.18 | 75 | 119 |
| М. | SZADY | 171 | 0 | 18 | 80 | 57 | 16 | 911 | 208 | 2611 | 7\54 | 5 | 15.27 | 22 | 70 |
| N. | TAYLOR | 2 | 2 | 0 | 0 | 0 | 0 | 12 | 2 | 51 | 1\6 | | 25.50 | 25 | 39 |
| А. | VELLA | 0 | 0 | 0 | 0 | 0 | 0 | 2 | 0 | 14 | 0\14 | | - | 53 | 30 |
| H. | vo | 0 | 0 | 0 | 0 | 0 | 0 | 5 | 0 | 27 | 0\13 | | - | 4 | 4 |
| М. | WAKEFORD | 116 | 5 | 64 | 25 | 14 | 8 | 690 | 134 | 2226 | 6\46 | 1 | 19.19 | 28 | 88 |
| G. | WHITTLE | 34 | 0 | 0 | 13 | 21 | 0 | 178 | 22 | 655 | 6\34 | 3 | 19.26 | 13 | 20 |

CLUB MATCH STATISTICS FOR ALL GRADES

ALL PLAYERS WITH 100 OR MORE MATCH APPEARANCES

| | D. | TRIBOLET | 358 | | ** | A. | BAKER | 141 | 2011-12 |
|-----|----|----------------------|------|--------------|----|----|------------|-----|---------|
| | т. | SUCHY | 340 | | | G. | KENNY | 140 | |
| | w. | SHEPHERD | 310 | | | D. | DIAS | 137 | |
| ** | T. | ROSS | 292 | 2011-12 | | J. | SKINNER | 137 | |
| ** | м. | COTTER | 281 | 2011-12 | | R. | HADLEY | 135 | |
| | Р. | PERCEY | 265 | | | S. | HOLMES | 135 | |
| | R. | GENTLES | 258 | | | D. | ADAMS | 134 | |
| | К. | COLLINS | 253 | | ** | I. | COWAN | 131 | 2011-12 |
| | B. | TRIBOLET | 219 | | | N. | DAY | 130 | |
| | D. | NOYES | 215 | | | S. | FINCH | 130 | |
| | J. | ROSS | 210 | | | D. | PERKINS | 130 | |
| ** | | BARBON | 207 | 2011-12 | | | CONNOR | 127 | |
| | | PARRY | 205 | | | | BURGIN | 125 | |
| ** | | ABBOUD | 198 | 2011-12 | | | INGLEBY | 125 | |
| ** | | RYAN | 194 | 2011-12 | | | DOWLING | 123 | |
| | | JOHNSON | 187 | ··· * | | | KING | 122 | |
| | | VEIGEL | 186 | | | | GUTHRIE | 122 | |
| ** | | BURTON | 186 | 2011-12 | | | GRIFFITHS | 120 | |
| ** | | SANDERS | 185 | 2011-12 | ** | | STARKEY | 119 | 2011-12 |
| ** | | FREEBURN | 183 | 2011-12 | | | DEERY | 117 | 2011-12 |
| | | BLOMFIELD | 182 | 2011-12 | ** | | BASTOW | 117 | 2011-12 |
| ** | | NOVOSEL | 181 | 2011-12 | | | HOLMES | 116 | 2011-12 |
| | | HARRISON | 180 | 2011-12 | | | WOOD | 115 | |
| | | BALFOUR | 175 | | | | TRELOAR | 115 | |
| ** | | AITKEN | 173 | 2011-12 | ** | | KASSIS | 113 | 2011-12 |
| ** | | ROUILLON | 174 | 2011-12 | ** | | ROSS | 114 | 2011-12 |
| | | JOHNSON | 174 | 2011-12 | ** | | COLEMAN | 109 | 2011-12 |
| | | | 171 | | | | WOOD | 109 | 2011-12 |
| ** | | PERKINS POTTER | | 2011 12 | | | | | |
| | | - | 169 | 2011-12 | | | HARVEY | 109 | |
| ** | | WICKS | 168 | 2011 12 | | | RUGLESS | 108 | |
| ** | | BELL | 167 | 2011-12 | | | ROSE | 108 | |
| ~~~ | | NOVOSEL | 167 | 2011-12 | | | SCLAVOS | 107 | |
| | | BETTIOL | 162 | | | | O'NEILL | 107 | |
| | | TARLINTON | 158 | | | | STANFORD | 105 | |
| | | WOOD | 158 | | | | PHILIPSON | 104 | |
| | | WALSH ''' | 157 | | | | McDERMOTT | 102 | |
| | | COSTIN | 155 | | | | KLEIN | 101 | |
| | | HARRISON | 155 | | | | JACKYMIN | 101 | |
| | | PENDREIGH | 151 | | | | McSHANE | 101 | |
| | | MOORE | 145 | | | | SIMMONS | 101 | |
| | | HOPPER | 143 | | | | WILLOUGHBY | 101 | |
| | | SMEE | 142 | | | | LIYANAGE | 101 | |
| ** | | BAKER | 141 | 2011-12 | ** | | FRANKSON | 101 | 2011-12 |
| | | MOONEY | 140 | | | | MARKS | 100 | |
| | L. | REES | 140 | | | B. | STONE | 100 | |
| ** | | Indicates Current Pl | ayer | | | | | | |

DISTINGUISHED INDIVIDUAL SEASON PERFORMANCES

| | TOTAL | 1ST | 2ND | 3RD | 4TH | 5TH | SEASON |
|--|--|--|--|--|---|-----------------------|---|
| C. WATSON | 794 | 794 | | - | | - I | 2002-03 |
| R. LOPEZ | 769 | | - | 769 | - | - | 1998-99 |
| B. DONALDSON | 701 | 701 | - | - | - | - | 2006-07 |
| N. TAYLOR | 694 | 596 | 98 | _ | _ | - | 2000-07 |
| W. MARSHALL | 663 | | | 663 | | _ | 1985-86 |
| C. WATSON | 661 | 661 | | | | _ | 2006-07 |
| T. SUCHY | 628 | 628 | | _ | | _ | 1967-68 |
| N. MATTHEWS | 623 | 623 | _ | _ | _ | - | 1965-66 |
| G. PARRY | 620 | 620 | - | - | - | - | 1956-57 |
| B. COLLISON | 618 | 618 | - | - | - | - | 2005-06 |
| K. GRIFFITHS | 617 | 12 | 605 | - | - | - | 1964-65 |
| M. COLLISON | 617 | 617 | - | - | - | - | 2004-05 |
| N. MATTHEWS | 615 | 615 | - | - | - | - | 1963-64 |
| M. COLLISON | 597 | 597 | - | - | - | - | 2002-03 |
| G. PARRY | 586 | 586 | - | - | - | - | 1958-59 |
| R. HAKIM | 580 | - | 3 | 440 | 56 | 81 | 2005-06 |
| P. ANANIN | 571 | - 1 | 24 | 547 | - | - | 2009-10 |
| D. STANFORD | 568 | 568 | - | - | - | - | 1976-77 |
| G. PARRY | 564 | 564 | - | - | - | - | 1959-60 |
| G. PARRY | 564 | 564 | - | - | - | - | 1957-58 |
| D. ARTHUR | 558 | · · | - | - | - | 558 | 2001-02 |
| D. PERKINS | 549 | 549 | - | - | - | | 1957-58 |
| C. WATSON | 543 | 543 | - | - | - | - | 2004-05 |
| K. GRIFFITHS | 541 | 314 | 227 | - | - | - | 1966-67 |
| R. HALL | 538 | 538 | | - | - | - | 1964-65 |
| K. LEE | 535 | 535 | - | - | - | - | 1951-52 |
| C. WATSON | 533 | 533 | - | - | - | - | 2003-04 |
| R. HAKIM | 530 | - | - | 530 | - | - | 2008-09 |
| R. HALL | 523 | 523 | - | - | - | - | 1966-67 |
| P.PERKINS | 522 | - | 522 | - | - | - | 1968-69 |
| S. GITTE | 521 | l - | 58 | 275 | 188 | - | 2009-10 |
| M. COTTER | 514 | 64 | 193 | 151 | 106 | - | 1983-84 |
| T. BYRNES | 514 | | - | 514 | - | - | 1986-87 |
| W. MARSHALL | 512 | 202 | - | 310 | - | - | 1986-87 |
| | | | | | | | |
| B. COLLISON | 511 | | - | - | - | - | 2004-05 |
| B. COLLISON C. WATSON | 511 511 | 511 | - | - | - | - | 2004-05 |
| C. WATSON | 511 | | | - | 213 | - | 2007-08 |
| C. WATSON S. ATTARD | 511 507 | 511 - - | 201 | 93 | 213 | | 2007-08 1999-00 |
| C. WATSON | 511 | | - 201 - 464 | - | 213 | - - - - - | 2007-08 |
| C. WATSON S. ATTARD D. JOHNSON N. ROSS | 511 507 503 501 | 511 - 503 37 | 464 | 93 | - | | 2007-08 1999-00 2009-10 |
| C. WATSON S. ATTARD D. JOHNSON | 511 507 503 501 | 511 - 503 37 | 464 | 93 | - | | 2007-08 1999-00 2009-10 |
| C. WATSON S. ATTARD D. JOHNSON N. ROSS DWLERS TAKING N | 511 507 503 501 MORE THAT | 511 - 503 37 N 50 W 1ST | 464 ICKETS 2ND | 93 | EASON | | 2007-08 1999-00 2009-10 2008-09 SEASON |
| C. WATSON S. ATTARD D. JOHNSON N. ROSS DWLERS TAKING N K. WILLIAMS | 511 507 503 501 MORE THA TOTAL 87 | 511 - 503 37 N 50 W 1ST | 464 ICKETS | 93 | EASON 4TH | 1 | 2007-08 1999-00 2009-10 2008-09 SEASON |
| C. WATSON S. ATTARD D. JOHNSON N. ROSS DWLERS TAKING N K. WILLIAMS T. WOOD | 511 507 503 501 MORE THA TOTAL 87 69 | 511 - 503 37 N 50 W 1ST | 464 ICKETS 2ND 7 - | 93 | EASON 4TH | - | 2007-08 1999-00 2009-10 2008-09 SEASON 1966-67 1990-91 |
| C. WATSON S. ATTARD D. JOHNSON N. ROSS DWLERS TAKING N K. WILLIAMS | 511 507 503 501 MORE THA TOTAL 87 | 511 - 503 37 N 50 W 1ST - 69 | 464 ICKETS 2ND | 93 | EASON 4TH | - | 2007-08 1999-00 2009-10 2008-09 SEASON |
| C. WATSON S. ATTARD D. JOHNSON N. ROSS DWLERS TAKING N K. WILLIAMS T. WOOD A. RUDGELEY | 511 507 503 501 MORE THA TOTAL 87 69 67 | 511 503 37 N 50 W 1ST - 69 - | 464 ICKETS 2ND 7 - | 93 | EASON 4TH | <u>-</u> - - | 2007-08 1999-00 2009-10 2008-09 SEASON 1966-67 1990-91 1965-66 |
| C. WATSON S. ATTARD D. JOHNSON N. ROSS DWLERS TAKING N K. WILLIAMS T. WOOD A. RUDGELEY G. PARRY | 511 507 503 501 MORE THA TOTAL 87 69 67 66 | 511 503 37 N 50 W 1ST 69 - 66 | 464 ICKETS 2ND 7 67 - | - 93 - S IN A S 3RD - 80 - - | | | 2007-08 1999-00 2009-10 2008-09 SEASON 1966-67 1990-91 1965-66 1956-57 |
| C. WATSON S. ATTARD D. JOHNSON N. ROSS DWLERS TAKING N K. WILLIAMS T. WOOD A. RUDGELEY G. PARRY P. SULLIVAN | 511 507 503 501 <u>MORE THA</u> TOTAL 87 69 67 66 66 65 | 511 503 37 N 50 W 1ST - 69 - 66 65 | 464 ICKETS 2ND 7 67 - | - 93 - - - - 3RD - - - - - | | - - - - - | 2007-08 1999-00 2009-10 2008-09 SEASON 1966-67 1990-91 1965-66 1956-57 2002-03 |
| C. WATSON S. ATTARD D. JOHNSON N. ROSS DWLERS TAKING N K. WILLIAMS T. WOOD A. RUDGELEY G. PARRY P. SULLIVAN W. BALFOUR | 511 507 503 501 MORE THA TOTAL 87 69 67 66 65 62 | 511 503 37 N 50 W 1ST - 69 - 66 65 62 | 464 ICKETS 2ND 7 - 67 - - - | - 93 - - 3RD - 80 - - - - | | | 2007-08 1999-00 2009-10 2008-09 SEASON 1966-67 1990-91 1965-66 1956-57 2002-03 1957-58 |
| C. WATSON S. ATTARD D. JOHNSON N. ROSS <u>OWLERS TAKING N</u> K. WILLIAMS T. WOOD A. RUDGELEY G. PARRY P. SULLIVAN W. BALFOUR N. DAY | 511 507 503 501 MORE THA TOTAL 87 69 67 66 65 62 59 | 511 503 37 N 50 W 1ST - 69 - 66 65 62 - - | 464 ICKETS 2ND 7 - 67 - 59 | - 93 - 5 IN A S 3RD - 80 - - - - - - - | | | 2007-08 1999-00 2009-10 2008-09 SEASON 1966-67 1990-91 1965-66 1956-57 2002-03 1957-58 1960-61 |
| C. WATSON S. ATTARD D. JOHNSON N. ROSS DWLERS TAKING N K. WILLIAMS T. WOOD A. RUDGELEY G. PARRY P. SULLIVAN W. BALFOUR N. DAY K. CHEVELL | 511 507 503 501 MORE THA TOTAL 87 69 67 66 65 62 59 59 | 511 503 37 N 50 W 1ST - 69 - 66 65 62 - - | 464 ICKETS 2ND 7 - 67 - 59 26 | - 93 - 5 IN A S 3RD - 80 - - - - - - - | - SEASON 4TH - - - - - - - - - - - - - - - - - - - | | 2007-08 1999-00 2009-10 2008-09 SEASON 1966-67 1990-91 1965-657 2002-03 1957-58 1960-61 1966-67 |
| C. WATSON S. ATTARD D. JOHNSON N. ROSS DWLERS TAKING N K. WILLIAMS T. WOOD A. RUDGELEY G. PARRY P. SULLIVAN W. BALFOUR N. DAY K. CHEVELL J. AITKEN | 511 507 503 501 MORE THA TOTAL 87 69 67 66 65 62 59 59 59 58 | 511 503 37 N 50 W 1ST - 69 - 66 65 62 - 50 | 464 ICKETS 2ND 7 - 67 - 59 26 | - 93 - 3RD - 80 - - - - - - 33 - | - SEASON 4TH - - - - - - - - - - - - - - - - - - - | | 2007-08 1999-00 2009-10 2008-09 SEASON 1966-67 1990-91 1965-66 1956-57 2002-03 1957-58 1960-61 1966-67 1957-58 |
| C. WATSON S. ATTARD D. JOHNSON N. ROSS DWLERS TAKING N K. WILLIAMS T. WOOD A. RUDGELEY G. PARRY P. SULLIVAN W. BALFOUR N. DAY K. CHEVELL J. AITKEN K. WILLIAMS | 511 507 503 501 MORE THA TOTAL 87 69 67 66 65 62 59 59 59 58 57 | 511 503 37 N 50 W 1ST - 69 - 66 65 62 - 50 - 50 - | 464 ICKETS 2ND 7 - 67 - 59 26 | - 93 - 3RD - 80 - - - - - - 33 - | | | 2007-08 1999-00 2009-10 2008-09 SEASON 1966-67 1990-91 1965-66 1956-57 2002-03 1957-58 1960-61 1966-67 1957-58 1965-66 |
| C. WATSON S. ATTARD D. JOHNSON N. ROSS DWLERS TAKING N K. WILLIAMS T. WOOD A. RUDGELEY G. PARRY P. SULLIVAN W. BALFOUR N. DAY K. CHEVELL J. AITKEN K. WILLIAMS G. PARRY | 511 507 503 501 MORE THA TOTAL 87 69 67 66 65 62 59 59 58 59 58 57 55 | 511 503 37 N 50 W 1ST - 69 - 66 65 62 - 50 - 55 | 464 ICKETS 2ND 7 - 67 - 59 26 | - 93 - 3RD - 80 - - - - - - 33 - | | - | 2007-08 1999-00 2009-10 2008-09 SEASON 1966-67 1990-91 1965-66 1956-57 2002-03 1957-58 1960-61 1966-67 1957-58 1965-66 1953-54 |
| C. WATSON S. ATTARD D. JOHNSON N. ROSS DWLERS TAKING N K. WILLIAMS T. WOOD A. RUDGELEY G. PARRY P. SULLIVAN W. BALFOUR N. DAY K. CHEVELL J. AITKEN K. WILLIAMS G. PARRY G. PARRY | 511 507 503 501 MORE THA TOTAL 87 69 67 66 65 62 59 59 58 57 55 55 | 511 503 37 N 50 W 1ST - 69 - 66 65 62 - 50 - 55 55 | 464 ICKETS 2ND 7 - 67 - 59 26 8 - - - - - - - - - - - - - | - 93 - 3RD - 80 - - - - - - - - - 33 - - - - - - - - - | | | 2007-08 1999-00 2009-10 2008-09 SEASON 1966-67 1990-91 1965-66 1956-57 2002-03 1957-58 1960-61 1966-67 1957-58 1965-66 1953-54 1957-58 |
| C. WATSON S. ATTARD D. JOHNSON N. ROSS DWLERS TAKING N K. WILLIAMS T. WOOD A. RUDGELEY G. PARRY P. SULLIVAN W. BALFOUR N. DAY K. CHEVELL J. AITKEN K. WILLIAMS G. PARRY G. PARRY G. PARRY | 511 507 503 501 MORE THA TOTAL 87 69 67 66 65 62 59 59 59 58 57 55 55 55 54 | 511 503 37 N 50 W 1ST - 69 - 66 65 62 - 50 - 55 55 54 | 464 ICKETS 2ND 7 - - 59 26 8 - - - - - - - - - - - - - | 93 93 IN A S 3RD 80 - - - - - - - - - - - - - | | | 2007-08 1999-00 2009-10 2008-09 SEASON 1966-67 1990-91 1965-66 1956-57 2002-03 1957-58 1960-61 1966-67 1957-58 1965-66 1953-54 1957-58 1958-59 |
| C. WATSON S. ATTARD D. JOHNSON N. ROSS DWLERS TAKING N K. WILLIAMS T. WOOD A. RUDGELEY G. PARRY P. SULLIVAN W. BALFOUR N. DAY K. CHEVELL J. AITKEN K. WILLIAMS G. PARRY G. PARRY G. PARRY A. RUDGELEY | 511 507 503 501 MORE THA TOTAL 87 69 67 66 65 62 59 59 59 59 59 59 55 55 55 55 54 54 | 511 503 37 N 50 W 1ST - 69 - 66 65 62 - 50 - 55 55 54 48 | 464 ICKETS 2ND 7 - - 59 26 8 - - - - - - - - - - - - - | - 93 - - 3RD 80 - - - - - - - - - - 33 - 57 - - - - - - - - - - - - - - - - - | | | 2007-08 1999-00 2009-10 2008-09 SEASON 1966-67 1990-91 1965-66 1956-57 2002-03 1957-58 1960-61 1966-67 1957-58 1965-66 1953-54 1957-58 1958-59 1967-68 |
| C. WATSON S. ATTARD D. JOHNSON N. ROSS DWLERS TAKING N K. WILLIAMS T. WOOD A. RUDGELEY G. PARRY P. SULLIVAN W. BALFOUR N. DAY K. CHEVELL J. AITKEN K. WILLIAMS G. PARRY G. PARRY A. RUDGELEY G. PARRY | 511 507 503 501 MORE THA TOTAL 87 69 67 66 65 62 59 59 59 58 57 55 55 55 55 55 54 54 54 | 511 503 37 N 50 W 1ST - 69 - 66 65 62 - 50 - 55 55 54 48 54 | 464 ICKETS 2ND 7 - - 59 26 8 - - - - - - - - - - - - - | - 93 - 3RD 80 - - - - - - - - - - - - - - - - - - | | | 2007-08 1999-00 2009-10 2008-09 SEASON 1966-67 1990-91 1965-66 1956-57 2002-03 1957-58 1960-61 1966-67 1957-58 1965-66 1953-54 1957-58 1958-59 1967-68 1965-66 |
| C. WATSON S. ATTARD D. JOHNSON N. ROSS DWLERS TAKING N K. WILLIAMS T. WOOD A. RUDGELEY G. PARRY P. SULLIVAN W. BALFOUR N. DAY K. CHEVELL J. AITKEN K. WILLIAMS G. PARRY G. PARRY G. PARRY A. RUDGELEY G. PARRY R. HALL | 511 507 503 501 MORE THA TOTAL 87 69 67 66 65 62 59 59 59 58 57 55 55 55 55 55 54 54 54 54 53 | 511 - 503 37 N 50 W 1ST - 69 - 66 65 62 - 50 - 55 55 54 48 54 53 | 464 ICKETS 2ND 7 - 67 - 59 26 8 - - - 6 - - 6 - - - | - 93 - 3RD 80 - - - - - - - - - - - - - - - - - - | | | 2007-08 1999-00 2009-10 2008-09 SEASON 1966-67 1990-91 1965-66 1956-57 2002-03 1957-58 1960-61 1966-67 1957-58 1965-66 1953-54 1958-59 1967-68 1965-66 1962-63 |
| C. WATSON S. ATTARD D. JOHNSON N. ROSS DWLERS TAKING N K. WILLIAMS T. WOOD A. RUDGELEY G. PARRY P. SULLIVAN W. BALFOUR N. DAY K. CHEVELL J. AITKEN K. WILLIAMS G. PARRY G. PARRY G. PARRY A. RUDGELEY G. PARRY R. HALL R. HOLMES | 511 507 503 501 MORE THA TOTAL 87 69 67 66 65 62 59 59 58 57 55 55 55 55 55 55 55 54 54 54 53 53 | 511 503 37 N 50 W 1ST - 69 - 66 65 62 - 50 - 55 55 54 48 54 53 3 | 464 ICKETS 2ND 7 - 67 - 59 26 8 - - - 6 - - 6 - - - | - 93 - 3RD 80 - - - - - - - - - - - - - - - - - - | | | 2007-08 1999-00 2009-10 2008-09 SEASON 1966-67 1990-91 1965-66 1956-57 2002-03 1957-58 1960-61 1966-67 1957-58 1965-66 1953-54 1957-58 1965-66 1965-66 1965-66 1962-63 1966-67 |
| C. WATSON S. ATTARD D. JOHNSON N. ROSS DWLERS TAKING N K. WILLIAMS T. WOOD A. RUDGELEY G. PARRY P. SULLIVAN W. BALFOUR N. DAY K. CHEVELL J. AITKEN K. WILLIAMS G. PARRY G. PARRY G. PARRY G. PARRY R. HOLMES D. HARVEY | 511 507 503 501 MORE THA TOTAL 87 69 67 66 65 62 59 59 58 57 55 55 55 55 55 55 55 55 55 55 55 55 | 511 503 37 N 50 W 1ST - 69 - 66 65 62 - 55 55 54 48 54 53 3 53 | 464 ICKETS 2ND 7 - 67 - 59 26 8 - - - 6 - - 6 - - - | - 93 - 3RD 80 - - - - - - - - - - - - - - - - - - | | | 2007-08 1999-00 2009-10 2008-09 SEASON 1966-67 1990-91 1965-66 1956-57 2002-03 1957-58 1960-61 1966-67 1957-58 1965-66 1953-54 1957-58 1958-59 1967-68 1965-66 1962-63 1966-67 1980-81 |
| C. WATSON S. ATTARD D. JOHNSON N. ROSS DWLERS TAKING N K. WILLIAMS T. WOOD A. RUDGELEY G. PARRY P. SULLIVAN W. BALFOUR N. DAY K. CHEVELL J. AITKEN K. WILLIAMS G. PARRY G. PARRY G. PARRY G. PARRY R. HALL R. HOLMES D. HARVEY D. HARVEY | 511 507 503 501 MORE THA TOTAL 87 69 67 66 65 62 59 58 57 55 54 53 53 53 | 511 503 37 N 50 W 1ST - 69 - 66 65 62 - 55 55 54 48 54 53 3 53 53 | 464 ICKETS 2ND 7 - - - - - - - - - - - - - | 93 93 IN A S 3RD 80 - - - - - - - - - - - - - | | | 2007-08 1999-00 2009-10 2008-09 SEASON 1966-67 1990-91 1965-66 1956-57 2002-03 1957-58 1960-61 1966-67 1953-54 1965-66 1953-54 1957-58 1965-66 1965-68 1965-68 1965-66 1962-63 1966-67 1980-81 1985-86 |
| C. WATSON S. ATTARD D. JOHNSON N. ROSS DWLERS TAKING N K. WILLIAMS T. WOOD A. RUDGELEY G. PARRY P. SULLIVAN W. BALFOUR N. DAY K. CHEVELL J. AITKEN K. WILLIAMS G. PARRY G. PARRY G. PARRY G. PARRY R. HALL R. HOLMES D. HARVEY D. HARVEY S. GUTHRIE | 511 507 503 501 MORE THA TOTAL 87 69 67 66 65 62 59 58 57 55 54 54 53 53 53 53 53 | 511 503 37 N 50 W 1ST - 69 - 66 65 62 - 50 - 55 55 54 48 54 53 3 53 19 | 464 ICKETS 2ND 7 - - - - - - - - - - - - - | 93 93 IN A S 3RD 80 - - - - - - - - - - - - - | | | 2007-08 1999-00 2009-10 2008-09 SEASON 1966-67 1990-91 1965-66 1956-57 2002-03 1957-58 1960-61 1965-66 1953-54 1965-66 1953-54 1957-58 1965-66 1953-54 1957-58 1965-66 1962-63 1966-67 1980-81 1985-86 |
| C. WATSON S. ATTARD D. JOHNSON N. ROSS DWLERS TAKING N K. WILLIAMS T. WOOD A. RUDGELEY G. PARRY P. SULLIVAN W. BALFOUR N. DAY K. CHEVELL J. AITKEN K. WILLIAMS G. PARRY G. PARRY G. PARRY G. PARRY A. RUDGELEY G. PARRY R. HALL R. HOLMES D. HARVEY D. HARVEY S. GUTHRIE M. PARRY | 511 507 503 501 MORE THA TOTAL 87 69 67 66 65 62 59 58 57 55 54 54 53 53 53 52 | 511 503 37 N 50 W 1ST - 69 - 66 65 62 - 50 - 55 55 54 48 54 48 54 53 3 53 19 52 | 464 ICKETS 2ND 7 - 67 - 59 26 8 - - 59 26 8 - - 59 26 8 - - 59 26 8 - - 59 26 8 - - 59 26 8 - - 59 26 8 - - - 59 26 8 - - - 59 26 8 - - - - - - - - - - - - - | 93 93 IN A S 3RD 80 - - - - - - - - - - - - - | | | 2007-08 1999-00 2009-10 2008-09 SEASON 1966-67 1990-91 1965-66 1956-57 2002-03 1957-58 1960-61 1966-67 1957-58 1965-66 1953-54 1957-58 1965-66 1962-63 1966-67 1980-81 1985-86 1985-86 1985-86 |
| C. WATSON S. ATTARD D. JOHNSON N. ROSS DWLERS TAKING N K. WILLIAMS T. WOOD A. RUDGELEY G. PARRY P. SULLIVAN W. BALFOUR N. DAY K. CHEVELL J. AITKEN K. WILLIAMS G. PARRY G. PARRY G. PARRY G. PARRY G. PARRY S. RUDGELEY G. PARRY R. HALL R. HOLMES D. HARVEY D. HARVEY S. GUTHRIE M. PARRY S. MEIER I. KAHN | 511 507 503 501 MORE THA TOTAL 87 69 67 66 65 62 59 59 59 59 58 57 55 55 55 54 54 54 54 54 53 53 53 53 53 52 52 52 | 511 503 37 N 50 W 1ST - 69 - 66 65 62 - 50 - 55 55 54 48 54 53 3 53 19 52 52 | 464 ICKETS 2ND 7 - 67 - 59 26 8 - - 59 26 8 - - 59 26 8 - - 59 26 8 - - 59 26 8 - - - 59 26 8 - - - - - - - - - - - - - | 93 93 IN A S 3RD 80 - - - - - - - - - - - - - | | | 2007-08 1999-00 2009-10 2008-09 SEASON 1966-67 1990-91 1965-66 1956-57 2002-03 1957-58 1966-61 1966-67 1957-58 1965-66 1953-54 1957-58 1965-66 1963-54 1957-58 1965-66 1962-63 1966-67 1980-81 1985-86 1985-86 1985-86 |
| C. WATSON S. ATTARD D. JOHNSON N. ROSS DWLERS TAKING N K. WILLIAMS T. WOOD A. RUDGELEY G. PARRY P. SULLIVAN W. BALFOUR N. DAY K. CHEVELL J. AITKEN K. WILLIAMS G. PARRY G. PARRY G. PARRY G. PARRY A. RUDGELEY G. PARRY R. HALL R. HOLMES D. HARVEY D. HARVEY S. GUTHRIE M. PARRY S. MEIER I. KAHN P. BAMBURY | 511 507 503 501 MORE THA TOTAL 87 69 67 66 65 62 59 58 57 55 54 54 53 53 53 52 52 52 52 | 511 503 37 N 50 W 1ST - 69 - 66 65 62 - 55 55 54 48 54 48 54 53 3 53 19 52 52 - | 464 ICKETS 2ND 7 - 67 - 59 26 8 - - 59 26 8 - - 59 26 8 - - 59 26 8 - - 59 26 8 - - - 59 26 8 - - - - - - - - - - - - - | - 93 - 93 - 3RD - 80 - - - - - - - - - - - - - - - - - | | | 2007-08 1999-00 2009-10 2008-09 SEASON 1966-67 1990-91 1965-66 1956-57 2002-03 1957-58 1960-61 1966-67 1957-58 1965-66 1953-54 1965-66 1965-66 1962-63 1966-67 1980-81 1985-86 1985-86 1954-55 1951-52 2009-10 1965-66 |
| C. WATSON S. ATTARD D. JOHNSON N. ROSS DWLERS TAKING N K. WILLIAMS T. WOOD A. RUDGELEY G. PARRY P. SULLIVAN W. BALFOUR N. DAY K. CHEVELL J. AITKEN K. WILLIAMS G. PARRY G. PARRY G. PARRY G. PARRY G. PARRY R. HALL R. HOLMES D. HARVEY D. HARVEY S. GUTHRIE M. PARRY S. MEIER I. KAHN P. BAMBURY K. WOODCROFT | 511 507 503 501 MORE THA TOTAL 87 69 67 66 65 62 59 58 57 55 54 54 53 53 53 52 52 52 52 | 511 503 37 N 50 W 1ST - 69 - 66 65 62 - 55 55 54 48 54 53 3 53 53 19 52 52 - - | 464 ICKETS 2ND 7 - 67 - 59 26 8 - - 50 - 52 - - - - - - - - - - - - - | - 93 - 3RD 80 - - - - - - - - - - - - - - - - - - | | | 2007-08 1999-00 2009-10 2008-09 SEASON 1966-67 1990-91 1965-66 1956-57 2002-03 1957-58 1960-61 1966-67 1957-58 1965-66 1965-66 1965-63 1965-66 1962-63 1966-67 1980-81 1985-86 1985-86 1985-86 1985-85 1951-52 2009-10 1965-66 1964-65 |
| C. WATSON S. ATTARD D. JOHNSON N. ROSS DWLERS TAKING N K. WILLIAMS T. WOOD A. RUDGELEY G. PARRY P. SULLIVAN W. BALFOUR N. DAY K. CHEVELL J. AITKEN K. WILLIAMS G. PARRY G. PARRY G. PARRY G. PARRY G. PARRY R. HALL R. HOLMES D. HARVEY D. HARVEY D. HARVEY S. GUTHRIE M. PARRY S. MEIER I. KAHN P. BAMBURY K. WOODCROFT F. MOLSKI | 511 507 503 501 MORE THA TOTAL 87 69 67 66 65 62 59 58 57 55 54 54 53 53 53 52 52 52 52 52 52 52 52 52 52 52 52 52 52 52 52 52 52 51 | 511 503 37 N 50 W 1ST - 69 - 66 65 62 - 55 55 54 48 54 53 3 53 19 52 52 - - - - - - - - - - - - - | 464 ICKETS 2ND 7 - 67 - 59 26 8 - 59 26 8 - 59 26 8 - 59 26 8 - 59 26 8 - 59 26 8 - 59 26 8 - 59 26 8 - 59 26 8 - 59 26 8 - 59 26 8 - 59 26 8 - 59 26 8 - 59 26 8 - 59 26 8 - 59 26 8 - 59 26 8 - 59 26 8 - 59 26 8 - 50 - 50 26 8 - 50 - 50 - 50 26 8 - 50 - 52 - 5 - 5 - 5 - 5 - 5 - 5 - 5 - 5 - - 5 - - - 5 - - - - - - - - - - - | - 93 - 93 - 3RD - 80 - - - - - - - - - - - - - - - - - | | | 2007-08 1999-00 2009-10 2008-09 SEASON 1966-67 1990-91 1965-66 1956-57 2002-03 1957-58 1960-61 1966-67 1957-58 1965-66 1965-54 1965-66 1965-66 1965-66 1980-81 1985-86 1985-86 1985-86 1985-86 1985-86 1951-52 2009-10 1965-66 1964-65 1971-72 |
| C. WATSON S. ATTARD D. JOHNSON N. ROSS DWLERS TAKING N K. WILLIAMS T. WOOD A. RUDGELEY G. PARRY P. SULLIVAN W. BALFOUR N. DAY K. CHEVELL J. AITKEN K. WILLIAMS G. PARRY G. PARRY G. PARRY G. PARRY G. PARRY R. HALL R. HOLMES D. HARVEY D. HARVEY S. GUTHRIE M. PARRY S. MEIER I. KAHN P. BAMBURY K. WOODCROFT F. MOLSKI I. JOHNSON | 511 507 503 501 MORE THA TOTAL 87 69 67 66 65 62 59 58 57 55 54 53 53 53 52 52 52 52 52 52 51 | 511 503 37 N 50 W 1ST - 69 - 66 65 62 - 50 - 55 55 54 48 54 53 3 53 19 52 52 - 51 | 464 ICKETS 2ND 7 - 67 - 59 26 8 - - 50 - 52 - - - - - - - - - - - - - | - 93 - 93 - 3RD - 80 - - - - - - - - - - - - - - - - - | | | 2007-08 1999-00 2009-10 2008-09 SEASON 1966-67 1990-91 1965-66 1956-57 2002-03 1957-58 1960-61 1966-67 1957-58 1965-66 1953-54 1957-58 1965-66 1962-63 1966-67 1980-81 1985-86 1965-66 1964-65 1951-52 2009-10 1965-66 1964-65 1971-72 1979-80 |
| C. WATSON S. ATTARD D. JOHNSON N. ROSS DWLERS TAKING N K. WILLIAMS T. WOOD A. RUDGELEY G. PARRY P. SULLIVAN W. BALFOUR N. DAY K. CHEVELL J. AITKEN K. WILLIAMS G. PARRY G. PARRY G. PARRY G. PARRY G. PARRY R. HALL R. HOLMES D. HARVEY D. HARVEY D. HARVEY S. GUTHRIE M. PARRY S. MEIER I. KAHN P. BAMBURY K. WOODCROFT F. MOLSKI | 511 507 503 501 MORE THA TOTAL 87 69 67 66 65 62 59 58 57 55 54 54 53 53 53 52 52 52 52 52 52 52 52 52 52 52 52 52 52 52 52 52 52 51 | 511 503 37 N 50 W 1ST - 69 - 66 65 62 - 55 55 54 48 54 53 3 53 19 52 52 - - - - - - - - - - - - - | 464 ICKETS 2ND 7 - 67 - 59 26 8 - - 50 - 52 - - - - - - - - - - - - - | - 93 - 93 - 3RD - 80 - - - - - - - - - - - - - - - - - | | | 2007-08 1999-00 2009-10 2008-09 SEASON 1966-67 1990-91 1965-66 1956-57 2002-03 1957-58 1960-61 1966-67 1957-58 1965-66 1965-54 1965-66 1965-66 1965-66 1980-81 1985-86 1985-86 1985-86 1985-86 1985-86 1951-52 2009-10 1965-66 1964-65 1971-72 |

BATSMEN SCORING MORE THAN 500 RUNS IN A SEASON

CLUB STATISTICS FOR ALL GRADES

ALL PARTNERSHIPS OF 150 RUNS

| | | | | | | <u></u> | | |
|--------------|------------|-------------------------|-------------------|-----------------------|----------|-----------------|--------------|---------------|
| <u>SCORE</u> | <u>WKT</u> | PARTNERSHIP | | | | <u>OPPONENT</u> | <u>GRADE</u> | <u>SEASON</u> |
| 279 | (9th) | M. WAKEFORD | & | D. BURTON | v's | NTH WEST SYDNEY | 3RD | 2007-08 |
| 278* | (2nd) | T. SANDERSON | & | G. RYAN | v's | STRATHFIELD | 4TH | 1986-87 |
| 245 | (8th) | B. DONALDSON | & | D. WOOD | v's | GEORGES RIVER | 1ST | 2006-07 |
| 229* | (3rd) | G. PARRY | & | B. RAE | v's | LANE COVE | 1ST | 1959-60 |
| 202* | (2nd) | T. ROSS | & | S. MORTLOCK | v's | LINDFIELD | 5 TH | 2002-03 |
| 199** | (5th) | M.COLLISON / B. D | AVISON | V / P. SULLIVAN | v's | EPPING | 1ST | 2004-05 |
| 198 | (4th) | B. DONALDSON | & | C. WATSON | v's | NTH WEST SYDNEY | 1ST | 2006-07 |
| 192* | (5th) | N. TAYLOR | & | B. DONALDSON | v's | MACQUARIE UNI | 1ST | 2009-10 |
| 189* | (3rd) | S. GITTE | & | S. BELL | v's | STRATHFIELD | 4TH | 2008-09 |
| 189 | (2nd) | R. SINGH | & | N. HADDAD | v's | GEORGES RIVER | 5 TH | 2008-09 |
| 182* | (3rd) | G. WESTERBERG | & | G. WADE | v's | PENNANT HILLS | 4TH | 1982-83 |
| 182* | (4th) | C. WATSON | & | M. COLLISON | v's | GEORGES RIVER | 1ST | 2002-03 |
| 181* | (2nd) | C. WHITE | & | G. KASSIS | v's | STRATHFIELD | 1ST | 1989-90 |
| 180* | (2nd) | G. PARRY | & | A. INGLEBY | v's | CANTERBURY | 1ST | 1956-57 |
| 179* | (6th) | B. BALFOUR | & | G. PARRY | v's | RYDE | 1ST | 1957-58 |
| 178* | (1st) | D. NOYES | & | P. PERKINS | v's | EPPING | 2ND | 1968-69 |
| 178* | (4th) | G. PARRY | & | L. HOWARD | v's | ROSEVILLE | 1ST | 1958-59 |
| 178 | (3rd) | R. ANANDAPPA | & | C. NOVOSEL | v's | SOUTHERN DIST. | 4TH | 2004-05 |
| 177* | (5th) | J. NOVOSEL | & | S. FREEMAN | v's | SOUTHERN DIST. | 2ND | 2007-08 |
| 177 | (6th) | T. ROSS | & | C. BRAZZELL | v's | GEORGES RIVER | 4TH | 2011-12 |
| 174 | (2nd) | J. ALVAREZ | & | G. KASSIS | v's | CANTERBURY | 1ST | 1988-89 |
| 174 | (1st) | D. HARVEY | & | R. JANCZUK | v's | BURWOOD | 2ND | 1975-76 |
| 170** | (1st) | M. TROY / M. WOO | D / B. T A | ARLINTON | v's | BEXLEY | 1ST | 1994-95 |
| 168 | (2nd) | N. DEERY | & | I. COWAN | v's | WARRINGAH | 4TH | 2001-02 |
| 167* | (5th) | L. MARKS | & | L. FRY | v's | BURWOOD | 1ST | 1968-69 |
| 164* | (4th) | G. KENNY | & | T. BYRNES | v's | BURWOOD | 3RD | 1986-87 |
| 162 | (6th) | D. ALDERTON | & | R. PARNELL | v's | CANT-BEXLEY | 1ST | 2001-02 |
| 160* | (7th) | C. WATSON | & | B. DONALDSON | v's | PENNANT HILLS | 1ST | 2003-04 |
| 160* | (2nd) | N. SOUTH | & | D.RICE | v's | PENNANT HILLS | 2ND | 2010-11 |
| 159 | (5th) | G. PARRY | & | P.WOOD | v's | EPPING | 1ST | 1965-66 |
| 159 | (1st) | N. ROSS | & | S. COOK | v's | GEORGES RIVER | 3RD | 2011-12 |
| 158* | (4th) | S. ABERCROMBIE | & | A. PICO | v's | WARRINGAH | 2ND | 1991-92 |
| 158* | (8th) | M. WAKEFORD | & | P. BASTOW | v's | BURWOOD | 3RD | 2008-09 |
| 153* | (6th) | P. PERCEY | & | R. HOLMES | v's | BEXLEY | 2ND | 1966-67 |
| 153 | (4th) | M. WARD | & | K. WICKS | v's | STRATHFIELD | 1ST | 1996-97 |
| 153 | (4th) | R. LOPEZ | & | A. LOVERIDGE | v's | LINDFIELD | 3RD | 1998-99 |
| 153 | (1st) | N. TAYLOR | & | N. ROSS | v's | ROSEVILLE | 1ST | 2009-10 |
| 153* | (1st) | C. WHEATLEY | & | M. ALVAREZ | v's | SOUTHERN DIST. | 3RD | 2010-11 |
| 152* | (1st) | S. BLOMFIELD | & | W. SHEARGOLD | v's | STRATHFIELD | 4TH | 1986-87 |
| 152* | (1st) | D. PERKINS | & | G. PARRY | v's | ROSEVILLE | 1ST | 1953-54 |
| 152 | (2nd) | S. BLOMFIELD | & | J. HARRIS | v's | BAULKHAM HILLS | 4TH | 1987-88 |
| 151*# | (5th) | D. HARVEY | & | D. NOYES | v's | LANE COVE | 4TH | 1984-85 |
| 151* | (1st) | J. KHALIFEH | & | P. LEACY | v's | CANTERBURY | 3RD | 1971-72 |
| 151* | (1st) | D. ARTHUR | & | W. SAUNDERS | v's | ROSEV-GORDON | 5 TH | 2001-02 |
| 150 | (3rd) | M. PARRY | & | K. LEE | v's | RYDE | 1ST | 1951-52 |
| 150* | (7th) | M. SCHOLES | & | G. LANGFORD | v's | MACQUARIE UNI | 5 TH | 2003-04 |
| 150 | (5th) | M. COLLISON | & | B. DONALDSON | v's | MACQUARIE UNI | 1ST | 2004-05 |
| | | | | | | - | | |
| | * | Signifies this partners | ship is a | record for that wicke | et in th | nat grade. | | |

Signifies this partnership is a record for that wicket in that grade. **

Signifies batsman retired hurt.

#

Signifies this partnership is a record in a final.

| SCORE ALASE OPPONENT GRADE SLAND 30° L. DONALDON 10 GENERGE APPER 157 20.002 177 L. MANDEPN 10 GENERGE APPER 157 20.002 177 C. WANDEPN 10 GENERGE APPER 157 20.002 177 C. WANDEPN 10 GENERGE APPER 157 20.002 179 F. LAPEZ 10 MACULABE INN 100 100.002 199 F. LAPEZ 10 MACULABE INN 107 20.002 198 C. ATTRICK 10 MACULABE INN 107 20.002 198 C. MANDEN 10 MACULABE INN 107 20.002 198 C. MANDEN 10 MACULABE INN < | | CENTURIES | SCORED | SINCE | CLUB'S INCEPT | ION (1951-52) Total 2 | 11 | |
|---|-------|--------------|--------|-------|------------------------|-----------------------|---------|---------------|
| 2000C. WATNONWATCH NOTTINETSNTNTNO.1711D. ANDANTY,N. SOLANDATY,N. SOLANDATY,N. SOLANDATY,N. SOLANDATY,1712D. ANDANTY,N. SOLANDATY,N. SOLANDATY,N. SOLANDATY,N. SOLANDATY,1711D. ANDATY,N. SOLANDATY,N. SOLANDATY,N. SOLANDATY,N. SOLANDATY,1711D. ANDATY,N. SOLANDATY,N. SOLANDATY,N. SOLANDATY,N. SOLANDATY,1711D. ANDATY,N. SOLANDATY,N. SOLANDATY,N. SOLANDATY,N. SOLANDATY,1712D. C. SOLANDATY,N. SOLANDATY,N. SOLANDATY,N. SOLANDATY,N. SOLANDATY,1714D. C. SOLANDATY,N. SOLANDATY,N. SOLANDATY,N. SOLANDATY,N. SOLANDATY,1715D. C. SOLANDATY,N. SOLANDATY,N. SOLANDATY,N. SOLANDATY,N. SOLANDATY,1716D. SOLANDATY,N. SOLANDATY,N. SOLANDATY,N. SOLANDATY,N. SOLANDATY,1717D. SOLANDATY,N. SOLANDATY,N. SOLANDATY,N. SOLANDATY,N. SOLANDATY,1718D. SOLANDATY,N. SOLANDATY,N. SOLANDATY,N. SOLANDATY,N. SOLANDATY,1718D. SOLANDATY,N. SOLANDATY,N. SOLANDATY,N. SOLAND | SCORE | NAME | | | <u>OPPONENT</u> | GRADE | SEASON | |
| 17.97C. NANDAPP0.0.0000000017.972.0000017.97C. NATENON0.0.0000000017.972.000017.97L. ALTEUR0.0.000000017.972.000017.97L. LOPEZ0.0.000000017.972.000017.97L. LOPEZ0.0.000000017.972.000017.97L. LOPEZ0.0.00000017.972.000017.97L. LOPEZ0.0.00000017.972.000017.97L. LOPEZ0.0.00000017.972.000017.97L. LOPEZ0.0.00000017.972.000018.97L. DERTENO0.0.00000017.972.000018.97L. DERTENO0.0.00000017.972.000019.97L. DERTENO0.0.00000017.972.000019.97L. DERTENO0.0.00000017.972.000019.97L. DERTENO0.0.00000017.972.000019.97L. DERTENO0.0.00000017.972.000019.97L. DERTENO0.0.00000017.972.000019.97L. DERTENO0.0.000000017.972.000019.97L. DERTENO0.0.000000017.972.000019.97L. DERTENO0.0.000000017.972.000019.97C. DERTENO0.0.0000000017.972.000019.97DERTENO0.0.000000 | | | | | | | | |
| 177C. WATNONN. MACUALLM. ELENCEN. M. 200.00178E. LOPEZN. MACUALLN. M. M. 199.00199.001797E. LOPEZN. MACUALLN. M. 199.00199.001798E. LOPEZN. MACUALLN. M. 199.00199.001799E. LOPEZN. MACUALLN. M. 199.00199.001799E. LOPEZN. MACUALLN. M. 199.00199.001790E. LOPEZN. MACUALLN. M. 199.00199.001791E. LOPEZN. MACUALLN. M. 199.00199.001792E. LOPEZN. MACUALLN. M. 199.00199.001793E. LOPEZN. MACUALLN. M. 199.00199.001794E. LOPEZN. MACUALLN. M. 199.00199.001794E. LOPEZN. MACUALLN. M. 199.00199.001794E. LOPEZN. MACUALLN. M. 199.00199.001894G. RALAN. MACUALLN. M. 199.0 | | | | | | | | |
| 171 D.ARTHUR ** MACULASIN NO 994-9 189 A.CULASIN ** MACULASIN ** SIL 994-9 189 A.CULASIN ** PERSI FT 2014-1 189 A.LUBETON ** CANARA SIL 2014-1 189 A.LUBETON ** CANARA 2014-1 2014-1 180 C.NUNCOLASIN ** PERSI 800 2014-1 181 C.NUNCOLASIN ** PERSI 800 2014-1 183 B.ANALASIN ** PERSI 2014-1 2014-1 184 B.ANALASIN ** PERSI 2014-1 2014-1 184 C.NUNLASIN ** PERSI 2014-1 2014-1 184 C.NUNLASIN ** PERSI 2014-1 2014-1 184 A.NULASIN ** PERSI | 177 | C. WATSON | | v's | GEORGES RIVER | 1ST | 2002-03 | 675) <i>(</i> |
| IDPT.KOSSV.LNDPELDTH2004109M.COLLEONV.PEPELDYNDPERL109M.KAMLSTRATURELDND2005.04129R. MANNNDSTRATURELDND2005.04129R. MANNNDSTRATURELDND2005.04129R. MANNNDSTRATURELDND2005.04129G. KANNNDSTRATURELDND2005.04129G. KANNNDSTRATURELDND2005.04140R. MANNNDSTRATURELDND2005.04141R. MANNNDSTRATURELDND2005.04142R. MANNNDSTRATURELDND2005.04144R. MANNNDSTRATURELDND2005.04144G. KANNNDNDND205.04144G. KANNNDNDND205.04144G. KANNNDNDND205.04144G. KANNNDNDND205.04145G. KANNNDNDND205.04146G. KANNNDNDND205.04147G. KANNNDNDND205.04148G. KANNNDNDND205.04149G. KANNNDNDND205.04144G. KANNNDNDND205.04145G. KANNNDNDND205.04 <th></th> <th></th> <th></th> <th></th> <th></th> <th></th> <th></th> <th>SEMI</th> | | | | | | | | SEMI |
| 100N. COLLSON0PPROSSTNUMNUM1010CANNELLYNUMNUMNUMNUM1010NUMNUMNUMNUMNUM1010CANNETNUMNUMNUMNUM1010CANNETNUMNUMNUMNUM101CANNETNUMNUMNUMNUMNUM101CANNETNUMNUMNUMNUMNUM101CANNETNUMNUMNUMNUMNUM101CANNETNUMNUMNUMNUMNUM101CANNETNUMNUMNUMNUMNUM101CANNETNUMNUMNUMNUMNUM101NUMNUMNUMNUMNUMNUM101NUMNUMNUMNUMNUMNUM101NUMNUMNUMNUMNUMNUM101NUMNUMNUMNUMNUMNUM101NUMNUMNUMNUMNUMNUM101NUMNUMNUMNUMNUMNUM101NUMNUMNUMNUMNUMNUM101NUMNUMNUMNUMNUMNUM101NUMNUMNUMNUMNUMNUM101NUMNUMNUMNUMNUMNUM101NUMNUMNUMNU | | | | v's | MACQUARIE UNI | | | |
| BetC. WENTERBERG:V. STRATHERLDMDMDDMDDMDDBELS. GUTTEV. STRATHERLDMDD2005 0.BELS. GUTTEV. STRATHERLDMDD1006 57BELS. GUTTEV. STRATHERLDMDD1006 57BELG. KANSKV. STRATHERLDMDD1006 50BELG. KANSKV. STRATHERLDMDD1006 5 | | | | | | | | |
| 15.5R. LAKM0ROSATLE3002005-015.9C. NYNCOUN0PREAMEDIA4TH2005-015.9C. NYNCOUN0NUMENT TURNERTT2005-016.9C. NYNCOUN0NUMENT STURMER1TH2005-0716.7C. OTLANSON0NUMENT STURMER1TH2005-0716.4N. NALEDON0NUMENT STURMER1TH2005-0716.4N. NALEDON0NUMENT STURMER1TH2005-0716.4N. NALEDON0NUMENTAL1TH2005-0716.4N. NALEDON0NUMENTAL1TH2005-0716.4N. NALEDON0NUMENTAL1TH2005-0716.4N. NALEDON0NALEDONAL1TH1096-0716.4N. NALEDON0NALEDONAL1TH1096-0716.4N. NALEDON0NALEDONAL1TH1096-0716.4N. NALEDON0NALEDONAL1TH1096-0716.5N. NALEDON0NALEDONAL1TH1096-0716.6N. NALEDON0NALEDONAL1TH1096-0716.7N. NALEDON0NALEDONAL1TH1096-0716.8N. NALEDONAL0NALEDONAL1TH1096-0716.9N. NALEDONAL0NALEDONAL1TH1096-0716.9N. NALEDONAL0NALEDONAL1TH1096-0716.9N. NALEDONALNALEDONALNALEDONAL1 | | | 2 | | | | | |
| 1516. ALTER9. BORNTLEMDMD1086-71646. ALTANENNON0.STATUREDON4111086-7167C. CURANNON0.WARENCARHT2005-2167C. CURANNON0.WARENCARHT2005-2168V. MARTINO0.FINAL2001055-3168C. KANSEN0.WARENCAR2001055-3169C. KANSEN0.WARENCAR100200-4169C. KANSEN0.WARENCAR100200-4169C. KANSEN0.WARENCAR100200-4169C. KANSEN0.WARENCAR100200-4169C. KANSEN0.WARENCAR100200-4169C. KANSEN0.WARENCAR100200-4169C. KANSEN0.WARENCAR100200-4170C. KANSEN0.WARENCAR100200-4189D. REFERON0.WARENCAR100200-4189D. REFERON0.WARENCAR100200-4189D. REFERON0.WARENCAR100200-4189D. REFERON0.WARENCAR100200-4189D. REFERON0.WARENCAR100100-4189D. REFERON0.WARENCAR100100-4189D. REFERON0.WARENCAR100100-4189D. REFERON0.WARENCAR <td< th=""><th>155*</th><th>R. HAKIM</th><th>•</th><th>v's</th><th>ROSEVILLE</th><th>3RD</th><th>2005-06</th><th></th></td<> | 155* | R. HAKIM | • | v's | ROSEVILLE | 3RD | 2005-06 | |
| 150G. NYANSTRACTORYTHPHTPHT144B. NOALMONON4NUTLINEST STRUCTBCD2004-07147C. UTLANSON40RUENTY DELTYBCD2014-11146N. SOUTH40RUENTYBCD2014-11147M. MARDARD40NUTLINEST STRUCTBCD2014-11148M. MARDARD40NUTLINEST STRUCTBCD2014-11148M. MARDARD40NUTLINEST STRUCTBCD2014-11148R. MANLENDN40NUTLINEST STRUCTBCD2014-11149R. MANLENDN40NACCURARE UNILBCD2014-11149R. GANSEN40NACCURARE UNILBCD2014-11149C. WATNON40NARTHALLSBCT2014-01159R. GANSEN40NONTERIDBCT2014-01150D. FRENN40NONTERIDBCT2014-01150D. FRENN40NONTERIDBCT2014-01151R. KANAN40NONTERIDBCT2014-01152R. KANAN40NONTERIDBCT2014-01154R. KANAN40NONTERIDBCT2014-01154R. KANAN40NONTERIDBCT2014-01154R. KANAN40NONTERIDBCT2014-01154R. KANAN40NONTERIDBCT2014-01154R. KANAN40NONTERIDBCT2014-01 </th <th></th> <th></th> <th></th> <th></th> <th></th> <th></th> <th></th> <th></th> | | | | | | | | |
| 147 C. COWARDON VARENOARI 477 C. SURARDON VARENOARI 477 C. SURARDON VARENOARI 477 C. SURARDON VARENOARI 478 VARENOARI | 150 | G. RYAN | | | | | 1986-87 | |
| ibit NAME PENNATE HLAS ND 910-11 ibit KALENDE N MARENTA RD 307-30 ibit B. DONLDBON N MACCULARE UNIN IST 925-30 ibit P. ALANEN N LARE CONCULARE UNIN IST 926-30 ibit P. ALANEN N LARE CONC 320 307-30 ibit P. ALANEN N EPPENG IST 194-45 ibit P. ALENDEN N EPPENG IST 194-45 ibit P. ALENDEN N EPPENG IST 194-45 ibit P. ALENDEN N RODENTHILLS IST 194-45 ibit P. ALENDEN N RODENTHILLS IST 194-45 ibit P. ALENDEN N RODENTHILLS IST 194-45 ibit P. ALENDENTHILLS IST 194-45 194-45 ibit P. ALENDENTHILLS IST 194-45 ibit | | | | | | | | |
| ids N. WALKPORD N. N. TH WEST SYNERY NRD 207-38 idd D. PRAKNS N. MACQUARR INF. ST. 907-33 idd D. DOMADONS N. MACQUARR INF. ST. 907-33 idd G. KANSES N. CANTRERURY ST. 908-33 idd G. KANSES N. CANTRERURY ST. 908-33 idd G. KANSES N. CANTRERURY ST. 908-33 idd G. KANSES N. DERICALTE ST. 909-34 idd G. MANSON N. DERICALTE ST. 909-34 idd M. TENY N. DERICALTE ST. 999-30 idd G. WALSON N. DENNANT HILLS ST. 999-30 idd G. WALSON N. DENNANT HILLS ST. 999-30 idd G. WALSON N. DENNANT HILLS ST. 999-30 idd M. TEACT ST. 999-30 ST. idd M. TEACT ST. 999-30 ST. idd M | | | | | | | | |
| i+44 G.KANSIS vi. WARENCALT ND 195-56 FFAL 143 R. DOWALDBOW V. MARENCALT ST 202-64 202-64 144 G.KANSIS V. MARENCALT ST 202-64 202-64 149 C. WATSON V. MARENCALT ST 202-64 138 F.OWISON V. MARENCALT ST 202-64 138 R. FRANSON V. M. DONELLO ST 202-64 138 R. FRANSON V. M. DONELLO ST 202-64 134 C. WISON V. M. DONELLO ST 202-64 134 R. FRANSON V. M. DONELO ST | 145* | M. WAKEFORD | | v's | NTH WEST SYDNEY | 3RD | 2007-08 | |
| IA3R. DONALDON···M. ACQUARE UNIIST202-35IA4P. ANANK···V. RECOVERD307-08IA5C. WLESON···V. DEPNGIST1907-08IA5C. WLESON···V. DEPNGIST1907-08IA58T. DOWLES···V. MILHWEST YURKYRD2007-08IA58T. DOWLES···PENNGIST1907-08IA54D. BURTON···PENNGIST1907-08IA54C. WAISON···PENNGIST1907-08IA54C. WAISON···PENNGIST1997-03IA54C. WAISON···PENNGIST1997-03IA54C. WAISON···PENNGIST1997-03IA54PENNG···IST1994-03···IA54PENNGIST1997-03···1994-03IA54PENNG···IST2006-01···IA54PENNG···IST2006-01···IA54PENNG···IST2006-01···IA54PENNG···IST2006-01···IA55P. MOOD···IST2006-01···IA56PENNG···IST2006-01···IA57P. MOOD···IST2006-01···IA56P. MOOD···IST2006-01···IA56P. MOOD···IST2006-01··· | | | | | | | | FINAL |
| IndoG.KANSISV:C.ANTEBURYIST1988-99129C.WATSONV:WARDNAMIST1977-98128D. FURNSV:UNIVERSI1371979-99128D. FRANSONV:RONFELD1372003-04128C. WATSONV:RONFELD1372003-04128C. WATSONV:RONFELD1372003-04129R.RANSONV:RONFELD1372003-04121R.RANSONV:RONFELD1371999-09121*R.RANV:LONE COVE1371999-09131*R.PALANDONV:ROLEXIONN1371999-09131*R.PALANDONV:ROLEXIONN1371999-09132*R.PALANDONV:ROLEXIONN1371999-09134*R.PALANDONV:ROLEXIONN1371999-09135*R.TAUNSCINNYV:ROLEXIONN1371998-01136*R.TAUNSCINNYV:ROLEXIONN1371998-01137*R.TAUNSCINNYV:RORENON1371998-01138*R.TAUNSCINNYV:RORENON1371998-01139*R.TAUNSCINNYV:RORENON1371998-01139*R.TAUNSCINNYV:RORENON1371998-01139*R.TAUNSCINNYV:RORENON1372006-01139*R.TAUNSCINNYV:RORENON1372006-01139* | 143 | B. DONALDSON | | v's | MACQUARIE UNI | 1ST | 2002-03 | |
| IAS* D. BURTIN V. EPING IST 194-95 IAS* D. BURTIN V. LARMELID ISD 195-60 IAS D. PERKENN V. LARMELID ISD 195-60 IAS D. VATSON V. DENNATI HILLS IST 195-60 IAS C. VATSON V. DENNATI HILLS IST 199-60 IAS R.A.E. V. LANE COVE IST 199-60 IAS T. RONS V. BALACTIVIN HILLS IST 199-60 IAS R.A.MENON V. BALACTIVIN HILLS IST 199-60 IAS R.A.MENON V. BALACTIVIN HILLS IST 199-60 IAS R.A.MENON V. BENELY IST 199-60 IAS R.A.MENON V. BENEL | | | | | | | | |
| 138 D. BURTINN VI. NITH WEIT SYDNEY 3D 207.08 134 D. PERKINN VI. DAPPELD 3D Second 134 C. VATSON VI. DEPONATI HILLS 3D Second 134 C. VATSON VI. DEPONATI HILLS Second Second 134 R. RAK VI. DEPONATI HILLS Second Second 134 R. RAK VI. LANE COVE IST 199.40 134 R. RAK VI. LANE COVE IST 199.40 134 M. TROY VI. DEPONG IST 199.40 135 P. ARRY VI. DEPONG IST 199.40 136 D. PARKY VI. DEPONG IST 199.45 137 P. ARAKYON VI. DEPONG IST 200.41 137 D. RAKYON VI. DEPONG ISD 200.41 138 D. RAKYON VI. DEPONG IST | | | | | | | | |
| 188 C. KATSINN V. ROSENULE 3RD 200.04 112 D. MITCALEF. V. ROLADYD TIP 190.46 113 T. ROSS V. RACKTOWN TIP 190.46 114 R. FALANNO V. RALKINW TIP 190.47 114 R. FALANNO V. RACKTOWN TIP 190.47 114 R. FALANNO V. RALKINW TIP 190.47 129 D. ONESSON V. RACKTOWN TIP 190.47 129 D. ONESSON V. RACKTOWN TIP 200.40 129 D. ONESSON V. RACKTOWN TIP 200.40 129 D. ONESSON V. RACKTOWN TIP 200.40 129 N. MULDICIGIUY V. LANGERLIN TIP 200.40 125 R. WALDICIGIUY V. RACKTOWN TIP 200.40 125 N. MARSIALL V. REPING 3DD 200.40 125 R. WALDICIGIUY V. REPING 3DD 200.40 125 R. WALDICIGIUY V. REPING 3DD 200.40 124 A. ROSS V. RE | 138* | D. BURTON | | | NTH WEST SYDNEY | 3RD | 2007-08 | |
| 14 C. WATSON ** PENNANT HILLS IST 202-0 132* D. METCLIFF ** LASE COVE 187 193-40 131* F. RALE ** LASE COVE 187 193-40 131* F. PLALMNO ** BEXLEY 187 194-55 131* F. PLALMNO ** BEXLEY 187 194-55 139* G. PAREY ** BEXLEY 187 193-50 139* G. PAREY ** ROBENILE 187 193-50 139* D. PAREY ** ROBENILE 187 193-54 132* D. BUNCOM ** GEORGES REVER 187 200-01 137* N. WILLOCHBY ** LONDRICH 187 200-01 135* R. SOSS ** MACQUARLE DN 187 200-01 136* G. SMALL ** WARNORAH 187 200-01 135 R. SOSS ** MACQUARLE DN 180 | | | | | | | | |
| IA14 R.RAE vi LANE COVE IST 199:00 IB14 R.ROSS vi BALARTOWN TH 199:00 IB17 R.PALANDON vi BALIRIAM HILLS TH 199:00 IB29 G.PAREY vi BAURIAM HILLS TH 199:00 IB29 G.PAREY vi BOSTULES IST 195:59 IB29 G.PAREY vi BOSTULES IST 200:01 IB29 G.PAREY vi BOSTULES IST 200:01 IB24 R.PALASTONY vi BOSTULES IST 200:01 IB25 N.WOOD vi BORNSON IST 200:07 IB25 N.WOOD vi BORNSON IST 200:07 IB25 N.ROSS vi BORNSON IST 200:07 IB24 G.RAA Vi BORNSON IST 200:00< | 134 | C. WATSON | | v's | PENNANT HILLS | 1ST | 2003-04 | |
| 111* T. ROSS V BLACTOWN 4TH 199-90 121 M. TRON V BEXLEY 137 199-49 121 M. TRON V BEXLEY 137 199-49 129 G. FARRY V BEXLEY 137 199-49 129 G. FARRY V NOSSVLLE 137 209-40 129 D. JOHNSON V SOTHERN DETRICTS 137 200-40 129 D. JOHNSON V DEPING 511 200-40 129 D. JOHNSON V LINGREED 137 306-40 125 N. WALLOUTH V LINGREED 137 196-46 125 N. MARSHALL V EPING 137 196-46 125 N. MARSHALL V EPING 137 196-46 124 C. WALL V WENTWORTHYLLE 137 196-46 125 N. MARSHALL V BURTON 100-40 111 200-40 124 J. ATKINNO V EPING 137 200-40< | | B. RAE | | | LANE COVE | | | |
| IAI M. TROY V BEXLEY IST 199-80 129 G. FARKY VA ROSPULLE IST 199-80 129 G. FARKY VA ROSPULLE IST 199-80 129 G. FARKY VA ROSPULLE IST 199-84 129 R. RANNETON VA ROSPULLE IST 199-84 126 K. KARLEY VA LADREELD STI 199-84 125 F. WODD VA GEORGES RIVER IST 199-46 125 F. WODD VA GEORGES RIVER IST 199-46 125 S. MONS VA WARNYORTHYLLE IST 199-66 125 S. MONS VA MARNYORTHYLLE IST 199-67 124 G. RAVA VA BURNYORTHYLLE IST 199-67 124 J. ATKINSON VA LANE COVE RD 199-67 124 J. ATKINSON VA LANE COVE RD <td< th=""><th>131*</th><th>T. ROSS</th><th></th><th>v's</th><th>BLACKTOWN</th><th>4TH</th><th>1999-00</th><th></th></td<> | 131* | T. ROSS | | v's | BLACKTOWN | 4TH | 1999-00 | |
| 129 C. FARRY V: ROSTULE 157 1938-09 129 D. JOHNSON V: EPRING 5TI 2001-01 128 B. FRANKSTON V: EPRING 5TI 2001-01 129 N. WILLOUGINUS ILEGURED 115 2001-01 129 N. WILLOUGINUS V: EPRING 5TI 2006-01 125 P. WOOD V: EPRING 3RD 198-86 125 C. SMALL V: EPRING 3RD 198-86 124 C. KMALN V: MARCHARL 197-98 2006-01 124 C. KVAN W. BURWOOD 5TI 2008-03 2006-01 124 C. KVANS V: LANE COVE 3RD 1989-09 124 C. KVANS V: LANE COVE 3RD 1990-01 124 C. KVANS V: LANE COVE 3RD 1990-09 124 J. ATKINSON V: LANE COVE 3RD 1990-00 | 131 | M. TROY | | v's | BEXLEY | 1ST | 1994-95 | |
| 129 D. JOHNSON Vi SOUTHERN DETRICTS IST 200-10 127 N. WILLOUGHNY U. INCRELD STIL 300-10 127 N. WILLOUGHNY U. INCRELD STIL 300-10 125 N. MART VI DEPRED STIL 300-10 125 N. MARSHALL VI EPPING STIL 195-56 125 N. MARSHALL VI EPPING STIL 196-56 125 N. MARSHALL VI EPPING STIL 200-64 126 G. MARSHALL VI WARSHOLD STIL 200-64 126 G. MARSHALL VI WARSHOLD STIL 200-64 124 T. KOSS VI EMPING STIL 200-64 124 G. MARSNO VI EMPING STIL 200-64 124 G. MARSNO VI EANCOVE 3D1 200-64 124 G. MARSNO VI EANCOVE 3D1 200-64 <t< th=""><th></th><th></th><th></th><th></th><th></th><th></th><th></th><th></th></t<> | | | | | | | | |
| 12?* N. WILLOCGBY vi LUDPELD STH 20001 126* K. FARLEY Vie WENTWORTHVILLE IST 200547 125 F. WOOD Vie GEDREES RIVER IST 200546 125 W. MARALLL Vie EPING 307 19954 125 N. ROSS Vie EPING 307 19954 125 N. ROSS Vie ENTITIE 400549 200546 124* G. RVAN Vie BURNOOD 511 200541 124* T. ROSS Vie PENNORTHVILLE IST 200541 124 G. RVAN Vie BURNOOD 511 200541 124 G. RVAN Vie LANE COVE 300 200647 123* D. RURTON Vie LANE COVE 300 200647 123* J. ATKINSON Vie LANE COVE 300 200647 124* G. RVAN Vie BURNOO 300 | 129 | D. JOHNSON | | v's | SOUTHERN DISTRICTS | 1ST | 2009-10 | |
| Lb* K. F. ALLEY V. WENTWORTHVILLE IST 1984- L25* D. WOOD V. EPINK IST 200-07 L25 P. WOOD V. EPINK IST 199-56 L25 V. MARLILL V. EPINK IST 199-56 L25 N. ROSN WENNGCH IST 199-56 L25* N. ROSN WENNGCH IST 2005-60 L24* T. ROSN WENNGCHULE IST 1982-53 L34 C. WATSN WENNGCHULE IST 2005-60 L34 C. WATSN WENNGCHULE IST 2005-7 L34 J. ATKINSN WENTWORTHVILLE IST 2005-0 L34 J. ATKINSN LANECOVE 28D 2006-0 L34 J. ATKINSN LANECOVE 3D 2006-0 L34 J. ATKINSN WARENGAR 2D 100-67 L34 J. ATKINSN WARENGAR 2D 100-67 L34 <th></th> <th></th> <th>r</th> <th></th> <th></th> <th></th> <th></th> <th></th> | | | r | | | | | |
| 125 P. WOOD V: PEPING 1ST 1955-56 125 G.SMALL V: WARRINGAH 1ST 1994-55 125 G.SMALL V: WARRINGAH 1ST 1994-55 125 D.BURTON V: MACULARLIN 3D 2005-46 124 R.NOSS V: MACULARLIN 3D 2005-45 124 R.NOSN V: PEPING 1ST 2005-61 124 C.WATSON V: PEPING 3D 2006-01 124 J.LIDDLE V: LANE COVE 3D 2006-01 123 D.ATENSON V: LANE COVE 3D 2006-01 123 D.ATENSON V: LANE COVE 3D 2006-01 123 D.ATENSON V: LANE COVE 3D 2006-01 124 G.KNAN V: BURNCATTERCTS 3D 2006-01 124 N.VUANN V: BURNCATTERCTS 3D 2006-01 | | | | | | | | |
| 125 G.SMALL V. WARRINGAH IST 1949 125 N.ROSS V. NOSEVILLE 471 2005-06 124* G.RVAN V. MCQUARE UNI 3RD 2005-06 124* G.RVAN V. WENTWORTHVILLE 1ST 1205-16 124 C.AVATSON V. WENTWORTHVILLE 1ST 1205-16 124 C.AVATSON V. MENTOOR 1ST 2002-16 124 L.AVENSON V. LANE COVE SD 2006-07 123* J.ATKINSON V. LANE COVE 3RD 196-67 123* J.ARERACIMBLE V. WARRINGAH 2DD 106-67 123* J.ARERALL V. BURNOO 3RD 196-67 123 124* M.WILTON V. BURNOO 3RD 196-67 123 124 J.AVENTNESZ V. BURNOO 3RD 196-67 124 125 J.AVENTNESZ < | | | | | | | | |
| 125 N. ROS V. MACQUARE UNI 4TH 2008-09 124* G. RYAN V. MACQUARE UNI STH 2008-09 124* G. RYAN V. BURNOOD STH 2008-09 124 T. ROSS V. WENTWORTHVILLE IST 1908-34 124 C. WATSON V. EPPING IST 1908-67 124 J. ATKINSON V. LANC COVE RD 2008-07 124 J. ATKINSON V. LANC COVE RD 2008-07 123 D. BURTON V. LANC COVE RD 2006-07 123 D. BURTON V. LANC COVE RD 1909-27 123 M. KORMELL V. WARRINGAH 200 1906-67 124 J. ATKINS V. BUNCOL RD 1907-85 SEMI 124 M. WINNN V. BUNCOL RD 1908-67 SEMI 123 M. ANDINA NA | | | | | | | | |
| 124* G. RYAN V: ULRWOOD STIL 203.04 124 R. KOSS V: WENTWORTHVILLE IST 1982.83 124 K. YOUNS V: LANE COVE IST 1989.90 124 J. LIDDLE V: LANE COVE IST 2000.01 124 J. LIDDLE V: LANE COVE IST 2000.01 123 K. ARKAN V: EPHING IST 2000.01 123 K. ARERCEONIRE V: LANE COVE 4TH 2000.01 123 K. ARERCEONIRE V: WARNINGAH TH 199.97 124 K. WARSHALL V: BURNOD RTH 199.78 124 W. WARSHALL V: BURNOD RTH 199.78 124 W. WARSHALL V: BURNOD RTH 199.78 124 M. WARSHALL V: BURNOD RTH 199.34 1210 M. DOWTON V: STRATHRELD TTH | 125 | N. ROSS | | v's | ROSEVILLE | 4TH | 2005-06 | |
| 124 C. WATSON VA PEPING IST 2020-28 124 J. LIDDLE VA LANE COVE 3RD 1989-0 124 G. RYAN VA EPPING 3RD 2000-1 124 G. RYAN VA EPPING 3RD 2006-17 123 J. ATKINSON VA LANE COVE 4TH 2008-07 123* J. BURTON VA SOUTHERN DISTRCTS 3RD 2006-07 123 S. ABERCROMBRE VA WARINGAH 2ND 1904-92 123* R. MOLTAN VA GEORGENUTE ATH 2005-07 124* M. MURAN VA BOSEVILE STD 1905-64 129* M. MURAN VA SOSEVILE STD 1905-64 129* T. MOSTN VA SOSEVILE STD 1905-64 129* T. MOSTN VA SOSEVILE STD 1905-64 129* T. MOSTN VA SOSEVILE IST | | | | | | | | |
| 124 N. YOUNS V. LANE COVE 3RD 1996-97 124 J.LIDDLE V. LANE COVE 3RD 2000-01 124 J.ATKINSON V. LANE COVE 3RD 2008-07 123 S. ADEKCKOMBE V. VARINGAH 2008-07 123 S. ADEKCKOMBE V. WARKINGAH 2008-07 123 S. ADEKCKOMBE V. WARKINGAH 2008-07 124 J. MANSMALL V. BURNOGA 3RD 1906-67 123 M. KOKAME WARKINGAH 101 197-78 SEMI 124 M. VOINN VA BURNOGA 101 1963-64 123 M. WORNN VA BURNOGA 101 1963-64 124 M. VOINN VA BURNOGA 101 197-78 SEMI 126 M. OVINN VA BEALEYY 101 1966-7 116 119 M. COLLSON VA BURNATHHILS 187 207-08 118 118 J. BELL VA BURNATHHILS 187 2003-04 118 J. BELL VA CANTERREY 119 102-75 118 J. BELL VA <t< th=""><th></th><th></th><th></th><th></th><th></th><th></th><th></th><th></th></t<> | | | | | | | | |
| 124 G. RYAN Y> EPPING 3RD 2000-01 124 J. ATKINSON Y LANECOVE 47H 2006-07 123 B. BERTON Y> SOUTHERN DISTRICTS 3RD 2006-07 123 R. ABER CROMME Y> SOUTHERN DISTRICTS 3RD 198-67 122 R. MARSHALL Y> BURNOOD 3RD 198-67 SEMI 122 M. WILTON Y> BURNOOD 4TH 2007-68 SEMI 124 R. YOUNAN Y> MAROUARE LINI 117 197-63 120 M. DUNTON Y> SEMI 200 196-64 121 R. YOUNAN Y> SUPENIE 200 196-67 120 M. DOWNTON Y> SUPENIE 200 196-67 119 T. RASO HANDYY YH 195-76 109 119 T. KOSON Y> CANTENURY 118 195-76 118 J. BELL Y> CANTENURY 119 197-76 118 J. BELL Y> SUPENNTHILLS 117 200-76 117* R. GRENTLES YN 118 200-10 116 118 J. B | 124 | | | | | | | |
| 124 J. ATKINSON V> LANE COVE TH 2008.09 123 S. ABERCROMBIE V> WARRINGAH 2ND 1991-92 123 S. ABERCROMBIE V> WARRINGAH 2ND 1991-92 123 S. ABERCROMBIE V> WARRINGAH 2ND 1965-87 SEMI 122 W. MURTON V> EPING 3RD 1986-87 SEMI 122 W. MURTON V> EPING 3RD 1965-87 SEMI 120 A. DOWNTON V> STRATHFIELD 4TH 192-93 - 110* T. ROSS V> ELALEY 2ND 196-67 - 118 J. COOK V> STRATHFIELD 5TH 200-04 - 118 J. COOK V> CATRENULY 1TH 199-34 - 118 J. BELL V> BLACKTOWN (2) 5TH 200-0 - 118 J. COOK V> CATRENULY 1TH 199-34 - 118 J. BELL V> BLACKTOWN (2) | | | | | | | | |
| 123 S. ABERCEONBRE Y* GEORGES RIVER 4 TH 201-12 **** 122* W. MARSHALL Y* BURWOOD 3RD 198-87 SEMI 122* W. WILTON Y* BURWOOD 3RD 199-98 SEMI 121* R. YOUNAN Y* BURWOOD STATHELD 171 197-98 SEMI 120* T. MATTHYSZ Y* ROSEVILLE 2ND 196-67 1 109* T. ROSS Y* BERLEY 2ND 196-67 1 119 M. COLLSON Y* ROSEVILE 1ST 2007-48 SEMI 118 T. SUCHY Y* BENARTHILLS 1ST 2007-48 SEMI 118 J. COOK Y* CARTERBURY SOUTHEND DISTACTS 1ST 200-48 118 J. RELL Y* ELACKTOWR (2) STM 200-48 SOUTHEND DISTACTS 1ST 200-48 117* N. TATLOR Y* ELANE COVE 3RD 1998-41 SOUTHEND DISTACTS 1ST 200-48 116* D. D | 124 | J. ATKINSON | | v's | LANE COVE | 4TH | 2008-09 | |
| 123 T. ROSS Y* GEORGES RIVER FII 2011-12 *** 122 M. WLARSHALL Y* BLEWOOD RD 196-67 SEMI 121* M. WLTON Y* MCQUARLE UNI IST 1907-98 SEMI 120* T. MATTHYSZ Y* RACQUARLE UNI IST 1957-98 SEMI 120* T. MOSS Y* STRATHFIELD TH 195-31 STRATHFIELD 1966-67 SEMI 119* T. ROSS Y* LINDFELD ST 2007-08 SEMI 118 T. SUCHY Y* RENANTHILLS IST 1977-76 SEMI 118 J. COOK Y* CANTERBURY SIRD 198-81 SEMI 117* R. GENTLES Y* SUMANTHILLS IST 2007-10 SEMI 117* R. GENTLES Y* SUMCOD 2ND 1975-3 SEMI 117* R. GENTLES Y* SUMCOD 2ND 1975-3 SEMI 116* D. FLAKINS Y* RECOYE SRD 200-10 | | | E | | | | | |
| 122M. WITONY>EPPING4TH207-98SEAI124*R. YOUNANY>KACQUARE UNINIST197-98120*T. MATTHYSZY>ROSEVILLE2ND195-64120A. DOWNTONY>STRATHFIELD4TH192-93119*P. PERCEYY>BEXLEY2ND196-67119*T. ROSSY>INDFIELDSTT2007-48119*M. COLLISONY>ROSEVILEIST2007-48118J. COOKY>ROSEVILEIST2007-48118J. COOKY>ROSEVILEIST2007-48118J. COOKY>ROSEVILEIST2007-43118J. COOKY>CANTERBURY4TH1953-45118J. COOKY>ROCULARCTOWN (2)STH2007-40118J. COOKY>ROCULARE UNINIST2007-40116D. PERKINSY>ROSEVILEIST2007-40116D. FERKINSY>ROCULARE UNINIST1952-53116D. ELKINSY>ROCULARE UNINIST1952-53118G. KASISISY>ROCULARE UNINIST1952-53118D. FERKINSY>ROCULARE UNINIST1952-53118D. FERKINSY>ROCULARE UNINIST1952-53118D. RATHYELDYROD200-40-118D. RATHYELDYROD200-40- | 123 | T. ROSS | - | v's | GEORGES RIVER | 4TH | 2011-12 | |
| 120*T. MATTHYSZ**ROSE'ULE2ND196-64120A. DOWNTON**STRATHFIELDATH1992-93119*P. PERCEY**BEXLEY203-04119*M. COLLISON**ROSE'ULEIST2003-04119M. COLLISON**ROSE'ULEIST2007-08118J. SOCIL**ROSE'ULEIST2002-03118J. RELL**RELACKTOWN (2)5TH2002-03118P. GREENTREE**SOUTHERN DISTRICTSIST2002-03118P. GREENTREE**SOUTHERN DISTRICTSIST2009-10116*D. RACIDSON**ROSE'ULEIST2009-10116*D. HARVEY**ROMACULARE UNIIST2009-10116*D. HARVEY**REWWOODZD1975-7116D. PERKINS**PENNANT HILLSIST1952-53115D. PERKINS**ROMATHELDHT1989-87115*D. PERKINS**CANTERURY3BD2010-1115*D. STANFORD**IST CANTER3BD2010-1115D. STANFORD**CANTERURY3BD2010-1115D. ARTIKR**GEORGES NIVER3BD2010-1115N. SUOTH**GEORGES NIVER3BD2010-1115D. ARTIKR**GEORGES NIVER3BD2010-1115D. ARTIKR**GEORGES NIVER3BD <th></th> <th></th> <th></th> <th></th> <th></th> <th></th> <th></th> <th></th> | | | | | | | | |
| 120A. DOWNTONvisSTRATHFIELD4TH1992-93119*T. ROSSvisLINDFIELDFTH2005-04119M. COLLSONvisROSEVILLEHST2007-08118T. SUCHYvisPENNANT HILLSHST2007-08118T. SUCHYvisPENNANT HILLSHST2007-08118J. COOKvisCANTERBURYHTH1995-94118J. COOKvisCANTERBURYHTH2007-08118J. COOKvisBLACKTOWN (2)STH2007-08118J. COOKvisELACKTOWN (2)STH2007-08118D. GREENTREEvisSUCTIENEN DISTRICTSIST2007-08116*//D. GREENTREEvisROGULARDINIIST2009-10116*//B. DONALDSONvisPENNANT HILLSIST1992-93116D. FRARVEYvisBURWOOD2ND1975-76116*//G. KASSISvisSTRATHFIELDHST1996-97115*//T. SANDERSONvisENNANT HILLSIST1976-77115*//D. STANFORDvisLINOFFELDHT2001-01115*//D. STANFORDvisCANTERBURY3RD2011-12115D. ASTURYvisCONKVisMACQUARE UNIHT2002-03115N. SOUTHvisCANTERBURYSRD2010-11***115D. ASTANFORDvisMACQUARE UNIHT2000-0 | | | | | | | | |
| 119*T. ROSSV:*LINPFIELDSTR2003-44119M. COLLSIONV:*ROSEVILLEIST2007-08118T. SUCHYV:*PENNANT HILLSIST1975-76118J. BULV:*ROSEVILLEIST2007-08118J. BLLV:*BLACKTOWN (2)STH2007-08118P. GREENTREEV:*SOUTHEEN DISTRCTSIST2007-08117*R. GENTLESV:*LANE COVEIST2009-10116*P. GRENTREEV:*LANE COVEIST2009-10116*R. DONALDSONV:*MACQUARE UNNIST1952-35116D. PERKINSV:*BURWOOD2ND1975-76115*G. KASSISV:*STRATHHELDIST1992-03115*D. FREKINSV:*STRATHHELDIST1992-04115*D. STANFORDV:*STRATHHELDIST1992-43115*D. STANFORDV:*INDFIELDIST1993-44115D. ARTHURV:*ROSEVILLE-GORDONSTH2001-02115R. HAKIMV:*ROSEVILLE-GORDONSTH2001-02115D. ARTHURV:*ROSEVILLE-GORDONSTH2001-02115R. KOOKV:*GEORGES RIVER3RD2011-12115S. COOKV:*MACQUARE UNI3RD2011-12115S. LIVANAGEV:*ROSEVILLE-GORDONSTH2006-07115R. LANEN <th>120</th> <th></th> <th></th> <th></th> <th>STRATHFIELD</th> <th></th> <th>1992-93</th> <th></th> | 120 | | | | STRATHFIELD | | 1992-93 | |
| 119M. COLLISONviaROSEVULEIST2007-08118J. SOLLYYviaPENNANT HILLSIST1975-76118J. OCOKviaCANTERBURYFTH1903-04118J. BELLviaBLACKTOWN (2)STH2007-08117*R. GENTREEviaSOUTHEN DISTRICTSIST2007-08117*R. GENTRESviaLANE COVEIST2009-10116*B. DONALDSONviaMACQUARE UNIIST2009-10116D. PERKINSviaSIR OVALLANE UNIIST2009-10116D. HARVEYviaBURWOOD2ND1975-76115G. KASSISviaSIR ATHHELDIST1952-33115D. PERKINSviaSIR ATHHELDIST1998-90115*T. SANDERSONviaSIR ATHHELDIST1998-93115D. STANFORDviaSIR THHELDIST1995-33115D. STANFORDviaCANTERDURY3RD1903-94115D. ARTHURviaROCEVILLE-GORDONSTH2001-02115N. SOUTHviaGEORGES RIVER3RD2011-12***115N. SOUTHviaGEORGES RIVER3RD2011-12***114*S. COOKviaGEORGES RIVER3RD2011-12***115N. SOUTHviaACQUARE UNIARD2010-12***114*S. COOKviaGEORGES RIVER3RD <td< th=""><th></th><th></th><th></th><th></th><th></th><th></th><th></th><th></th></td<> | | | | | | | | |
| 118J. COOKviaCANTERBURYTH193-94118J. BELLviaBLACKTOWN (2)STH200-3117*R. GENTREEviaSOUTHERN DISTRICTSIST2007-08117*R. GENTRESviaLANE COVEIST2009-10116*B. DONALDSONviaMACQUARE UNIIST2009-10116D. PERKINSviaPENNANT HILLSIST1902-33116D. HARVEYviaBURWOOD2ND1957-67115*G. KASSISviaSTRATHHELDIST1992-90115*D. STANFORDviaSTRATHHELDIST1992-94115D. STANFORDviaSTRATHHELDIST1992-94115D. STANFORDviaCANTERDURY3RD1993-94115D. STANFORDviaCONTERDURY3RD1993-94115D. STANFORDviaGEORGES RIVER3RD2011-12115D. ARTHURviaGEORGES RIVER3RD2011-12115N. SOUTHviaGEORGES RIVER3RD2011-12115N. SOUTHviaGEORGES RIVER3RD2011-12114*S. COOKviaGEORGES RIVER3RD2011-12115N. SOUTHviaHACQUARE UNI3RD2011-12116S. COOKviaGEORGES RIVER3RD2011-12117NASOUTHviaHACQUARE UNI4TH2005-66118*S. DONALDSON< | 119 | M. COLLISON | | v's | ROSEVILLE | 1ST | 2007-08 | |
| 118 P. GREENTREE ** SOUTHEEN DISTRICTS IST 2007-08 117* R. GENTILES ** LANE COVE IST 2009-10 116* B. DONALDSON ** MACQUARIE UNI IST 2009-10 116* D. PERKINS ** MACQUARIE UNI IST 2009-10 116 D. HARVEY ** BURWOOD 2ND 1975-76 115* T. SANDERSON ** STRATHFIELD IST 1989-90 115* T. SANDERSON ** STRATHFIELD IST 1975-73 115 D. PERKINS ** STRATHFIELD IST 1975-73 115 D. PERKINS ** STRATHFIELD IST 1975-73 115 D. PERKINS ** STRATHFIELD IST 1976-77 115 D. ARTHUR ** ROSEVILLE GORDON STH 2001-02 115 R. MAKIM ** MACQUARIE UNI STH 2001-02 115 R. JAKIMAGE | | | | | | | | |
| 117*R. GENTLESvisLANE COVE3RD1980-81117*N. TAVLORvisROSEVILLE1ST2009-10116B. BONALDSONvisMACQUARE UNI1ST2009-10116D. PERKINSvisPENNANT HILLS1ST1952-53115D. FLARVEYVisBURWOOD2ND1975-76115*G. KASSISvisSTRATHHELD4TH1986-87115*D. FERKINSvisSTRATHHELD1ST1975-73115D. FERKINSvisCANTERBURY3RD1993-94115D. ARTHURvisCANTERBURY3RD1993-94115D. ARTHURvisCANTERBURY3RD2010-11115S. COOKvisGEORGES RIVER3RD2010-11115N. SOUTHvisGEORGES RIVER3RD2011-12115S. COOKvisGEORGES RIVER3RD2011-12114*S. COOKvisGEORGES RIVER3RD2011-12115B. DONALDSONvisPENNANT HILLS1ST1996-97113B. LIYANAGEvisHOLROYD HILLS3RD2005-06113*B. DONALDSONvisPENNANT HILLS1ST1995-96113G. DMAEYvisROSEVILLE1ST1995-96113G. DMAEYvisROSEVILLE1ST1995-96113G. DMAEYvisSOUTHEN DISTRICTS2ND2000-01113G. DMAEYvis | | | | | | | | |
| H6* B. DONALDSON Vs MACQUARE UNI IST 2009-10 116 D. PERKINS Vs PENNANT HILLS IST 1952-53 116 D. HARVYEY Vs BURWOOD 2ND 1975-76 115* G. KASSIS Vs STRATHHELD IST 1989-90 115* D. PERKINS Vs STRATHHELD IST 1975-77 115 D. PERKINS Vs CANTERBURY 3RD 1993-94 115 D. STANFORD Vs CANTERBURY 3RD 1993-94 115 D. ARTHUR Vs CANTERBURY 3RD 201-02 115 R. HAKIM Vs MACQUARE UNI 4TH 200-02 115 S. COOK Vs GEORGES RIVER 3RD 201-12 *** 114* S. COOK Vs MACQUARE UNI 3RD 201-12 *** 114* PERKINS Vs EDRUCYER 3RD 201-12 *** 113* <t< th=""><th>117*</th><th>R. GENTLES</th><th></th><th>v's</th><th>LANE COVE</th><th>3RD</th><th>1980-81</th><th></th></t<> | 117* | R. GENTLES | | v's | LANE COVE | 3RD | 1980-81 | |
| 116D. PERKINSVisPENNANT HILLSIST1952-53116D. HARVEYVisBURWOOD2ND1975-76115*G. KASSISVisSTRATHHELDIST1989-90115*D. PERKINSVisSTRATHHELD4TH1986-87115D. PERKINSVisEENANT HILLS1ST1952-53115D. STANFORDVisLINDFIELD1ST1976-77115D. ARTHURVisCANTERBURY3RD1993-94115D. ARTHURVisCANTERBURY3RD201-02115R. HAKIMVisMACQUARE UNI4TH2002-03115N. SOUTHVisGEORGES RIVER3RD201-11115S. COOKVisGEORGES RIVER3RD201-12114*S. COOKVisGEORGES RIVER3RD2005-06113*S. LIYANAGEVisDEXLEY2ND1968-69113*B. DONALDSONVisPENNANT HILLS3RD2005-06113*B. DONALDSONVisPENNANT HILLS1ST1995-96113G. DIMERYVisLANE COVE1ST1995-96113B. BLICURVisROSEVILLE1ST1995-96113*B. LIYANGEVisROSEVILLE1ST1995-96113*B. DONALDSONVisFERNANT2ND2000-01113*G. DIMERYVisKARTHHELD2ND2009-01113*B. LIYANGEVisST | | | | | | | | |
| 115*G. KASSISv'sSTRATHFIELDIST1984-90115*T. SANDERSONv'sSTRATHFIELD4TH1986-87115D. PERKINSv'sPENNANT HILLSIST1952-53115D. STANFORDv'sLINDFIELDIST1976-77115T. ROSSv'sCANTERBURY3RD1993-94115D. ARTHURv'sCOSEVILLE-GORDON5TH2000-02115R. HAKIMv'sMCQUARE UNI4TH2002-03115N. SOUTHv'sGEORGES RIVER3RD2010-11115S. COOKv'sGEORGES RIVER3RD2011-12114*S. COOKv'sGEORGES RIVER3RD2011-12114*S. LIYANAGEv'sBEXLEY2ND1968-69113*S. LIYANAGEv'sBEXLEY2ND2005-06113*B. DONALDSONv'sPENNANT HILLSIST2005-06113J. BELLv'sLANE COVEIST1995-96113G. DIMERYv'sROSEVILLEIST1995-96113G. DIMERYv'sROSEVILEIST1964-55112N. RUGLESSv'sSOTH SYDNEY4TH2009-10112*B. BALFOURv'sSOTH SYDNEY4TH2009-10111*J. NOVOSELv'sSOTH SYDNEY4TH2009-10111*J. NOVOSELv'sSTRATHFIELDSDD2007-081110*G. KASSISv's <th>116</th> <th>D. PERKINS</th> <th></th> <th>v's</th> <th>PENNANT HILLS</th> <th>1ST</th> <th>1952-53</th> <th></th> | 116 | D. PERKINS | | v's | PENNANT HILLS | 1ST | 1952-53 | |
| 115*T. SANDERSONvisSTRATHFIELD4TH1986-87115D. PERKINSvisLINDFIELD1ST1952-53115D. STANFORDvisLINDFIELD1ST1976-77115T. ROSSvisCANTERBURY3RD1993-94115D. ARTHURvisROSEVILLE-GORDONSTH2001-02115N. SOUTHvisGEORGES RIVER3RD2011-11115S. COOKvisGEORGES RIVER3RD2011-12114S. COOKvisGEORGES RIVER3RD2011-12114P. PERKINSvisBALLEY2ND198-69113*S. LIYANAGEvisHOLROYD HILLS3RD2005-06113*B. DONALDSONvisPENNANT HILLS1ST2006-07113I. BELLvisLANE COVE4TH2099-10113J. BELLvisLANE COVE1ST1995-96113G. DIMERYvisROSEVILLE1ST1996-97113O. BRAYvisEPPING4TH2009-10112*N. RUGLESSvisSOUTH SYDNEY4TH2009-10112*N. BALFOURvisSOUTH SYDNEY4TH2009-10112*N. ANDOULSIvisSOUTH SYDNEY4TH2009-10111*J. NOVOSELvisSOUTH SYDNEY4TH2009-10111*J. STARKEYvisNTH WEST SYDNEY4TH2009-10111*J. SNADERSONvi | | | | | | | | |
| 115D. STANFORDvisLINDFIELDIST1976-77115T. ROSSvisCANTERBURY3RD1993-94115D. ARTHURvisROSEVILLE-GORDONSTH2001-02115R. HAKIMvisMACQUARE UNI4TH2002-03115N. SOUTHvisGEORGES RIVER3RD2011-12115S. COOKvisGEORGES RIVER3RD2011-12114P. FERKINSvisGEORGES RIVER3RD2011-12114P. FERKINSvisHOLROYD HILLS3RD2005-06113*S. LIVANAGEvisHOLROYD HILLS3RD2006-07113J. BELLvisLANE COVE1ST1996-97113R. LOPEZvisROSEVILLE1ST1995-96113G. DIMERYvisLANE COVE1ST1996-97113O. BRAYvisEPPING4TH2009-10112*B. BALFOURvisSOUTH SYDNEY4TH2000-10112N. RIGLESSvisSOUTH SYDNEY4TH2000-10111*J. STARKEYvisSOUTH SYDNEY3RD2007-08111*J. NOVOSELvisNARINGAHSND2007-08111*J. SANDERSONvisSOUTHERN DISTRICTS2ND2007-08111*J. SANDERSONvisVisSOUTH SYDNEY3RD2009-10111*J. SANDERSONvisSTRATHHELD1ND1991-92111*I | 115* | T. SANDERSON | | v's | STRATHFIELD | 4TH | 1986-87 | |
| 115D. ARTHURYsROSEVILLE-GORDON5TH2001-02115R.HAKIMYsMACQUARIE UNI4TH2002-03115N. SOUTHYsGEORGES RIVER3RD2011-12115S. COOKYsGEORGES RIVER3RD2011-12114*S. COOKYsMACQUARIE UNI3RD2011-12114*S. COOKYsBEXLEY2ND1968-69113*S. LIYANAGEYsHOLROYD HILLS3RD2005-06113*B. DONALDSONYsPENANT HILLSIST2005-07113J. BELLYsLANE COVE4TH1997-98113G. DIMERYYsLANE COVEIST1996-97113O. BRAYYsEPPING4TH2009-10112*N. RUGLESSYsSOUTH SYDNEY4TH2001-11112N. RUGLESSYsSOUTH SYDNEY4TH2010-11111*J. STARKEYYsSOUTH SYDNEY4TH2000-10111*J. STARKEYYsSOUTH SYDNEY3RD2007-08111*J. STARKEYYsNTH WEST SYDNEY3RD2009-10111*J. SANKEYYsNTH WEST SYDNEY3RD2009-10111*J. SANKEYYsMACQUARIE UNI2ND1968-67111*NHOPPERYsSTRATHFIELD3RD2009-10111*SANDERSONYsSTRATHFIELD1ST1991-921111*RASSISYsMACQUAR | 115 | D. STANFORD | | v's | LINDFIELD | 1ST | 1976-77 | |
| 115R. HAKIMvisMACQUARIE UNI4TH2002-03115N. SOUTHvisGEORGES RIVER3RD2010-11115S. COOKvisGEORGES RIVER3RD2011-12114*S. COOKvisMACQUARIE UNI3RD2011-12114*S. COOKvisMACQUARIE UNI3RD2011-12114*S. COOKvisMACQUARIE UNI3RD2005-06113*S. LIYANAGEvisHOLROYD HILLS3RD2005-06113*J. BELLvisLANE COVE4TH1997-98113G. DIMERYvisLANE COVE1ST1995-96113G. DIMERYvisLANE COVE1ST1995-96113G. DIMERYvisLANE COVE1ST1995-97113G. BRAYvisROSEVILLE1ST1995-96112N. RUGLESSvisSTRATHHELD2ND2000-10112*B. BALFOURvisSOUTH SYDNEY4TH2010-11111*J. NOVOSELvisSOUTH SYDNEY4TH2001-11111*J. STAKEYvisNARINGAH2ND1978-79111*J. NOVOSELvisNARINGAH2ND196-65110*M. LABROOYvisGEORGES RIVER1ST1996-97111*J. STAKEYvisMACQUARE UNI2ND1996-97111*J. STAKEYvisMACQUARE UNI2ND1996-97111*J. SANDERSONvis< | | | | | | | | |
| 115S. COOKv'sGEORGES RIVER3RD2011-12****114*S. COOKv'sMACQUARE UNI3RD2011-12****114P. PERKINSv'sBELLEY2ND1968.69113*S. LIVANACEv'sHOLROYD HILLS3RD2005.06113*B. DONALDSONv'sPENNANT HILLS3RD2005.06113J. BELLv'sLANE COVE4TH1997.98113R. LOPEZv'sROSE VILLEIST1995.96113O. BRAYv'sEPING4TH2009.10112*B. BALFOURv'sROSEVILLEIST1954.55112N. RUGLESSv'sSTRATHFIELD2ND2000.01QFINAL114*J. SOUTHSY4TH2010.11111*111*J. SOUTH SY DNEY4TH2007.08111*J. NOVOSELv'sSOUTH SY DNEY4TH2009.10111111*J. STARKEYv'sNTH WEST SY DNEY3RD2009.10111*J. STARKEYv'sNTH WEST SY DNEY3RD2009.10111R. KARIFTHSv'sLANE COVE2ND1964.65111N. HOPFERv'sMACQUARE UNI2ND1964.65110*R. CASSELv'sGEORGES RIVER2ND2005.06110*R. CASSELv'sBURWOOD1ST1964.65110*M. LABROOYv'sGEORGES RIVER1ST2006.06110*M. LABROOY <t< th=""><th>115</th><th>R. HAKIM</th><th></th><th>v's</th><th>MACQUARIE UNI</th><th>4TH</th><th>2002-03</th><th></th></t<> | 115 | R. HAKIM | | v's | MACQUARIE UNI | 4TH | 2002-03 | |
| 114 D. COOM 13 D. REQUARD CA 2011-12 114 P. PERKINS 13 B. LIYANAGE 14 POR-64-9 113* S. LIYANAGE 14 HOLROYD HILLS 3RD 2005-06 113* B. DONALDSON 15 PENNANT HILLS 15T 2006-07 113 J. BELL 15 LANE COVE 4TH 1997-98 113 R. LOPEZ 15 ROSEVILLE 15T 1995-96 113 O. BRAY 15 EPPING 4TH 2009-10 112* B. BALFOUR 15 ROSEVILLE 15T 1995-95 112 N. RUGLESS 15 SOUTH SYDNEY 4TH 2010-11 111* T. SUCHY 15 SOUTH SYDNEY 4TH 2010-11 111* J. NOVOSEL 15 SOUTHEND DISTRICTS 200 2007-08 111* J. STARKEY 15 NTH WEST SYDNEY 4TH 2009-10 111* J. ANNIN 15 NTH WEST SYDNEY 3RD 2009-10 111 R. KARIFTHS 15 | | | | | | | | |
| 113*S. LIYANAGEvsHOLROYD HILLS3RD2005-06113B. DONALDSONvsPENNANT HILLS1ST2006-07113J. BELLvsLANE COVE4TH1997-98113R. LOPEZvsROSEVILLE1ST1995-96113G. DIMERYvsLANE COVE1ST1995-97113O. BRAYvsEPING4TH2009-10112*B. BALFOURvsROSEVILLE1ST1954-55112M. NABOULSIvsSOSEVILLE2ND2000-01QFINAL112*M. BABOULSIvsSOUTH SYDNEY4TH2010-11111*T. SUCHYvsWARRINGAH2ND1978-79111*J. NOVOSELvsSOUTHERN DISTRICTS2ND2007-08111*J. STARKEYvsNTH WEST SYDNEY4TH2009-10111P. ANANINvsNTH WEST SYDNEY3RD2009-10111G. KASSISvsMARRINGAHIST1996-971110*K. GRIFFITHSvsLANE COVE2ND1964-65110R. CASSELvsGEORGES RIVER2ND2005-06110*M. LABROOYvsSTRATHFIELD4TH2006-16110*M. LABROOYvsSTRATHFIELD3RD2005-06110*M. LABROOYvsSTRATHFIELD3RD2005-06110*M. LABROOYvsSTRATHFIELD3RD2005-06110*M. LABROOY <t< th=""><th></th><th></th><th></th><th></th><th></th><th></th><th></th><th>***</th></t<> | | | | | | | | *** |
| 113J. BELLvsLANE COVE4TH1997-98113R. LOPEZvsROSEVILLE1ST1995-96113G. DIMERYvsLANE COVEIST1995-97113O. BRAYvsEPPING4TH2009-10112*B. BALFOURvsSCRVILLE1ST1954-55112N. RUGLESSvsSTATHFIELD2ND2000-01QFINAL112M. NABOULSIvsSOUTH SYDNEY4TH2010-11111*T. SUCHYvsSOUTH SYDNEY4TH2009-10111*J. NOVOSELvsNTH WEST SYDNEY4TH2009-10111*J. STARKEYvsNTH WEST SYDNEY3RD2009-10111*J. ASSISvsNARRINGAHIST1919-2111*G. KASSISvsNARRINGAHIST1919-2111*G. KASSISvsLANE COVE2ND1964-65111N. HOPPERvsLANE COVE2ND1964-65110*M. LABROOYvsGEORGES RIVER2ND2005-06110*R. CASSELvsSTRATHFIELDIST1964-65110M. RELOARvsSTRATHFIELD3RD2005-06110*M. CABROOYvsGEORGES RIVER1ST2005-06110*M. RELOARvsSTRATHFIELD3RD2005-06110*M. CADSELvsSTRATHFIELD3RD2005-06110*M. CADLSONvsGEORGES RI | 113* | S. LIYANAGE | | v's | HOLROYD HILLS | 3RD | 2005-06 | |
| 113R. LOPEZvsROSEVILLEIST1995-96113G. DIMERYvsLANE COVEIST1996-97113O. BRAYvsEPINGIST1909-10112*B. BALFOURvsROSEVILLEIST1954-55112M. RUGLESSvsSTRATHFIELD2ND2000-01QFINAL112M. NABOULSIvsSOUTH SYDNEYTH2010-11111*T. SUCHYvsWARRINGAH2ND1978-79111*J. NOVOSELvsSOUTHERN DISTRICTS2ND2009-10111*J. STARKEYvsNTH WEST SYDNEYTH2009-10111P. ANANINvsNTH WEST SYDNEY3RD2009-10111G. KASSISvsLANE COVE2ND1964-65111N. HOPFERvsMACQUARE UNI2ND1969-97110*T. SANDERSONvsGEORGES RIVER2ND2005-06110R. CASSELvsBURWOODIST1964-65110M. LABROOYvsSTRATHFIELD3RD2005-06110G. PARKYvsSTRATHFIELDIST1964-65110M. TELOARvsSTRATHFIELD3RD2005-06110G. CANOSELvsSTRATHFIELD3RD2005-06110M. TELOARvsSTRATHFIELDSTH2006-06110M. CADSELvsSTRATHFIELDSTH2006-06110M. COLLISONvsSTRA | | | | | | | | |
| 113O. BRAYv'sEPPING4TH2009-10112*B. BALFOURv'sROSEVILLE1ST1954-55112N. RUGLESSv'sSTATHFIELD2ND2000-01QFINAL112M. NABOULSIv'sSOUTH SYDNEY4TH2010-11111*T. SUCHYv'sSOUTH SYDNEY4TH2010-11111*J. NOVOSELv'sSOUTH SYDNEY4TH2009-10111*J. STARKEYv'sNTH WEST SYDNEY4TH2009-10111P. ANANINv'sNTH WEST SYDNEY3RD2009-10111G. KASSISv'sWARRINGAHIST1991-92111G. KASSISv'sNARRINGAHIST1991-92111K. GRIFFITHSv'sLANE COVE2ND1964-65111N. HOPPERv'sMACQUARIE UNI2ND1969-97110*T. SANDERSONv'sSTRATHFIELD4TH1968-87110*M. LABROOYv'sGEORGES RIVER2ND2005-06110R. CASSELv'sBURWOODIST1964-65110M. TRELOARv'sSTRATHFIELD3RD2005-06110M. TRELOARv'sSTRATHFIELD3RD2005-06110M. TRELOARv'sSTRATHFIELD3RD2002-03109*A. SIMONv'sLINDFIELDSTH2002-03109*A. SIMONv'sLINDFIELDSTH2005-06109*A. MURPHY< | 113 | R. LOPEZ | | v's | ROSEVILLE | 1ST | 1995-96 | |
| 112 N. RUGLESS vs STRATHFIELD 2ND 2000-01 QFINAL 112 M. NABOULSI vs SOUTH SYDNEY 4TH 2010-11 111* T. SUCHY vs WARRINGAH 2ND 1978-79 111* J. NOVOSEL vs SOUTHERN DISTRICTS 2ND 2007-08 111* J. STARKEY vs NTH WEST SYDNEY 4TH 2009-10 111 P. ANANIN vs NTH WEST SYDNEY 3RD 2009-10 111 G. KASSIS vs WARRINGAH IST 1991-92 111 K. GRIFTHS vs MARL COVE 2ND 1964-65 111 N. HOPFER vs MACQUARE UNI 2ND 1964-65 110 R. CASSEL vs BURWOOD IST 1964-65 110 R. CASSEL vs BURWOOD IST 1965-66 110 G. PARRY vs STRATHFIELD 3RD 2005-06 110 G. RARY vs STRATHFIELD 3RD 2005-06 110 G. NOVOSEL vs STRATHFIELD 3RD 2002-03 110 G. NOVOSEL vs STRATHFIELD 3RD 2005-06 < | 113 | O. BRAY | | | EPPING | 4TH | | |
| 112M. NABOULSIvsSOUTH SYDNEY4TH2010-11111*T. SUCHYvsWARRINGAH2ND1978-79111*J. NOVOSELvsSOUTHERN DISTRICTS2ND2007-08111*J. STARKEYvsNTH WEST SYDNEY4TH2009-10111P. ANANINvsNTH WEST SYDNEY3RD2009-10111P. ANANINvsNTH WEST SYDNEY3RD2009-10111G. KASSISvsWARRINGAHIST1919-92111K. GRIFFITHSvsLANE COVE2ND1964-65111N. HOPPERvsMACQUARIE UNI2ND1969-97110*T. SANDERSONvsSTRATHFIELD4TH1986-87110*M. LABROOYvsGEORGES RIVER2ND2005-06110R. CASSELvsBURWOOD1ST1964-65110M. TRELOARvsSTRATHFIELD3RD2005-06110M. TRELOARvsSTRATHFIELD3RD2005-06110M. TRELOARvsSTRATHFIELD3RD2005-06110M. TRELOARvsSTRATHFIELD3RD2002-03109*M. COLLISONvsGEORGES RIVER1ST2002-03109*A. SIMONvsLINDFIELD5TH2005-06109*A. MURPHYvsSTRATHFIELD1ST2005-06109*A. MURPHYvsLINDFIELD5TH2005-06109*A. MURPHYvs< | | | | | | | | OFINAL |
| 111*J. NOVOSELv'sSOUTHERN DISTRICTS2ND2007-08111*J. STARKEYv'sNTH WEST SYDNEY4TH2009-10111P. ANANINv'sNTH WEST SYDNEY3RD2009-10111G. KASSISv'sWARRINGAH1ST1991-92111K. GRIFFITHSv'sLANE COVE2ND1964-65111N. HOPPERv'sMACQUARE UNI2ND1966-87110*T. SANDERSONv'sSTRATHFIELD4TH1986-87110*M. LABROOYv'sGEORGES RIVER2ND2005-06110R. CASSELv'sBURWOOD1ST1964-65110G. PARRYv'sSTRATHFIELD3RD2005-06110M. TRELOARv'sSTRATHFIELD3RD2005-06110M. COLLISONv'sGEORGES RIVER1ST1965-66110M. COLLISONv'sGEORGES RIVER1ST2002-03109*A. SIMONv'sLINDFIELD5TH2002-03109*A. MURPHYv'sSTRATHFIELD1ST2009-10109R. HAUEFYv'sLANE ROVE2ND1964-65 | 112 | M. NABOULSI | | v's | SOUTH SYDNEY | 4TH | 2010-11 | × |
| 111*J. STARKEYvsNTH WEST SYDNEY4TH2009-10111P. ANANINvsNTH WEST SYDNEY3RD2009-10111G. KASSISvsNTH WEST SYDNEY3RD2009-10111G. KASSISvsWARRINGAHIST1919-92111K. GRIFFITHSvsLANE COVE2ND1964-65111N. HOPPERvsMACQUARIE UNI2ND1966-87110*T. SANDERSONvsSTRATHFIELD4TH1986-87110*M. LABROOYvsGEORGES RIVER2ND2005-06110R. CASSELvsBURWOODIST1965-66110M. TRELOARvsSTRATHFIELD3RD2005-06110M. TRELOARvsSTRATHFIELD3RD2005-06110M. TRELOARvsSTRATHFIELD3RD2005-06110M. TRELOARvsSTRATHFIELD3RD2002-03109*M. COLLISONvsGEORGES RIVERIST2002-03109*A. SIMONvsLINDFIELD5TH2005-06109*A. MURPHYvsSTRATHFIELDIST2002-03109*R. HAUEFYvsSTRATHFIELDSTH2005-06109*R. HAUEFYvsLANDFIELDSTH2005-06109*A. SIMONvsLINDFIELDSTH2005-06109*A. MURPHYvsSTARTHFIELDIST2009-10109*R. HAUEFYvsLA | | | | | | | | |
| 111 G. KASSIS vis WARRINGAH IST 1991-92 111 K. GRIFFITHS vis LANE COVE 2ND 1964-65 111 N. HOPFER vis MACQUARIE UNI 2ND 1996-97 110* T. SANDERSON vis STRATHFIELD 4TH 1986-87 110* M. LABROOY vis GEORGES RIVER 2ND 2005-06 110 R. CASSEL vis BRUWOOD IST 1964-65 110 R. CASSEL vis EPPING IST 1965-66 110 M. TRELOAR vis STRATHFIELD 3RD 2005-06 110 M. TRELOAR vis STRATHFIELD 3RD 2005-06 110 M. COLLISON vis GEORGES RIVER 1ST 2002-03 109* M. COLLISON vis GEORGES RIVER 1ST 2002-03 109* A. SIMON vis LINDFIELD 5TH 2005-06 109* A. MURPHY vis | 111* | J. STARKEY | | v's | NTH WEST SYDNEY | 4TH | 2009-10 | |
| 111 N. HOPPER vs MACQUARE UNI 2ND 1996-97 110* T. SANDERSON vs STRATHFIELD 4TH 1986-87 110* M. LABROOY vs STRATHFIELD 4TH 1986-87 110* M. LABROOY vs GEORGES RIVER 2ND 2005-06 110 R. CASSEL vs BURWOOD 1ST 1964-65 110 G. PARNY vs EPPING 1ST 1965-66 110 G. NOVOSEL vs STRATHFIELD 3RD 2005-06 110 C. NOVOSEL vs WARRINGAH 4TH 2010-11 109* M. COLLISON vs GEORGES RIVER 1ST 2002-03 109* A. SIMON vs LINDFIELD 5TH 2005-06 109* A. MURPHY vs STRATHFIELD 1ST 2009-10 109 R. HAUELY vs STRATHFIELD 1ST 2009-10 | 111 | | | | | 1ST | | |
| 110* T. SANDERSON v's STRATHFIELD 4TH 1986-87 110* M. LABROOY v's GEORGES RIVER 2ND 2005-06 110 R. CASSEL v's BUWOOD IST 1964-65 110 G. PARRY v's EPPING IST 1965-66 110 M. TRELOAR v's STRATHFIELD 3RD 2005-06 110 M. TRELOAR v's STRATHFIELD 3RD 2005-06 110 C. NOVOSEL v's STRATHFIELD 3RD 2002-03 109* M. COLLISON v's GEORGES RIVER IST 2002-03 109* A. SIMON v's LINDFIELD STH 2005-06 109* A. MURPHY v's STRATHFIELD IST 2002-03 109* A. MURPHY v's STRATHFIELD IST 2009-10 109 R. HAUEFY v's LANE COVE 2ND 1964-65 | | | | | | | | |
| 110 R. CASSEL v's BURWOOD IST 1964-65 110 G. PARRY v's EPPING IST 1965-66 110 M. TRELOAR v's STRATHFIELD 3RD 2005-06 110 C. NOVOSEL v's WARINGAH 4TH 2010-11 109* M. COLLISON v's GEORGES RIVER 1ST 2002-03 109* A. SIMON v's LINDFIELD STH 2005-06 109* A. MURPHY v's STRATHFIELD 1ST 2009-10 109 R. HADLEY v's LANE COVE 2ND 1964-65 | 110* | T. SANDERSON | | v's | STRATHFIELD | 4TH | 1986-87 | |
| 110 G. PARRY vs EPPING 1ST 1965-66 110 M. TKELOAR vs STRATHFIELD 3RD 2005-06 110 C. NOVOSEL vs WARNINGAH 4TH 2010-11 109* M. COLLISON vs GEORGES RIVER 1ST 2002-03 109* A. SIMON vs LINDFIELD 5TH 2005-06 109* A. MURPHY vs STRATHFIELD 1ST 2009-10 109 R. HADLEY vs LANE COVE 2ND 1964-65 | | | | | | | | |
| 110 C. NOVOSEL v's WARRINGAH 4TH 2010-11 109* M. COLLISON v's GEORGES RIVER 1ST 2002-03 109* A. SIMON v's LINDFIELD STH 2005-06 109* A. MURPHY v's STATHFIELD 1ST 2009-10 109 R. HADLEY v's LANE COVE 2ND 1964-65 | 110 | G. PARRY | | v's | EPPING | 1ST | 1965-66 | |
| 109* M. COLLISON v's GEORGES RIVER 1ST 2002-03 109* A.SIMON v's LINDFIELD 5TH 2005-06 109* A. MURPHY v's STRATHFIELD 1ST 2009-10 109 R. HADLEY v's LANE COVE 2ND 1964-65 | | | | | | | | |
| 109* A. MURPHY v's STRATHFIELD 1ST 2009-10 109 R. HADLEY v's LANE COVE 2ND 1964-65 | 109* | M. COLLISON | | v's | GEORGES RIVER | 1ST | 2002-03 | |
| 109 R. HADLEY v's LANE COVE 2ND 1964-65 | | | | | | | | |
| 109 C. ZAMMITT v's WARRINGAH 4TH 1988-89 | 109 | R. HADLEY | | | LANE COVE WARRINGAH | | 1964-65 | |

CENTURIES SCORED SINCE 1951 - 1952 (con't)

| | CENTURIE | S SCORED | SINCE 1951 - 1952 | (con't) | | |
|--------------|----------------------------|----------|-------------------------------------|-------------|--------------------|-------|
| 109 | M. PARRY | v's | ROSEVILLE | 1ST | 1951-52 | |
| 109 | M. SCHOLES | | GEORGES RIVER | 131 5TH | 2003-04 | |
| 109 | B. COLLISON | | MACQUARIE UNI | 1ST | 2005-06 | |
| 108* | D. SCLAVOS | | ROSEVILLE | 2ND | 1997-98 | |
| 108 108 | M. WAKEFORD T. BRISCOE | | BURWOOD ROSEVILLE | 3RD 1ST | 2008-09 1964-65 | |
| 108 | M. COTTER | | LANE COVE | 1ST | 1987-88 | |
| 108 | J. BELL | | HILLS SHIRE (B'HILLS) | 4TH | 1998-99 | |
| 108 108 | G. CLARKE W. SHEARGOLD | | WENTWORTHVILLE STRATHFIELD | 3RD 4TH | 1983-84 1986-87 | |
| 103 | D. BETTIOL | | ROSEVILLE | 4111 4TH | 1998-99 | |
| 107* | S. BLOMFIELD | v's | STRATHFIELD | 4TH | 1988-89 | |
| 107 | T. SUCHY | | MACQUARIE UNI | 1ST | 1980-81 | |
| 107 107 | M. COTTER S. RANA | | ROSEVILLE STRATHFIELD | 2ND 2ND | 2000-01 2006-07 | |
| 106 | R. HALL | | CANTERBURY | 1ST | 1964-65 | |
| 106 | S. LAING | | LINDFIELD | 3RD | 1982-83 | |
| 106 106* | M. COTTER C. CLUNAS | | STRATHFIELD BEXLEY | 4TH 3RD | 1983-84 1995-96 | |
| 100 | A. LAWSON | | BLACKTOWN | 3RD 3RD | 1995-96 | |
| 106 | B. BERGAN | | ROSEVILLE | 4TH | 2000-01 | |
| 106* | B. EDWARDS | | ROSEVILLE | 4TH | 2003-04 | |
| 106* 106 | N. TAYLOR M. COLLISON | | MACQUARIE UNI STRATHFIELD | 1ST 1ST | 2009-10 2008-09 | |
| 105* | R. HALL | | LINDFIELD | 1ST | 1966-67 | |
| 105* | D. FISHER | | MACQUARIE UNI | 4TH | 1991-92 | |
| 105 105 | K. LEE D. CORBETT | | RYDE SUTHERLAND | 1ST 1ST | 1951-52 1953-54 | |
| 105 | G. PARRY | | BEXLEY | 15T | 1959-60 | |
| 105 | N. MATTHEWS | | LANE COVE | 1ST | 1965-66 | |
| 105 105 | C. RYAN N. LEWIS | | PENNANT HILLS PENNANT HILLS | 3RD 2ND | 1986-87 1954-55 | |
| 105 | A. MIHALJ | | STRATHFIELD | 2ND | 2004-05 | |
| 105 | W. SAUNDERS | | WARRINGAH | 4TH | 1993-94 | |
| 105* 104* | S. SATHIAH G. RYAN | | BAULKHAM HILLS CANTERBURY | 3RD 3RD | 1995-96 1987-88 | |
| 104* | A. FARLEY | | LINDFIELD | 4TH | 1983-84 | |
| 104 | L. HOWARD | | ROSEVILLE | 1ST | 1958-59 | |
| 104 104 | M. BOWEN M. COTTER | | ROSEVILLE ROSEVILLE | 1ST 2ND | 1974-75 1983-84 | |
| 104 | P. MOONEY | | PENNANT HILLS | 2ND 2ND | 1974-75 | |
| 104 | N. DEERY | | EPPING | 3RD | 2003-04 | |
| 104 104 | M. TRELOAR C. WATSON | | HOLROYD HILLS STRATHFIELD | 2ND 1ST | 2005-06 2006-07 | |
| 104 | N. TAYLOR | | LANE COVE | 151 1ST | 2009-10 | |
| 103* | G. KASSIS | | HILLS SHIRE (B'HILLS) | 2ND | 1997-98 | |
| 103* 103* | P. PERKINS C. ZAMMITT | | MANLY STRATHFIELD | 3RD 3RD | 1966-67 1985-86 | |
| 103* | M. SZADY | | STH SYDNEY GREEN | 5TH | 2005-06 | |
| 103* | G. STARKEY | | LANE COVE | 2ND | 2008-09 | |
| 103* 103 | S. GITTE G. RYAN | | STRATHFIELD BAULKHAM HILLS | 4TH 3RD | 2008-09 1991-92 | |
| 103 | L. MARKS | | PENNANT HILLS | 1ST | 1966-67 | |
| 103 | D. NOYES | | EPPING | 2ND | 1968-69 | |
| 103 103 | T. ROSS J. BELL | | BEXLEY MACQUARIE UNI | 1ST 4TH | 1984-85 1995-96 | |
| 103 | G. PENNYCOOK | | SOUTHERN DISTRICTS | 3RD | 2004-05 | |
| 102* | G. KENNY | | MACQUARIE UNI | 2ND | 1978-79 | |
| 102* 102* | S. FREEBURN R. LENARD | | SOUTHERN DISTRICTS HOLROYD HILLS | 3RD 5TH | 2002-03 2004-05 | |
| 102* | S. FREEBURN | v's | SOUTHERN DISTRICTS | 2ND | 2007-08 | |
| 102* | N. HADDAD | | GEORGES RIVER | 5TH | 2008-09 | |
| 102 102 | G. PARRY N. DAY | | CANTERBURY SUTHERLAND | 1ST 2ND | 1956-57 1964-65 | |
| 102 | T. RICHARDS | | LINDFIELD | 4TH | 1984-85 | |
| 102 | S. ABERCROMBIE | | LINDFIELD | 1ST | 1991-92 | |
| 102 102 | N. MATTHEWS M. COLLISON | | BEXLEY ROSEVILLE | 1ST 1ST | 1966-67 2002-03 | |
| 102 | B. DONALDSON | | MACQUARIE UNI | 151 1ST | 2002-03 | |
| 102 | T. AFFLECK | | PENNANT HILLS | 3RD | 2007-08 | |
| 101* 101* | R. LOPEZ D. NOYES | | LANE COVE RYDE | 3RD 2ND | 1998-99 1967-68 | |
| 101* | P. GANE | | EPPING | 2ND 2ND | 1975-76 | |
| 101* | L. FRY | | MACQUARIE UNI | 2ND | 1973-74 | |
| 101* 101* | C. RYAN N. DEERY | | ROSEVILLE HOLROYD HILLS | 4ТН 4ТН | 1986-87 2002-03 | |
| 101* | P. BASTOW | | NTH WEST SYDNEY | 4111 4TH | 2002-05 | |
| 101* | G. COWAN | | LINDFIELD | 3RD | 2011-12 | *** |
| 101 101 | R. HALL G. GUTHRIE | | SUTHERLAND MACQUARIE UNI | 1ST 3RD | 1962-63 1983-84 | |
| 101 | R. HALL | | CANTERBURY | 1ST | 1964-65 | |
| 100* | D. HUDSON | | MACQUARIE UNI | 2ND | 1983-84 | |
| 100* 100* | P. WOOD W. MARSHALL | | ROSEVILLE EPPING | 2ND 3RD | 1966-67 1987-88 | |
| 100* | T. SUCHY | | CANTERBURY | 1ST | 1968-69 | |
| 100* | G. BRAZIER | | ROSEVILLE | 2ND | 1970-71 | |
| 100* 100* | J. AFFLECK M. ROUILLON | | LINDFIELD BURWOOD | 5ТН 5ТН | 2001-02 2004-05 | |
| 100* | M. COLLISON | | EPPING | 1ST | 2005-06 | |
| 100 | G. PARRY | | BURWOOD | 1ST | 1951-52 | |
| 100 100 | D. PERKINS T. ROSS | | LANE COVE CANTERBURY | 1ST 2ND | 1951-52 1980-81 | |
| 100 | D. HARVEY | | LANE COVE | 4TH | 1984-85 | FINAL |
| 100 | B. COUPAR B. COLLISON | | PENNANT HILLS | 2ND 1ST | 1986-87 2005-06 | |
| 100 100 | B. COLLISON G. KENNY | | LINDFIELD PENNANT HILLS | 181 2ND | 2005-06 1982-83 | |
| 100 | C. WATSON | v's | PENNANT HILLS | 1ST | 2006-07 | |
| 100 | K. BULANTHSINGHALA | v's | LANE COVE | 2ND | 2008-09 | |
| | | | | | | |

SEVEN WICKETS IN AN INNINGS SINCE (1951-52) Total 108 <u>WKTS</u> NAME **OPPONENT GRADE** SEASON 10/43K. WILLIAMS v's SYDNEY UNI 3RD 1966-67 1953-54 9/40 G. PARRY v's HORNSBY 1ST **D. HARVEY** LINDFIELD 1985-86 8/2 v's 1ST STRATHFIELD 1986-87 8/13 R. JOHNSON v's 3RD 8/18 **D. DAWSON** v's SOUTHERN DISTRICTS 3RD 2002-03 8/21 **B. MEREDITH** v's RYDE 2ND 1960-61 8/24 V. ELLIOTT v's BEXLEY 1ST 1974-75 RYDE 8/27 **R. JOHNSON** v's 1ST 1972-73 LINDFIELD 8/28 **D. HARVEY** 1983-84 v's 1ST 8/28 G. PARRY v's UNKNOWN 1ST 1956-57 8/33 D. GILLARD WENTWORTHVILLE 1976-77 v's 3RD 8/34 I. ZUBAK v's MACQUARIE UNI 4TH 1985-86 8/34 S. MEIER v's UNKNOWN 1ST 1951-52 P. ROSBOROUGH CANTERBURY 8/35 v's 1988-89 4TH 8/38 P. ABBOUD v's SOUTHERN DISTRICTS 4TH 2002-03 8/43 A. DOWNTON WENTWORTHVILLE 1989-90 SEMI v's 2ND 8/44 **R. JOHNSON** v's ROSEVILLE 3RD 1982-83 8/51 M. McDERMOTT v's HILLS SHIRE (B'HILLS) 2ND 1998-99 8/53 PENNANT HILLS 2003-04 P. SULLIVAN v's 1ST 8/55 M. WOOD v's MACQUARIE UNI 3RD 1996-97 8/61 K. WOODCROFT SUTHERLAND 3RD 1964-65 v's 8/65 **R. TURNBULL** v's BEXLEY 2ND 1968-69 8/81 A. RUDGELEY v's LANE COVE 1ST 1968-69 7/3T. OWENS WARRINGAH 1993-94 v's 4TH 7/6 I. KAHN LANE COVE 2009-10 v's 2ND 7/8W. BALFOUR v's ROSEVILLE 1962-63 1ST 7/9 T. PALMER v's LANE COVE 2ND 1999-00 *** 7/12 A. MARZOUK v's NTH WEST SYDNEY 2ND 2011-12 7/14G. LANGLEY v's EPPING 4TH 1988-89 7/15**D. HARVEY** v's WARRINGAH 1ST 1978-79 1973-74 7/16 D. GILLARD LINDFIELD v's 3RD 7/16 W. BALFOUR v's UNKNOWN 1ST 1956-57 7/18 **D. HARVEY** BEXLEY 1976-77 v's 1ST EPPING 7/19 G. REYNOLDS v's 4TH 1998-99 **R. JOHNSON** PENNANT HILLS 7/21 v's 2ND 1981-82 WARRINGAH 7/21S. COOK v's 2006-07 1ST 7/23 **R. JOHNSON** v's BURWOOD 2ND 1987-88 7/23 G. PARRY v's UNKNOWN 1951-52 1ST 7/23S. ROY v's STH EAST SYDNEY 3RD 1995-96 7/23 M. ROSE v's EPPING 4TH 1995-96 PENNANT HILLS 7/23**D. PAPANIS** 3RD 2007-08 v's 7/23 L. CHRISTOU PENNANT HILLS 2011-12 *** v's 3RD T. BURTON EPPING 7/24v's 2ND 1988-89 7/24J. ETTO v's LANE COVE 2ND 1985-86 7/24 G. PARRY v's CANTERBURY 1ST 1962-63 T. BURTON WENTWORTHVILLE 7/25 v's 4TH 1984-85 7/27 D. ROLL v's WARRINGAH 2ND 1984-85 7/27 SUTHERLAND R. HALL v's 1ST 1966-67 7/27 M. McDERMOTT v's WARRINGAH 3RD 1995-96 7/29 G. PARRY v's EPPING 1ST 1962-63 MACQUARIE UNI 7/29I. JOHNSON 1ST v's 1976-77 7/29 W. SHEARGOLD CANTERBURY 1987-88 v's 4TH 7/29 BLACKTOWN M. WOOD 1994-95 v's 3RD 7/29K. BARTHOLOMEUSZ v's SOUTH SYDNEY 4TH 2008-09 7/30 N. DAY v's LINDFIELD 2ND 1960-61 7/30A. SMEE ROSEVILLE v's 2ND 1977-78 W. BALFOUR v's PENNANT HILLS 7/31 1ST 1964-65 7/31 G. PARRY v's RYDE 1961-62 1ST 7/32 S. VIDLER v's ROSEVILLE 1ST 1998-99 7/32 J. BERRY v's PENNANT HILLS 1ST 1975-76 7/32G. SIMMONS LANE COVE v's 3RD 1974-75 J. DOWLING GEORGES RIVER 2003-04 7/32v's 1ST **B. MOORE** LINDIELD 1973-74 7/33v's 2ND 7/33 M. PARRY v's UNKNOWN 1ST 1954-55 7/33 M. McDERMOTT WARRINGAH 3TH 1999-00 v's 7/34 **D. PERKINS** v's UNKNOWN 1ST 1955-56 7/34K. REMINGTON v's UNKNOWN 1ST 1951-52 7/34 M. KENNEDY v's MACOUARIE UNI 4TH 1987-88 7/35 S. GUTHRIE v's WENTWORTHVILLE 1985-86 2ND 7/35 **B. MOORE** v's CANTERBURY 2ND 1968-69 7/35A. RUDGELEY v's CANTERBURY 2ND 1965-66 7/35 M. PARRY v's UNKNOWN 1ST 1953-54 M. McDERMOTT WARRINGAH 2000-01 QFINAL 7/353TH v's 7/35 J. KING v's EPPING 5TH 2001-02

SEVEN WICKETS OR MORE IN AN INNINGS (cont'd)

| I. JOHNSON | v's | BURWOOD | 1ST | 1978-79 |
|------------------|-----|--------------------|-----|---------|
| J.SKINNER | v's | LINDFIELD | 1ST | 1963-64 |
| K. WILLIAMS | v's | EPPING | 3RD | 1965-66 |
| G. WILLMOTT | v's | UNKNOWN | 2ND | 1956-57 |
| R. HOLMES | v's | LANE COVE | 2ND | 1966-67 |
| J. BERRY | v's | RYDE | 1ST | 1965-66 |
| A. SMEE | v's | CANTERBURY | 2ND | 1970-71 |
| G. PARRY | v's | BURWOOD | 1ST | 1958-59 |
| F. MOLSKI | v's | MACQUARIE UNI | 2ND | 1980-81 |
| K. WILLIAMS | v's | WESTERN SUBURBS | 3RD | 1965-66 |
| M. BENSEMANN | v's | LINDFIELD | 2ND | 1991-92 |
| C. GARDINER | v's | SOUTH SYDNEY | 1ST | 2011-12 |
| R. YOUNAN | v's | STRATHFIELD | 1ST | 1997-98 |
| L. WATKINS | v's | PENNANT HILLS | 2ND | 1963-64 |
| M. PARRY | v's | UNKNOWN | 1ST | 1954-55 |
| A. JULIEN | v's | WENTWORTHVILLE | 4TH | 1988-99 |
| F. MOLSKI | v's | LANE COVE | 1ST | 1975-76 |
| R. HOLMES | v's | LANE COVE | 2ND | 1966-67 |
| S. ALAM | v's | SOUTHERN DISTRICTS | 3RD | 2010-11 |
| A. RUDGELEY | v's | RYDE | 2ND | 1962-63 |
| N.DAY | v's | EPPING | 2ND | 1960-61 |
| D. BURTON | v's | BLACKTOWN | 3RD | 1999-00 |
| A. RUDGELEY | v's | EPPING | 1ST | 1967-68 |
| A. OSTLER | v's | CANTERBURY | 3RD | 1968-69 |
| W. SHEARGOLD | v's | WARRINGAH | 4TH | 1987-88 |
| M. SZADY | v's | WARRINGAH | 5TH | 2005-06 |
| S. GUTHRIE | v's | EPPING | 3RD | 1980-81 |
| G. BERRY | v's | EPPING | 2ND | 1965-66 |
| D. GILLARD | v's | PENNANT HILLS | 3RD | 1975-76 |
| W. BALFOUR | v's | EPPING | 1ST | 1959-60 |
| K. WILLIAMS | v's | CANTERBURY | 3RD | 1966-67 |
| D. HARVEY | v's | CANTERBURY | 1ST | 1976-77 |
| D. HARVEY | v's | PENNANT HILLS | 1ST | 1977-78 |
| I. JOHNSON | v's | WENTWORTHVILLE | 1ST | 1979-80 |

HATRICKS TAKEN (Total 31)

| 1ST | GRADE | W. PEPPER | v's | HILLS SHIRE | 1996-97 (B,L,C) |
|-------------|-------|------------------|-------------|-----------------------|----------------------------|
| | | J. DOWLING | v's | ROSEVILLE | 2000-01 (C,C,B) |
| | | M. KIRWAN | v's | SOUTH SYDNEY | 2008-09 (C,C,L) |
| | | C. WATSON | v's | GEORGES RIVER | 2007-08 (S,C+B,B) |
| | | D. JOHNSON | v's | MACQUARIE UNI | 2010-11 (L,B,B) |
| | | M. KIRWAN | v's | EPPING | 2010-11 (L,B,C) |
| 2ND | GRADE | K. WOODCROFT | v's | LINDFIELD | 1965-66 (B,B,B) |
| | | S. HOLMES | v's | SUTHERLAND | 1967-68 (B,L,B) |
| | | G. SAUNDERS | v's | WENTWORTHVILLE | 1981-82 (L,B,B) |
| | | M. KOSZEK | v's | STRATHFIELD | 1995-96 (L,L,L) |
| | | B. STONE | v's | STRATHFIELD | 1995-96 (C,C,B) |
| | | I. KAHN | v's | LINDFIELD | 2009-10 (B,L,B) |
| | | I. KAHN | v's | SOUTHN DISTRICTS | 2009-10 (B,B,L) |
| 3RD | GRADE | G. SIMMONS | v's | LINDFIELD | 1964-65 (B,C,B) |
| | - | S. GREENTREE | v's | UNI NSW | 1964-65 (L,L,B) |
| | | K. WILLIAMS | v's | LANE COVE | 1965-66 (B,L,C) |
| | | D. TRIBOLET | v's | WENTWORTHVILLE | 1977-78 (L,B,C) |
| | | W. MARSHALL | v's | PENNANT HILLS | 1985-86 (B,L,C) |
| | | W. GREEN | v's | LANE COVE | 1993-94 (C,B,S) |
| | | J. DOWLING | v's | HOLROYD | 1996-97 (B,B,C) |
| | | M. EGAN | v's | HILLS SHIRE | 1998-99 (B,B,L) |
| | | M. MITCHELL | v's | STRATHFIELD | 2001-02 (C,C,L) |
| | | S. LIYANAGE | v's | LANE COVE | 2004-05 (TBA) |
| | | D. PAPANIS | v's | Nth W. HURRICANES | 2008-09 (B,B,B) |
| | | A. BAKER | v's | MACQUARIE UNI | 2009-10 (C,C,C) |
| 4 TH | GRADE | W. SAUNDERS | v's | LANE COVE | 1995-96 (C,C,L) |
| | | P. ABBOUD | v's | MACQUARIE UNI | 2007-08 (B,B,C) |
| | | K. BARTHOLOMEUSZ | v's | SOUTH SYDNEY | 2008-09 (B,B,B) |
| 5TH | GRADE | J. KING | v's | EPPING | 2001-02 (C,B,L) |
| 511 | UNADE | T. MILLER | | SOUTH SYDNEY | 2006-07 |
| | | S. SEBASTIAN | | LINDFIELD BLUE | 2000-07 2009-10 (C,C,B) |
| | | | | | |
| | | (B =BOWI | LED, C =CAU | UGHT, L =LBW, S=STUMI | PED) |

BATSMEN

1000

RUN

CLUB - 142 Members Since 1951

| | NAME | TOT | RUN 1ST | RUN 2ND | RUN 3RD | RUN 4TH | MET CUP | INN | NO | <u>50</u> | <u>100</u> | HS | AVE | CTCH | MTCH |
|----------|----------------------|--------------|-------------|--------------|--------------|-------------|------------|------------|----------|-----------|------------|----------------|----------------|------------|------------|
| T. | ROSS | 7339 | 2558 | 649 | 1619 | 1683 | 830 | 298 | 31 | 35 | 9 | 170 x | 27.49 | 265 | 292 |
| T. | SUCHY | 7335 | 4773 | 1719 | 800 | 43 | - | 382 | 39 | 26 | 4 | 118 | 21.38 | 154 | 340 |
| G. | PARRY | 6368 | 6365 | - | 3 | - | - | 225 | 14 | 41 | 6 | 130 | 30.18 | 150 | 205 |
| M. W. | COTTER SHEPHERD | 5935 5234 | 1062 70 | 2371 2029 | 1413 1796 | 705 1339 | 384 | 303 317 | 27 52 | 32 13 | 4 | 108 91 x | 21.50 19.75 | 112 186 | 281 310 |
| R. | GENTLES | 5099 | 2620 | 590 | 1454 | 435 | 0 | 277 | 39 | 18 | 1 | 117 x | 21.42 | 120 | 258 |
| K. | COLLINS | 5083 | 2293 | 1785 | 905 | 100 | - | 258 | 50 | 19 | 0 | 92 | 24.44 | 97 | 253 |
| P. | PERCEY | 4685 | 669 | 2589 | 984 | 443 | - | 286 | 45 | 15 | 1 | 119 x | 19.44 | 141 | 265 |
| J. D. | ROSS NOYES | 4343 4217 | 4021 | 277 1803 | 45 508 | - 295 | - | 251 236 | 15 24 | 16 17 | 02 | 91 103 | 18.40 19.89 | 292 89 | 210 215 |
| G. | RYAN | 4193 | 169 | 1061 | 1778 | 780 | 405 | 222 | 24 | 15 | 5 | 150 | 20.97 | 76 | 194 |
| Р. | PERKINS | 4176 | 348 | 3007 | 821 | - | - | 288 | 12 | 13 | 2 | 114 | 15.13 | 88 | 170 |
| J. | BELL | 4169 | 0 | 78 | 328 | 3578 | 185 | 185 | 17 | 17 | 4 | 118 | 24.82 | 206 | 167 |
| C. | WATSON | 3819 | 3819 | - | - | - | - | 103 | 15 | 18 | 7 | 201 x | 43.40 | 46 | 92 |
| R. | BARBON | 3815 | 408 | 1623 | 1553 | 223 | 8 | 191 | 43 | 20 | 0 | 89 | 25.78 | 101 | 207 |
| S. R. | FREEBURN JOHNSON | 3781 3671 | 552 1952 | 1643 920 | 1067 623 | 358 176 | 161 | 183 205 | 19 46 | 17 15 | 2 0 | 102 x 91 | 23.05 23.09 | 131 87 | 183 187 |
| D. | TRIBOLET | 3579 | 36 | 2537 | 966 | 40 | - | 331 | 41 | 9 | 0 | 68 | 12.34 | 270 | 358 |
| B. | DONALDSON | 3513 | 3359 | 154 | 0 | 0 | 0 | 119 | 14 | 17 | 6 | 202 x | 33.46 | 58 | 115 |
| G. | SANDERS | 3431 | 0 | 4 | 269 | 1321 | 1837 | 206 | 5 | 12 | 0 | 93 | 17.07 | 57 | 185 |
| B. | BALFOUR | 3424 | 3417 | 7 | - | - | - | 186 | 27 | 13 | 1 | 112 | 21.53 | 126 | 175 |
| G. J. | KENNY NOVOSEL | 3417 3379 | 86 23 | 1683 1913 | 1355 968 | 293 398 | - 77 | 168 192 | 11 17 | 16 14 | 2 1 | 102 111 x | 21.76 19.31 | 37 101 | 140 181 |
| J. D. | BETTIOL | 3378 | 18 | 1913 | 968 788 | 598 665 | 136 | 192 | 17 | 14 10 | 2 | 107 x | 19.51 | 76 | 162 |
| D. | PERKINS | 3290 | 3290 | - | - | - | - | 115 | 4 | 18 | 5 | 144 | 29.64 | 35 | 130 |
| K. | WICKS | 3217 | 2789 | 134 | 92 | 202 | - | 172 | 16 | 13 | 0 | 96 | 20.62 | 58 | 156 |
| Р. | MOONEY | 3121 | - | 1044 | 2077 | - | - | 185 | 15 | 14 | 1 | 104 | 18.36 | 80 | 140 |
| S. | BLOMFIELD | 3092 | 0 | 18 | 693 | 2317 | 64 | 201 | 17 | 10 | 1 | 107 x | 16.80 | 59 | 182 |
| D. K. | VEIGEL GRIFFITHS | 3060 2974 | 485 1508 | 1959 1466 | 528 | - 88 | - | 206 143 | 22 6 | 8 13 | 0 | 73 111 | 16.63 21.71 | 109 158 | 186 120 |
| R. D. | BURTON | 2974 | 206 | 72 | 2634 | 24 | 0 | 145 | 37 | 9 | 3 | 138 x | 21.71 | 87 | 120 |
| м. | COLLISON | 2846 | 2846 | - | - | - | - | 100 | 8 | 12 | 6 | 160 | 30.93 | 135 | 92 |
| G. | KASSIS | 2837 | 1968 | 659 | 100 | 31 | 79 | 127 | 11 | 10 | 5 | 144 | 24.46 | 45 | 114 |
| N. | ROSS | 2778 | 518 | 691 | 299 | 1095 | 175 | 107 | 8 | 17 | 2 | 172 x | 28.06 | 52 | 111 |
| R. | LOPEZ | 2683 | 952 | 941 | 776 | 14 | - | 102 | 15 | 13 | 3 | 170 x | 30.84 | 27 | 88 |
| B. N. | TARLINTON HOPPER | 2642 2630 | 1409 110 | 650 1180 | 490 869 | 93 346 | - 125 | 186 155 | 17 12 | 9 11 | 0 | 74 111 | 15.63 18.39 | 129 158 | 158 143 |
| I. | JOHNSON | 2575 | 1769 | 385 | 227 | 194 | - | 168 | 38 | 7 | 0 | 77 | 19.81 | 91 | 171 |
| Р. | WOOD | 2572 | 1596 | 976 | - | - | - | 137 | 16 | 10 | 2 | 125 | 21.26 | 25 | 115 |
| c. | NOVOSEL | 2498 | 0 | 0 | 760 | 1679 | 59 | 165 | 11 | 9 | 1 | 110 | 16.22 | 87 | 167 |
| Р. | COSTIN | 2497 | 142 | 642 | 1201 | 395 | 117 | 169 | 12 | 7 | 0 | 78 | 15.90 | 62 | 155 |
| M. N. | ROUILLON RUGLESS | 2457 2401 | 50 1397 | 275 898 | 476 106 | 622 | 1034 | 178 131 | 23 9 | 6 9 | 1 | 100 x 112 | 15.85 19.68 | 115 47 | 174 108 |
| L. | REES | 2352 | 1255 | 898 894 | 183 | 20 | _ | 147 | 10 | 10 | 0 | 94 | 17.17 | 66 | 140 |
| L. | MARKS | 2334 | 1955 | 379 | - | - | - | 128 | 9 | 6 | 1 | 103 | 19.61 | 52 | 100 |
| М. | WOOD | 2310 | 1369 | 12 | 856 | 57 | 16 | 160 | 29 | 4 | 0 | 95 | 17.63 | 70 | 158 |
| R. | HALL | 2278 | 2105 | 173 | - | - | - | 99 | 10 | 4 | 4 | 106 | 25.60 | 49 | 95 |
| R. D. | HAKIM SCLAVOS | 2261 2202 | 0 1399 | 187 269 | 1298 534 | 647 0 | 129 | 91 123 | 10 15 | 12 10 | 2 1 | 155 x 108 x | 27.91 20.39 | 36 76 | 81 107 |
| D. D. | SCLAVOS | 2202 | 2180 | 11 | - 534 | - | - | 93 | 8 | 10 | 1 | 108 x 115 | 20.39 | 44 | 107 |
| Р. | ABBOUD | 2186 | 0 | 2 | 0 | 914 | 1270 | 171 | 28 | 4 | 0 | 79 | 15.29 | 53 | 198 |
| G. | STARKEY | 2141 | 6 | 297 | 982 | 685 | 171 | 121 | 23 | 8 | 1 | 103 x | 21.85 | 75 | 119 |
| D. | WOOD | 2121 | 457 | 519 | 517 | 98 | 530 | 112 | 15 | 15 | 1 | 125 x | 21.87 | 31 | 109 |
| с. | O'NEILL COWAN | 2102 2069 | 194 995 | 1799 | 0 | 36 226 | 73 | 119 132 | 16 12 | 12 3 | 0 | 89 x | 20.41 17.24 | 35 | 107 131 |
| I. N. | COWAN DEERY | 2069 | 0 | 521 161 | 261 857 | 607 | 66 434 | 132 | 12 17 | 3 5 | 1 2 | 147 x 104 | 17.24 | 46 48 | 131 |
| A. | INGLEBY | 2058 | 2058 | - | - | - | - | 128 | 11 | 9 | 0 | 74 | 17.59 | 72 | 125 |
| M. | TRELOAR | 2051 | 374 | 608 | 391 | 292 | 386 | 104 | 6 | 6 | 2 | 110 | 20.93 | 22 | 97 |
| s. | FINCH | 1934 | 175 | 1461 | 298 | - | - | 133 | 12 | 7 | 0 | 69 | 15.98 | 130 | 130 |
| K. | HARRISON | 1922 | 16 | 1455 | 451 | - | - | 195 | 24 | 3 | 0 | 54 151 v | 11.24 | 38 | 180 |
| G. E. | WESTERBERG BURGIN | 1905 1900 | 351 485 | 886 1088 | 460 327 | 208 | - | 102 94 | 14 10 | 4 11 | 1 0 | 151 x 85 | 21.65 22.62 | 52 27 | 94 125 |
| E. D. | HARVEY | 1900 | 1375 | 212 | - 527 | 299 | - | 111 | 8 | 6 | 2 | 116 | 18.31 | 76 | 125 |
| N. | WILLOUGHBY | 1884 | 136 | 494 | 801 | 272 | 181 | 118 | 7 | 5 | 1 | 127 x | 16.97 | 43 | 101 |
| N. | MATTHEWS | 1865 | 1865 | - | - | - | - | 61 | 2 | 7 | 2 | 105 | 31.61 | 86 | 70 |
| S. | KING | 1847 | - | 247 | 1329 | 271 | - | 114 | 12 | 8 | 0 | 75 | 18.11 | 51 | 122 |
| A. | MIHALJ | 1832 | 134 | 1048 | 460 | 31 | 159 | 85 105 | 4 | 11 | 0 | 105 112 x | 22.62 | 83 | 83 |
| S. B. | LIYANAGE FRANKSON | 1831 1822 | 0 | 421 57 | 1398 1074 | 12 491 | 0 200 | 105 109 | 15 9 | 6 7 | 1 2 | 113 x 138 | 20.34 18.22 | 46 36 | 101 101 |
| л. | SCORGIE | 1822 | 221 | 1442 | 143 | - 491 | - 200 | 109 | 16 | 3 | 0 | 76 | 17.37 | 60 | 94 |

BATSMEN

1000

RUN

CLUB - 142 Members Since 1951

| | NAME | TOT | RUN 1ST | RUN 2ND | RUN 3RD | RUN 4TH | MET CUP | INN | NO | <u>50</u> | <u>100</u> | HS | AVE | CTCH | MTCH |
|----------|-------------------------|--------------|-------------|--------------|-------------|------------|------------|-----------|----------|-----------|------------|---------------|----------------|----------|-----------|
| M. | PARRY | 1802 | 1802 | - | - | - | - | 74 | 4 | 9 | 1 | 109 | 25.74 | 43 | 70 |
| D. | DIAS | 1797 | 3 | 801 | 500 | 493 | 0 | 150 | 22 | 4 | 0 | 68 x | 14.04 | 52 | 137 |
| G. | WADE | 1784 | 24 | 416 | 1012 | 332 | - | 115 | 16 | 5 | 0 | 83 x | 18.02 | 40 | 90 |
| P. W. | BASTOW MARSHALL | 1781 1780 | 24 303 | 426 24 | 632 1401 | 691 52 | 8 | 97 68 | 27 14 | 6 8 | 1 3 | 101 x 125 | 25.44 32.96 | 50 26 | 117 54 |
| R. | HAWKER | 1738 | 208 | 387 | 786 | 188 | 169 | 112 | 6 | 8 | 0 | 80 | 16.40 | 76 | 97 |
| Р. | LEACY | 1693 | - | 267 | 1426 | - | - | 119 | 8 | 2 | 0 | 76 | 15.25 | 17 | 60 |
| L. | PENDREIGH | 1691 | 6 | 1264 | 301 | 120 | 0 | 147 | 26 | 5 | 0 | 65 | 13.98 | 59 | 151 |
| S. | ABERCROMBIE | 1660 | 1138 | 494 | 23 | 5 | - | 76 | 3 | 7 | 2 | 123 | 22.74 | 66 | 66 |
| C. | DALEY | 1643 | 62 | 765 | 576 | 212 | 28 | 103 | 12 | 9 | 0 | 75 | 18.05 | 85 | 95 |
| P. | ANANIN | 1632 | 191 | 399 | 921 | 75 | 46 | 58 | 9 | 10 | 2 | 141 x | 33.31 | 37 | 61 |
| М. В. | WAKEFORD TRELOAR | 1623 1599 | 19 560 | 540 535 | 497 325 | 331 57 | 236 122 | 81 122 | 14 16 | 5 5 | 2 | 145 x 83 x | 24.22 15.08 | 28 62 | 88 115 |
| Б. S. | RANA | 1599 | 51 | 1333 | 19 | 185 | 0 | 86 | 15 | 3 | 1 | 107 | 22.37 | 28 | 93 |
| G. | BERRY | 1585 | 40 | 589 | 956 | 0 | 0 | 124 | 13 | 2 | 0 | 65 | 14.28 | 36 | 98 |
| м. | HOLMES | 1576 | 0 | 450 | 273 | 853 | 0 | 112 | 11 | 4 | 0 | 73 x | 15.60 | 60 | 116 |
| A. | SMEE | 1574 | 121 | 836 | 585 | 32 | - | 150 | 20 | 2 | 0 | 52 | 12.11 | 105 | 142 |
| T. | BYRNES | 1571 | - | 51 | 1154 | 366 | - | 82 | 10 | 5 | 0 | 93 | 21.82 | 31 | 71 |
| R. | HADLEY | 1567 | 386 | 1095 | 86 | - | - | 103 | 8 | 2 | 1 | 109 | 16.49 | 61 | 135 |
| B. | HANSHAW | 1558 | 312 | 1016 | 159 | 71 | - | 84 | 6 | 7 | 0 | 70 x | 19.97 | 23 | 71 |
| N. | DAY | 1537 | 13 0 | 1276 1187 | 248 169 | - 23 | - 129 | 107 88 | 18 6 | 5 5 | 1 0 | 102 71 | 17.27 | 33 21 | 130 76 |
| N. B. | DISSANAYAKE TRIBOLET | 1508 1492 | 0 835 | 335 | 322 | 23 | 129 | 88 | 6 64 | 5 2 | 0 | 71 77 x | 18.39 11.57 | 21 81 | 219 |
| ь. S. | GITTE | 1492 | 9 | 485 | 483 | 377 | 133 | 51 | 10 | 10 | 2 | 151 x | 36.27 | 22 | 46 |
| р. | KLEIN | 1485 | 41 | 412 | 1032 | - | - | 100 | 10 | 5 | 0 | 93 | 16.50 | 37 | 101 |
| J. | COLEMAN | 1471 | 1084 | 387 | 0 | 0 | 0 | 105 | 40 | 2 | 0 | 58 x | 22.63 | 33 | 109 |
| G. | GUTHRIE | 1446 | 59 | 770 | 592 | 25 | - | 92 | 7 | 5 | 1 | 101 | 17.01 | 78 | 82 |
| м. | LABROOY | 1423 | 158 | 1265 | 0 | 0 | 0 | 67 | 12 | 6 | 1 | 110 x | 25.87 | 30 | 71 |
| н. | HARRISON | 1406 | 1247 | 100 | 59 | - | - | 117 | 19 | 1 | 0 | 52 | 14.35 | 63 | 155 |
| J. | DAVINO | 1401 | 29 | 735 | 389 | 248 | - | 100 | 8 | 4 | 0 | 60 | 15.23 | 59 | 95 |
| w. | SAUNDERS | 1355 | 0 | 256 | 293 | 522 | 284 | 73 | 6 | 5 | 1 | 105 | 20.22 | 24 | 67 |
| т. с. | BRISCOE | 1327 1324 | 1327 921 | - 49 | - 303 | - 51 | - | 77 56 | 8 2 | 3 8 | 1 | 108 147 | 19.23 24.52 | 24 | 65 49 |
| U. J. | WILKINSON WALSH ''' | 1324 | 1921 | 202 | 404 | 683 | - | 136 | 2 30 | 0 4 | 0 | 59 x | 12.34 | 64 41 | 157 |
| з. В. | COUPAR | 1286 | 538 | 529 | 219 | - | - | 83 | 20 | 4 | 1 | 100 | 20.41 | 55 | 84 |
| J. | HARRIS | 1280 | - | 39 | 340 | 901 | - | 83 | 8 | 5 | 0 | 95 | 17.07 | 48 | 77 |
| v. | CONNOR | 1271 | 728 | 152 | 254 | 137 | - | 119 | 22 | 3 | 0 | 70 x | 13.10 | 63 | 127 |
| R. | ANANDAPPA | 1254 | 0 | 187 | 303 | 712 | 52 | 53 | 5 | 5 | 1 | 187 | 26.13 | 21 | 49 |
| D. | JOHNSON | 1242 | 1242 | 0 | 0 | 0 | 0 | 52 | 11 | 8 | 1 | 129 x | 30.29 | 25 | 57 |
| В. | MOORE | 1234 | 189 | 854 | 191 | - | - | 128 | 30 | 2 | 0 | 78 x | 12.59 | 39 | 145 |
| R. | KNOTT | 1232 | 789 | 443 | - | - | - | 112 | 14 | 2 | 0 | 64 | 12.57 | 30 | 96 |
| J. v | JEWISS | 1220 | 0 248 | 146 204 | 470 766 | 604 | 0 | 69 99 | 14 15 | 5 2 | 0 | 98 x 76 | 22.18 | 32 38 | 91 76 |
| К. К. | JAMES GOUGH | 1218 1215 | 8 | 803 | 404 | - | - | 137 | 26 | 2 | 0 | 70 | 14.50 10.95 | 42 | 85 |
| L. | HOWARD | 1210 | 938 | 272 | - | - | - | 85 | 13 | 4 | 1 | 104 | 16.81 | 45 | 80 |
| D. | WRIGHT | 1207 | 656 | 304 | 231 | 16 | - | 65 | 5 | 2 | 0 | 65 | 20.12 | 35 | 69 |
| М. | FREEBURN | 1206 | 33 | 530 | 362 | 242 | 39 | 69 | 5 | 4 | 0 | 79 | 18.84 | 39 | 68 |
| A. | LOVERIDGE | 1193 | 7 | 343 | 726 | 40 | 77 | 76 | 7 | 4 | 0 | 99 x | 17.29 | 101 | 75 |
| Р. | McDERMID | 1171 | 301 | 728 | 45 | 97 | - | 57 | 10 | 6 | 0 | 86 x | 24.91 | 30 | 54 |
| S. | COOK | 1168 | 138 | 71 | 959 | 0 | 0 | 51 | 11 | 5 | 2 | 115 x | 29.20 | 25 | 58 |
| G. S. | LANGLEY PERKS | 1166 1143 | 26 0 | 228 40 | 552 542 | 360 561 | - | 58 48 | 4 | 5 8 | 0 | 90 81 | 21.59 25.98 | 51 25 | 53 42 |
| 5. R. | WILEY | 1143 | 808 | 40 241 | 542 83 | - 561 | - | 48 52 | 4 | 8 6 | 0 | 81 87 | 25.98 | 25 22 | 42 |
| N. | TROY | 1132 | 1130 | 0 | 0 | 0 | _ | 54 | 1 | 7 | 1 | 131 | 23.38 | 11 | 40 |
| B. | COLLISON | 1129 | 1129 | 0 | 0 | 0 | 0 | 29 | 0 | 7 | 2 | 109 | 38.93 | 7 | 24 |
| M. | BENSEMAN | 1088 | 526 | 473 | 89 | 0 | - | 74 | 13 | 3 | 0 | 65 x | 17.84 | 28 | 64 |
| C. | ZAMMITT | 1081 | 233 | 227 | 327 | 294 | - | 41 | 2 | 4 | 2 | 109 | 27.72 | 13 | 36 |
| S. | LUCAS | 1081 | - | 339 | 674 | 68 | - | 75 | 13 | 2 | 0 | 83 | 17.44 | 36 | 65 |
| К. | FARLEY | 1064 | 598 | 466 | - | - | - | 64 | 9 | 2 | 1 | 126 x | 19.35 | 35 | 58 |
| A. | FARLEY | 1063 | 33 | 255 | 319 | 456 | - | 48 | 5 | 5 | 1 | 104 x | 24.72 | 35 | 41 |
| C. D | WHITE CORBETT | 1062 1037 | 822 1037 | 76 - | - 130 | 34 | 0 | 39 48 | 0 | 10 5 | 0 | 90 105 | 27.23 21.60 | 28 23 | 36 49 |
| D. J. | CORBETT | 1037 | 450 | 453 | 3 | 131 | 0 | 48 93 | 24 | 5 1 | 1 | 105 | 21.60 15.03 | 23 | 90 49 |
| J. N. | TAYLOR | 1037 | 430 936 | 455 98 | 0 | 0 | 0 | 42 | 3 | 3 | 3 | 117 x | 26.51 | 28 | 39 |
| м. | KIRWAN | 1034 | 1034 | 0 | 0 | 0 | 0 | 69 | 9 | 3 | 0 | 89 | 17.23 | 19 | 70 |
| P. | SMITH | 1031 | 0 | 0 | 0 | 778 | 253 | 55 | 2 | 7 | 0 | 82 x | 19.45 | 20 | 50 |
| A. | BAKER | 1029 | 0 | 44 | 547 | 344 | 94 | 110 | 38 | 1 | 0 | 70 x | 14.29 | 59 | 141 |
| R. | CASSELL | 1015 | 975 | - | 40 | - | - | 39 | 6 | 5 | 1 | 110 | 30.76 | 19 | 71 |
| F. | WICKS | 1011 | 1 | 870 | 140 | - | - | 76 | 4 | 4 | 0 | 80 | 14.04 | 20 | 79 |
| R. | JANCZUK | 1006 | 200 | 744 | 62 | - | - | 70 | 3 | 3 | 0 | 53 | 15.01 | 28 | 77 |
| B. | BURTON | 1004 | 189 | 485 | 298 | 32 | - | 77 | 6 | 5 | 0 | 66 | 14.14 | 22 | 74 |
| K. | THAYANANTHAN | 1003 | 0 | 798 | 205 | 0 | 0 | 52 | 3 | 5 | 0 | 81 | 20.47 | 19 | 47 |

BOWLERS 100 WICKET CLUB 86 Members (Since 1951)

| | NAME | TOT | <u>WKT</u> <u>1ST</u> | WKT 2ND | WKT <u>3RD</u> | <u>WKT</u> <u>4TH</u> | <u>WKT</u> <u>5TH</u> | OVER | M | RUNS | BEST | <u>5</u> FOR | AVE | CTCH | мтсн |
|----|------------|-----|--------------------------|------------|-------------------|--------------------------|--------------------------|------|-------|------|------|-----------------|-------|------|------|
| G. | PARRY | 613 | 613 | 0 | 0 | 0 | 0 | 2492 | 494 | 7377 | 9\40 | 36 | 12.03 | 150 | 205 |
| R. | JOHNSON | 595 | 310 | 140 | 98 | 47 | 0 | 2669 | 603 | 7181 | 8\13 | 30 | 12.07 | 87 | 187 |
| A. | RUDGELEY | 575 | 330 | 231 | 14 | 0 | 0 | 2532 | 367 | 9420 | 8\81 | 29 | 16.38 | 65 | 210 |
| D. | TRIBOLET | 460 | 5 | 298 | 151 | 6 | 0 | 1718 | 193 | 7706 | 6\18 | 11 | 16.75 | 270 | 358 |
| I. | JOHNSON | 398 | 306 | 47 | 28 | 17 | 0 | 2478 | 623 | 6154 | 7\29 | 20 | 15.46 | 91 | 171 |
| w. | BALFOUR | 386 | 386 | 0 | 0 | 0 | 0 | 1549 | 186 | 5591 | 7\8 | 16 | 14.48 | 126 | 275 |
| B. | TRIBOLET | 350 | 230 | 94 | 25 | 1 | 0 | 2200 | 435 | 6123 | 6\15 | 10 | 17.49 | 81 | 219 |
| D. | BURTON | 320 | 37 | 17 | 265 | 1 | 0 | 2106 | 529 | 5512 | 7\51 | 7 | 17.23 | 87 | 186 |
| D. | HARVEY | 311 | 272 | 29 | 0 | 10 | 0 | 1551 | 383 | 3964 | 8\2 | 20 | 12.75 | 76 | 109 |
| J. | DOWLING | 302 | 261 | 13 | 27 | 1 | 0 | 1697 | 346 | 5062 | 7\32 | 16 | 16.76 | 24 | 123 |
| A. | SMEE | 274 | 35 | 131 | 108 | 0 | 0 | 1251 | 301 | 4028 | 7\30 | 8 | 14.70 | 105 | 142 |
| v. | CONNER | 265 | 144 | 41 | 53 | 27 | 0 | 1628 | 407 | 4221 | 6\9 | 10 | 15.93 | 63 | 127 |
| м. | McDERMOTT | 259 | 2 | 94 | 150 | 13 | 0 | 1580 | 355 | 4388 | 8\51 | 11 | 16.94 | 29 | 102 |
| м. | POTTER | 257 | 0 | 1 | 21 | 113 | 122 | 1675 | 346 | 4579 | 6\34 | 3 | 17.82 | 45 | 168 |
| В. | MOORE | 254 | 78 | 155 | 21 | 0 | 0 | 1223 | 165 | 4270 | 7\33 | 10 | 16.81 | 39 | 145 |
| s. | GUTHRIE | 244 | 135 | 75 | 32 | 2 | 0 | 1670 | 405 | 4231 | 7\35 | 8 | 17.34 | 42 | 121 |
| D. | GILLARD | 231 | 0 | 0 | 231 | 0 | 0 | 724 | 120 | 3123 | 8\33 | 12 | 13.52 | 34 | 79 |
| К. | GOUGH | 218 | 2 | 125 | 91 | 0 | 0 | 831 | 106 | 2930 | 6\35 | 5 | 13.44 | 42 | 85 |
| J. | WALSH "" | 216 | 5 | 47 | 88 | 76 | 0 | 1491 | 342 | 3915 | 6\43 | 5 | 18.13 | 41 | 157 |
| А. | BAKER | 216 | 0 | 23 | 112 | 46 | 35 | 1239 | 201.3 | 4429 | 6\66 | 3 | 20.50 | 59 | 141 |
| R. | HALL | 215 | 213 | 2 | 0 | 0 | 0 | 1024 | 135 | 3615 | 7\27 | 9 | 16.81 | 49 | 95 |
| J. | SKINNER | 214 | 195 | 17 | 2 | 0 | 0 | 1024 | 182 | 3399 | 7\37 | 8 | 15.88 | 82 | 137 |
| J. | COLEMAN | 208 | 180 | 28 | 0 | 0 | 0 | 1301 | 239 | 3878 | 6\19 | 8 | 18.64 | 33 | 109 |
| N. | DAY | 206 | 0 | 192 | 14 | 0 | 0 | 767 | 87 | 2737 | 7\30 | 10 | 13.29 | 33 | 130 |
| Р. | ABBOUD | 200 | 0 | 0 | 0 | 125 | 75 | 1551 | 310 | 4579 | 8\38 | 6 | 22.90 | 53 | 194 |
| R. | BARBON | 189 | 6 | 149 | 27 | 5 | 2 | 1145 | 268 | 3219 | 6\34 | 3 | 17.03 | 101 | 207 |
| J. | BERRY | 189 | 168 | 21 | 0 | 0 | 0 | 863 | 86 | 3406 | 7\32 | 10 | 18.02 | 39 | 90 |
| Р. | BASTOW | 188 | 4 | 15 | 111 | 57 | 1 | 1269 | 256 | 4154 | 6\61 | 4 | 22.10 | 50 | 117 |
| М. | MITCHELL | 184 | 72 | 55 | 52 | 3 | 2 | 1119 | 251 | 3256 | 5\22 | 6 | 17.70 | 21 | 93 |
| D. | PAPANIS | 183 | 0 | 48 | 113 | 19 | 3 | 987 | 217 | 2890 | 7\23 | 5 | 15.79 | 17 | 77 |
| L. | PENDREIGH | 183 | 2 | 139 | 37 | 5 | 0 | 1086 | 199 | 3040 | 6\65 | 5 | 16.61 | 59 | 151 |
| S. | HOLMES | 179 | 19 | 126 | 34 | 0 | 0 | 730 | 123 | 2350 | 6\25 | 13 | 13.13 | 14 | 135 |
| F. | MOLSKI | 179 | 98 | 62 | 19 | 0 | 0 | 830 | 154 | 2669 | 7\42 | 8 | 14.91 | 35 | 85 |
| | WICKS | 179 | 139 | 12 | 19 | 9 | 0 | 1059 | 201 | 3516 | 6\21 | 5 | 19.64 | 66 | 168 |
| Н. | HARRISON | 178 | 156 | 12 | 10 | 0 | 0 | 684 | 64 | 2965 | 5\41 | 1 | 16.66 | 63 | 155 |
| J. | JEWISS | 177 | 0 | 36 | 80 | 61 | 0 | 1161 | 287 | 3284 | 6\21 | 4 | 18.55 | 30 | 91 |
| | SIMMONS | 174 | 17 | 70 | 87 | 0 | 0 | 703 | 97 | 2730 | 7\32 | 10 | 15.69 | 24 | 101 |
| | ROSE | 174 | 6 | 76 | 64 | 23 | 5 | 1313 | 265 | 3892 | 7\23 | 5 | 22.37 | 29 | 108 |
| | SZADY | 171 | 0 | 18 | 80 | 57 | 16 | 911 | 208 | 2611 | 7\54 | 5 | 15.27 | 22 | 70 |
| | WOOD (Tom) | 166 | 166 | 0 | 0 | 0 | 0 | 1045 | 294 | 2076 | 6\28 | 13 | 12.51 | 20 | 47 |
| | WOOD | 166 | 26 | 0 | 124 | 14 | 2 | 1100 | 281 | 2667 | 8\55 | 8 | 16.07 | 70 | 158 |
| | KASSIS | 161 | 117 | 22 | 6 | 13 | 3 | 1134 | 277 | 2808 | 6\29 | 5 | 17.44 | 45 | 114 |
| | WATSON | 160 | 160 | 0 | 0 | 0 | 0 | 1017 | 239 | 3037 | 5\51 | 2 | 18.98 | 46 | 92 |
| М. | PARRY | 159 | 159 | 0 | 0 | 0 | 0 | 545 | 71 | 1941 | 7\33 | 12 | 12.21 | 43 | 70 |

BOWLERS 100 WICKET CLUB 86 Members (Since 1951)

| | NAME | TOT | <u>WKT</u> <u>1ST</u> | WKT 2ND | <u>WKT</u> <u>3RD</u> | <u>WKT</u> <u>4TH</u> | <u>WKT</u> <u>5TH</u> | OVER | M | RUNS | BEST | <u>5</u> FOR | AVE | СТСН | MTCH |
|------------|------------------|------------|--------------------------|------------|--------------------------|--------------------------|--------------------------|------------|------------|--------------|--------------|-----------------|----------------|----------|-----------|
| м. | LABROOY | 159 | 15 | 141 | 0 | 0 | 3 | 868 | 282 | 1993 | 7\16 | 6 | 12.53 | 30 | 71 |
| s. | PHILIPSON | 159 | 159 | 0 | 0 | 0 | 0 | 1048 | 232 | 3198 | 6\50 | 4 | 20.11 | 17 | 88 |
| J. | KNEZEVIC | 157 | 43 | 71 | 41 | 2 | 0 | 999 | 232 | 2624 | 6\27 | 3 | 16.71 | 17 | 74 |
| C. | O'NEILL | 157 | 10 | 128 | 0 | 6 | 13 | 922.5 | 174 | 2838 | 6\12 | 4 | 18.08 | 35 | 107 |
| Р. | SULLIVAN | 155 | 154 | 0 | 0 | 1 | 0 | 944 | 264 | 2157 | 8\53 | 4 | 13.92 | 23 | 59 |
| W . | SHEPHERD | 155 | 0 | 47 | 72 | 36 | 0 | 917 | 153 | 3436 | 6\19 | 2 | 22.17 | 186 | 310 |
| I. | COWAN | 154 | 59 | 57 | 22 | 14 | 2 | 994 | 240 | 3210 | 6\23 | 4 | 20.84 | 46 | 131 |
| S. | СООК | 150 | 64 | 4 | 82 | 0 | 0 | 718 | 150 | 2153 | 7\21 | 6 | 14.35 | 25 | 58 |
| B. | STONE | 149 | 5 | 111 | 21 | 10 | 2 | 1324 | 308 | 3598 | 5\3 | 2 | 24.15 | 27 | 100 |
| Р. | COSTIN | 146 | 0 | 24 | 90 | 19 | 13 | 969 | 231 | 2778 | 5\13 | 4 | 19.03 | 62 | 155 |
| K. | WILLIAMS | 144 | 0 | 7 | 137 | 0 | 0 | 466 | 89 | 1580 | 10\43 | 9 | 10.97 | 23 | 27 |
| S. | MEIER | 143 | 143 | 0 | 0 | 0 | 0 | 569 | 100 | 1705 | 8\34 | 10 | 11.92 | 10 | 52 |
| J. | СООК | 138 | 72 | 63 | 2 | 1 | 0 | 959 | 231 | 2609 | 5\32 | 1 | 18.91 | 28 | 90 |
| L. | CHRISTOU | 137 | 0 | 16 | 72 | 29 | 20 | 518 | 97 | 1621 | 7\23 | 6 | 11.83 | 22 | 46 |
| Р. | JACKYMIN | 134 | 22 | 96 | 14 | 2 | 0 | 765 | 133 | 2696 | 6\29 | 3 | 20.12 | 36 | 101 |
| В. | COUPAR | 133 | 52 | 56 | 25 | 0 | 0 | 791 | 188 | 2137 | 5\42 | 2 | 16.07 | 55 | 84 |
| G. | WESTERBERG | 131 | 19 | 68 | 36 | 8 | 0 | 877 | 175 | 2606 | 6\30 | 3 | 19.89 | 52 | 94 |
| В. | HEDDLE | 128 | 4 | 90 | 23 | 11 | 0 | 740 | 207 | 1709 | 5\39 | 2 | 13.35 | 16 | 58 |
| D. | JOHNSON | 128 | 128 | 0 | 0 | 0 | 0 | 694 | 128 | 1871 | 5\12 | 2 | 14.62 | 25 | 57 |
| Т. | SUCHY | 127 | 48 | 32 | 44 | 3 | 0 | 850 | 272 | 2740 | 6\41 | 3 | 21.57 | 154 | 340 |
| K. | WOODCROFT | 126 | 34 | 49 | 43 | 0 | 0 | 481 | 92 | 1674 | 8\61 | 7 | 13.29 | 11 | 39 |
| G. | BERRY | 125 | 1 | 46 | 78 | 0 | 0 | 520 | 66 | 2195 | 7\57 | 2 | 17.56 | 36 | 98 |
| G. | KENNY | 124 | 1 | 63 | 59 | 1 | 0 | 798 | 188 | 2176 | 6\21 | 4 | 17.55 | 37 | 140 |
| D. | ROLL | 122 | 8 | 68 | 43 | 3 | 0 | 716 | 218 | 1489 | 7\27 | 7 | 12.20 | 19 | 51 |
| В. | MEREDITH | 118 | 0 | 118 | 0 | 0 | 0 | 464 | 76 | 1672 | 8\21 | 5 | 14.17 | 15 | 54 |
| J. | AITKEN | 117 | 73 | 8 | 0 | 12 | 24 | 441 | 75 | 1432 | 6\44 | 3 | 12.24 | 30 | 174 |
| M . | WAKEFORD | 116 | 5 | 64 | 25 | 14 | 8 | 690 | 134 | 2226 | 6\46 | 1 | 19.19 | 28 | 88 |
| R. | HADLEY | 115 | 12 | 95 | 8 | 0 | 0 | 615 | 122 | 1882 | 6\21 | 2 | 16.37 | 61 | 135 |
| S. | RANA | 115 | 10 | 98 | 5 | 2 | 0 | 783 | 147 | 2385 | 5\24 | 3 | 20.74 | 28 | 93 |
| | WOOD | 112 | 16 | 4 | 31 | 22 | 39 | 575 | 73 | 2111 | 6\36 | 2 | 18.85 | 31 | 109 |
| | KAHN | 108 | 5 | 103 | 0 | 0 | 0 | 496 | 111 | 1284 | 7\6 | 8 | 11.89 | 11 | 41 |
| | DALEY | 107 | 8 | 31 | 53 | 13 | 2 | 598 | 114 | 1982 | 5\27 | 1 | 18.52 | 82 | 94 |
| | McDERMID | 106 | 28 | 53 | 3 | 22 | 0 | 590 | 129 | 1640 | 5\24 | 2 | 15.47 | 30 | 54 |
| | MASTERSON | 106 | 7 | 77 | 6 | 16 | 0 | 788 | 236 | 1819 | 6\15 | 7 | 17.16 | 31 | 55 |
| S. | BELL | 106 | 0 | 0 | 37 | 69 | 0 | 698 812 | 171 | 1854 | 5\19 | 5 | 17.49 | 12 | 54 |
| | WARNER KASSIS | 105 | 0 | 33 | 21 20 | 51 84 | 0 | 812 756 | 238 | 1847 2008 | 6\27 6\67 | 4 | 17.59 | 24 | 80 61 |
| | KASSIS KLEIN | 105 105 | 0 | 1 29 | 20 76 | 84 0 | 0 | 756 | 145 109 | 2008 | 6\67 5\32 | 4 | 19.12 19.55 | 13 37 | 61 101 |
| | NLEIN O'BRIEN | 105 | 0 | 29 1 | 76 53 | 50 | 0 | 611 892 | 200 | 2053 | 5\32 6\40 | 1 3 | 25.88 | 26 | 62 |
| | LAGATS | 104 | 0 | 33 | 53 47 | 50 22 | 0 | 892 645 | 200 139 | 1689 | 5\23 | 3 1 | 25.88 16.56 | 20 | 62 56 |
| | GATRICK | 102 | 31 | 55 52 | 47 | 1 | 1 | 803 | 139 | 2324 | 5\23 5\44 | 2 | 22.78 | 20 | 50 67 |
| | MOLONEY | | - | - | 0 | | | | | | | | | | |
| J. | MULUNEY | 101 | 101 | 0 | U | 0 | 0 | 803 | 231 | 1862 | 6\12 | 3 | 18.44 | 14 | 59 |

CLUB STATISTICS FOR ALL GRADES

TEAM SCORES OF 350 + MADE BY AUBURN

| | TE | AM S | CORES OF 350 + MADE BY | Y AUBURN | | |
|---|---------------------------------|--|--|---|--|-------|
| <u>SCORE</u> | | | OPPONENT | <u>GRADE</u> | <u>SEASON</u> | |
| 7 / 410 | dec | v's | BURWOOD | 3RD | 2008 - 09 | |
| 6 / 406 | dec | v's | LANE COVE | 2ND | 1964 - 65 | |
| 6 / 383 | dec | v's | MACQUARIE UNI | 4TH | 2007 - 08 | SEMI |
| 4 / 382 | dec | v's | GEORGES RIVER | 1ST | 2002 - 03 | |
| 377 | | v's | ROSEVILLE | 1ST | 1964 - 65 | |
| 8 / 376 | dec | v's | EPPING | 1ST | 2004 - 05 | |
| 375 | | v's | ROSEVILLE | 3RD | 2008 - 09 | |
| 5 / 371 | dec | v's | LANE COVE | 2ND | 2008 - 09 | |
| 7 / 369 | | v's | MACQUARIE UNI | 3RD | 2008 - 09 | |
| 6 / 368 | | v's | SOUTH SYDNEY | 4TH | 2010 -11 | |
| 368 | | v's | WARRINGAH | 2ND | 1985 - 86 | FINAL |
| 7 / 366 | dec | v's | GEORGES RIVER | 1ST | 2006 - 07 | |
| 5 / 359 | | v's | ROSEVILLE-GORDON | 5TH | 2001 - 02 | |
| 8 / 358 | | v's | NTH WEST SYDNEY | 3RD | 2007 - 08 | |
| 9 / 357 | dec | v's | MACQUARIE UNI | 1ST | 2002 - 03 | |
| 4 / 353 | dec | v's | ROSEVILLE | 3RD | 2009 - 10 | |
| 8 / 352 | dec | v's | MACQUARIE UNI | 3RD | 1998 - 99 | |
| 9 / 350 | dec | v's | STRATHFIELD | 2ND | 2004 - 05 | |
| | uee | | 0111111111111 | | | |
| 350 | | v's | LANE COVE | 4TH | 1984 - 85 | FINAL |
| | | v's | LANE COVE | 4TH | | FINAL |
| 350 | | v's | LANE COVE | 4TH DNENTS | 1984 - 85 | FINAL |
| | | v's | LANE COVE | 4TH | | FINAL |
| 350 [<u>SCORE</u> | | v's | LANE COVE CS OF 350 + MADE BY OPPO OPPONENT | 4TH DNENTS GRADE | 1984 - 85 SEASON | FINAL |
| 350 [<u>SCORE</u> 10 / 493 | | v's SCORE v's | LANE COVE CS OF 350 + MADE BY OPPO OPPONENT SOUTH SYDNEY | 4TH DNENTS GRADE 1ST | 1984 - 85 SEASON 2005 - 06 | FINAL |
| 350 [<u>SCORE</u> 10 / 493 7 / 422 | dec dec | v's SCORE v's v's | LANE COVE <u>CS OF 350 + MADE BY OPPO</u> <u>OPPONENT</u> SOUTH SYDNEY STH EAST SYDNEY | 4TH DNENTS GRADE 1ST 4TH | 1984 - 85 SEASON 2005 - 06 1997 - 98 | FINAL |
| 350 [SCORE 10 / 493 7 / 422 8 / 393 | dec dec dec | v's SCORF v's v's v's | LANE COVE <u>CS OF 350 + MADE BY OPPO</u> <u>OPPONENT</u> SOUTH SYDNEY STH EAST SYDNEY HOLROYD | 4TH DNENTS GRADE 1ST 4TH 1ST | 1984 - 85 SEASON 2005 - 06 1997 - 98 1996 - 97 | FINAL |
| 350 [SCORE 10 / 493 7 / 422 8 / 393 8 / 392 | dec dec dec | v's SCORE v's v's v's v's v's | LANE COVE CS OF 350 + MADE BY OPPO OPPONENT SOUTH SYDNEY STH EAST SYDNEY HOLROYD LINDFIELD | 4TH DNENTS GRADE 1ST 4TH 1ST 2ND | 1984 - 85 SEASON 2005 - 06 1997 - 98 1996 - 97 1982 - 83 | FINAL |
| 350 <u>SCORE</u> 10 / 493 7 / 422 8 / 393 8 / 392 5 / 374 | dec dec dec | v's SCORE v's v's v's v's v's v's v's | LANE COVE CS OF 350 + MADE BY OPPO OPPONENT SOUTH SYDNEY STH EAST SYDNEY HOLROYD LINDFIELD BLACKTOWN | 4TH DNENTS GRADE 1ST 4TH 1ST 2ND 1ST | 1984 - 85 SEASON 2005 - 06 1997 - 98 1996 - 97 1982 - 83 1998 - 99 | FINAL |
| 350 <u>SCORE</u> 10 / 493 7 / 422 8 / 393 8 / 392 5 / 374 372 | dec dec dec | v's SCORF v's v's v's v's v's v's v's | LANE COVE CS OF 350 + MADE BY OPPO OPPONENT SOUTH SYDNEY STH EAST SYDNEY HOLROYD LINDFIELD BLACKTOWN LINDFIELD | 4TH DNENTS GRADE 1ST 4TH 1ST 2ND 1ST 2ND | 1984 - 85 SEASON 2005 - 06 1997 - 98 1996 - 97 1982 - 83 1998 - 99 1968 - 69 | FINAL |
| 350 <u>SCORE</u> 10 / 493 7 / 422 8 / 393 8 / 392 5 / 374 372 372 | dec dec dec dec | v's SCORF v's v's v's v's v's v's v's v's v's v's | LANE COVE CS OF 350 + MADE BY OPPO OPPONENT SOUTH SYDNEY STH EAST SYDNEY HOLROYD LINDFIELD BLACKTOWN LINDFIELD LINDFIELD | 4TH DNENTS GRADE 1ST 4TH 1ST 2ND 1ST 2ND 5TH | 1984 - 85 SEASON 2005 - 06 1997 - 98 1996 - 97 1982 - 83 1998 - 99 1968 - 69 2003 - 04 | FINAL |
| 350 <u>SCORE</u> 10 / 493 7 / 422 8 / 393 8 / 392 5 / 374 372 372 8 / 370 | dec dec dec dec | v's SCORE v's v's v's v's v's v's v's v's v's | LANE COVE CS OF 350 + MADE BY OPPO OPPONENT SOUTH SYDNEY STH EAST SYDNEY HOLROYD LINDFIELD BLACKTOWN LINDFIELD LINDFIELD ROSEVILLE | 4TH DNENTS GRADE 1ST 4TH 1ST 2ND 1ST 2ND 5TH 1ST | 1984 - 85 SEASON 2005 - 06 1997 - 98 1996 - 97 1982 - 83 1998 - 99 1968 - 69 2003 - 04 2001 - 02 | FINAL |
| 350 <u>SCORE</u> 10 / 493 7 / 422 8 / 393 8 / 392 5 / 374 372 372 8 / 370 7 / 366 | dec dec dec dec | v's SCORF v's v's v's v's v's v's v's v's v's v's | LANE COVE | 4TH DNENTS GRADE 1ST 4TH 1ST 2ND 1ST 2ND 5TH 1ST 4TH | 1984 - 85 SEASON 2005 - 06 1997 - 98 1996 - 97 1982 - 83 1998 - 99 1968 - 69 2003 - 04 2001 - 02 1994 - 95 | FINAL |
| 350 <u>SCORE</u> 10 / 493 7 / 422 8 / 393 8 / 392 5 / 374 372 372 8 / 370 7 / 366 363 | dec dec dec dec | v's SCORF v's v's v's v's v's v's v's v's | LANE COVE | 4TH DNENTS GRADE 1ST 4TH 1ST 2ND 1ST 2ND 5TH 1ST 4TH 1ST | 1984 - 85 SEASON 2005 - 06 1997 - 98 1996 - 97 1982 - 83 1998 - 99 1968 - 69 2003 - 04 2001 - 02 1994 - 95 2007 - 08 | FINAL |
| 350 <u>SCORE</u> 10 / 493 7 / 422 8 / 393 8 / 392 5 / 374 372 372 8 / 370 7 / 366 363 360 | dec dec dec dec | v's SCORE v's v's v's v's v's v's v's v's | LANE COVE CS OF 350 + MADE BY OPPO OPPONENT SOUTH SYDNEY STH EAST SYDNEY HOLROYD LINDFIELD BLACKTOWN LINDFIELD LINDFIELD ROSEVILLE BAULKHAM HILLS EPPING LANE COVE | 4TH DNENTS GRADE 1ST 4TH 1ST 2ND 1ST 2ND 5TH 1ST 4TH 1ST 2ND | 1984 - 85 SEASON 2005 - 06 1997 - 98 1996 - 97 1982 - 83 1998 - 99 1968 - 69 2003 - 04 2001 - 02 1994 - 95 2007 - 08 1991 - 92 | FINAL |
| 350 <u>SCORE</u> 10 / 493 7 / 422 8 / 393 8 / 392 5 / 374 372 372 8 / 370 7 / 366 363 360 360 | dec dec dec dec | v's SCORF v's v's v's v's v's v's v's v's | LANE COVE | 4TH DNENTS GRADE 1ST 4TH 1ST 2ND 1ST 2ND 5TH 1ST 4TH 1ST 2ND 4TH | 1984 - 85 SEASON 2005 - 06 1997 - 98 1996 - 97 1982 - 83 1998 - 99 1968 - 69 2003 - 04 2001 - 02 1994 - 95 2007 - 08 1991 - 92 2007 - 08 | FINAL |
| 350 <u>SCORE</u> 10 / 493 7 / 422 8 / 393 8 / 392 5 / 374 372 372 8 / 370 7 / 366 363 360 360 356 | dec dec dec dec | v's SCORF v's v's v's v's v's v's v's v's | LANE COVE S OF 350 + MADE BY OPPO OPPONENT SOUTH SYDNEY STH EAST SYDNEY HOLROYD LINDFIELD BLACKTOWN LINDFIELD BLACKTOWN LINDFIELD ROSEVILLE BAULKHAM HILLS EPPING LANE COVE NTH WEST SYDNEY EPPING | 4TH DNENTS GRADE 1ST 4TH 1ST 2ND 1ST 2ND 5TH 1ST 4TH 1ST 2ND 4TH 1ST 4TH 3RD | 1984 - 85 SEASON 2005 - 06 1997 - 98 1996 - 97 1982 - 83 1998 - 99 1968 - 69 2003 - 04 2001 - 02 1994 - 95 2007 - 08 1991 - 92 2007 - 08 1980 - 81 | FINAL |
| 350 SCORE 10 / 493 7 / 422 8 / 393 8 / 392 5 / 374 372 8 / 370 7 / 366 363 360 360 356 8 / 356 | dec dec dec dec dec | v's SCORF v's v's v's v's v's v's v's v's | LANE COVE S OF 350 + MADE BY OPPO OPPONENT SOUTH SYDNEY STH EAST SYDNEY HOLROYD LINDFIELD BLACKTOWN LINDFIELD LINDFIELD ROSEVILLE BAULKHAM HILLS EPPING LANE COVE NTH WEST SYDNEY EPPING BURWOOD | 4TH DNENTS GRADE 1ST 4TH 1ST 2ND 1ST 2ND 5TH 1ST 4TH 1ST 4TH 1ST 4TH 3RD 3RD | 1984 - 85 SEASON 2005 - 06 1997 - 98 1996 - 97 1982 - 83 1998 - 99 1968 - 69 2003 - 04 2001 - 02 1994 - 95 2007 - 08 1991 - 92 2007 - 08 1980 - 81 2002 - 03 | FINAL |

1ST

1996 - 97

9/351 dec v's LINDFIELD

| | CLUB | STATISTICS FOR | ALL GRAI | DES | |
|---|--|---|--|---|-----------|
| TEAM | | 50 OR LESS MADE BY | | | |
| SCORE | | OPPONENT | GRADE | ■ SEASON | |
| 8/16 dec | v's | EPPING | 2ND | 1976 - 77 | • |
| 18 19 | v's v's | BURWOOD BURWOOD | 2ND 4TH | 1982 - 83 1995 - 96 | SEMI |
| 21 | v's | EPPING | 2ND | 1970 - 71 | |
| 22 23 | v's v's | BURWOOD HOLROYD HILLS | 2ND 3RD | 2004 - 05 2002 - 03 | |
| 29 32 | v's v's | BEXLEY RYDE | 2ND 2ND | 1960 - 61 1972 - 73 | |
| 35 | v's | WENTWORTHVILLE | 1ST | 1983 - 84 | |
| 35 35 | v's v's | UNI OF NSW BAULKHAM HILLS | 3RD 3RD | 1970 - 71 1984 - 85 | |
| 37 37 | v's v's | UNI OF NSW LINDFIELD | 3RD 1ST | 1970 - 71 1972 - 73 | |
| 38 | v's | RANDWICK | 3RD | 1965 - 66 | |
| 39 39 | v's v's | UNI OF NSW EPPING | 3RD 4TH | 1970 - 71 1995 - 96 | |
| 40 40 | v's v's | BURWOOD WENTWORTHVILLE | 3RD 2ND | 1970 - 71 1985 - 86 | |
| 41 41 | v's v's | CUMBERLAND WENTWORTHVILLE | 3RD 2ND | 1967 - 68 1971 - 72 | |
| 41 | v's | EPPING | 1ST | 1957 - 58 | |
| 42 43 | v's v's | SOUTH SYDNEY MACOUARIE UNI | 4TH 3RD | 2002 - 03 1990 - 91 | QTR FINAL |
| 43 43 | v's v's | SOUTHERN DISTRICTS BEXLEY | 3RD 2ND | 1968 - 69 1985 - 86 | |
| 45 | v's | CANTERBURY | 1ST | 1994 - 95 | |
| 46 46 | v's v's | CANTERBURY UNI OF NSW | 2ND 2ND | 1973 - 74 1971 - 72 | |
| 46 | v's v's | SUTHERLAND UNI OF NSW | 3RD 3RD | 1964 - 65 1969 - 70 | |
| 48 | v's | WENTWORTHVILLE | 1ST | 1973 - 74 | SEMI |
| 48 49 | v's v's | RYDE MACQUARIE UNI | 1ST 3RD | 1956 - 57 1971 - 72 | |
| 49 49 | v's v's | BURWOOD EPPING | 1ST 2ND | 1968 - 69 1999 - 00 | |
| 50 50 | v's v's | NORTH SYDNEY PENNANT HILLS | 5TH 2ND | 1998 - 99 2008 - 09 | |
| 50 | vs | FERNANT HILLS | 210 | 2008 - 09 | |
| TEAM | SCORES O | F 50 OR LESS MADE F | BY OPPONEN | ITS | |
| SCORE | | OPPONENT | GRADE | SEASON | |
| 18 | v's | PENNANT HILLS | 5TH | 1999 - 00 | • |
| 19 20 | v's v's | MOSMAN BURWOOD | 3RD 1ST | 1965 - 66 | |
| 20 | v 8 | | | 1061 62 | EINAI |
| | v's | SOUTHERN DISTRICTS | 4TH | 1961 - 62 2007 - 08 | FINAL |
| 22 23 | v's v's v's | | | | FINAL |
| 23 24 | v's v's v's | SOUTHERN DISTRICTS WARRINGAH CANTERBURY RYDE | 4TH 1ST 3RD 2ND | 2007 - 08 1980 - 81 1971 - 72 1969 - 70 | FINAL |
| 23 24 25 26 | v's v's v's v's | SOUTHERN DISTRICTS WARRINGAH CANTERBURY RYDE BEXLEY ROSEVILLE | 4TH 1ST 3RD 2ND 3RD 2ND | 2007 - 08 1980 - 81 1971 - 72 1969 - 70 1995 - 96 1965 - 66 | FINAL |
| 23 24 25 26 26 30 | v's v's v's v's v's v's v's | SOUTHERN DISTRICTS WARRINGAH CANTERBURY RYDE BEXLEY ROSEVILLE GEORGES RIVER EPPING | 4TH 1ST 3RD 2ND 3RD 2ND 3RD 4TH | $\begin{array}{c} 2007 - 08 \\ 1980 - 81 \\ 1971 - 72 \\ 1969 - 70 \\ 1995 - 96 \\ 1965 - 66 \\ 2005 - 06 \\ 1988 - 89 \end{array}$ | FINAL |
| 23 24 25 26 26 | v's v's v's v's v's v's | SOUTHERN DISTRICTS WARRINGAH CANTERBURY RYDE BEXLEY ROSEVILLE GEORGES RIVER | 4TH 1ST 3RD 2ND 3RD 2ND 3RD | 2007 - 08 1980 - 81 1971 - 72 1969 - 70 1995 - 96 1965 - 66 2005 - 06 | FINAL |
| 23 24 25 26 26 30 32 32 32 | v's v's v's v's v's v's v's v's v's v's | SOUTHERN DISTRICTS WARRINGAH CANTERBURY RYDE BEXLEY ROSEVILLE GEORGES RIVER EPPING RYDE LINDFIELD ROSEVILLE | 4TH 1ST 3RD 2ND 3RD 2ND 3RD 4TH 2ND 4TH 5TH | $\begin{array}{c} 2007 & - 08 \\ 1980 & - 81 \\ 1971 & 72 \\ 1969 & - 70 \\ 1995 & - 96 \\ 1965 & - 66 \\ 2005 & - 06 \\ 1988 & - 89 \\ 1972 & - 73 \\ 1984 & - 85 \\ 2000 & - 01 \end{array}$ | FINAL |
| 23 24 25 26 26 30 32 32 32 34 34 | v's v's v's v's v's v's v's v's v's v's | SOUTHERN DISTRICTS WARRINGAH CANTERBURY RYDE BEXLEY ROSEVILLE GEORGES RIVER EPPING RYDE LINDFIELD ROSEVILLE MACQUARIE UNI SOUTHERN DISTRICTS | 4TH 1ST 3RD 2ND 3RD 2ND 3RD 4TH 2ND 4TH 5TH 3RD 4TH | $\begin{array}{c} 2007 - 08\\ 1980 - 81\\ 1971 - 72\\ 1969 - 70\\ 1995 - 96\\ 1965 - 66\\ 2005 - 06\\ 1988 - 89\\ 1972 - 73\\ 1984 - 85\\ 2000 - 01\\ 1976 - 77\\ 2009 - 10\\ \end{array}$ | FINAL |
| 23 24 25 26 26 30 32 32 32 34 34 34 35 36 | v's v's v's v's v's v's v's v's v's v's | SOUTHERN DISTRICTS WARRINGAH CANTERBURY RYDE BEXLEY ROSEVILLE GEORGES RIVER EPPING RYDE LINDFIELD ROSEVILLE MACQUARIE UNI SOUTHERN DISTRICTS SYDNEY UNI LANE COVE | 4TH 1ST 3RD 2ND 3RD 2ND 3RD 4TH 2ND 4TH 5TH 3RD 4TH 3RD 4TH | $\begin{array}{c} 2007 - 08\\ 1980 - 81\\ 1971 - 72\\ 1969 - 70\\ 1995 - 96\\ 1965 - 66\\ 2005 - 06\\ 1988 - 89\\ 1972 - 73\\ 1984 - 85\\ 2000 - 01\\ 1976 - 77\\ 2009 - 10\\ 1971 - 72\\ 1982 - 83\\ \end{array}$ | FINAL |
| 23 24 25 26 26 30 32 32 32 34 34 34 35 36 36 | v's v's v's v's v's v's v's v's v's v's | SOUTHERN DISTRICTS WARRINGAH CANTERBURY RYDE BEXLEY ROSEVILLE GEORGES RIVER EPPING RYDE LINDFIELD ROSEVILLE MACOUARIE UNI SOUTHERN DISTRICTS SYDNEY UNI LANE COVE SUTHERLAND | 4TH 1ST 3RD 2ND 3RD 2ND 3RD 4TH 2ND 4TH 5TH 3RD 4TH 3RD 4TH 3RD 4TH 3RD 4TH | $\begin{array}{c} 2007 - 08\\ 1980 - 81\\ 1971 - 72\\ 1969 - 70\\ 1995 - 96\\ 1965 - 66\\ 2005 - 06\\ 1988 - 89\\ 1972 - 73\\ 1984 - 85\\ 2000 - 01\\ 1974 - 85\\ 2000 - 10\\ 1971 - 72\\ 1982 - 83\\ 1958 - 59\\ \end{array}$ | FINAL |
| 23 24 25 26 26 30 32 32 32 34 34 34 35 36 36 36 36 36 | v's v's v's v's v's v's v's v's v's v's | SOUTHERN DISTRICTS WARRINGAH CANTERBURY RYDE BEXLEY ROSEVILLE GEORGES RIVER EPPING RYDE LINDFIELD ROSEVILLE MACQUARIE UNI SOUTHERN DISTRICTS SYDNEY UNI LANE COVE SUTHERLAND ROSEVILLE-GORDON SOUTHERN DISTRICTS | 4TH 1ST 3RD 2ND 3RD 2ND 3RD 4TH 2ND 4TH 5TH 3RD 4TH 3RD 4TH 2ND 5TH 3RD | $\begin{array}{c} 2007 & -08\\ 1980 & -81\\ 1971 & 72\\ 1969 & -70\\ 1995 & -96\\ 1965 & -66\\ 2005 & -06\\ 1988 & -89\\ 1972 & -73\\ 1984 & -85\\ 2000 & -01\\ 1976 & -77\\ 2009 & -10\\ 1971 & -72\\ 1982 & -83\\ 1958 & -59\\ 2001 & -02\\ 2003 & -04 \end{array}$ | FINAL |
| 23 24 25 26 26 30 32 32 32 34 34 35 36 36 36 36 36 37 37 | v's v's v's v's v's v's v's v's v's v's | SOUTHERN DISTRICTS WARRINGAH CANTERBURY RYDE BEXLEY ROSEVILLE GEORGES RIVER EPPING RYDE LINDFIELD ROSEVILLE MACQUARIE UNI SOUTHERN DISTRICTS SYDNEY UNI LANE COVE SUITHERLAND ROSEVILLE-GORDON SOUTHERN DISTRICTS SYDNEY UNI BEXLEY | 4TH 1ST 3RD 2ND 3RD 2ND 3RD 4TH 2ND 4TH 5TH 3RD 4TH 3RD 4TH 3RD 5TH 3RD | $\begin{array}{c} 2007 - 08\\ 1980 - 81\\ 1971 - 72\\ 1969 - 70\\ 1995 - 96\\ 1965 - 66\\ 2005 - 06\\ 1988 - 89\\ 1972 - 73\\ 1984 - 85\\ 2000 - 01\\ 1976 - 77\\ 2009 - 10\\ 1971 - 72\\ 1982 - 83\\ 1958 - 59\\ 2001 - 02\\ 2003 - 04\\ 1971 - 72\\ 1952 - 53\\ \end{array}$ | FINAL |
| 23 24 25 26 26 30 32 32 32 32 34 34 34 35 36 36 36 36 36 37 | v's v's v's v's v's v's v's v's v's v's | SOUTHERN DISTRICTS WARRINGAH CANTERBURY RYDE BEXLEY ROSEVILLE GEORGES RIVER EPPING RYDE LINDFIELD ROSEVILLE MACOUARIE UNI SOUTHERN DISTRICTS SYDNEY UNI LANE COVE SUTHERLAND ROSEVILLE-GORDON SOUTHERN DISTRICTS SYDNEY UNI | 4TH 1ST 3RD 2ND 3RD 2ND 3RD 4TH 2ND 4TH 3RD 4TH 3RD 4TH 3RD 5TH 3RD 5TH 3RD | $\begin{array}{c} 2007 - 08\\ 1980 - 81\\ 1971 - 72\\ 1969 - 70\\ 1995 - 96\\ 1965 - 66\\ 2005 - 06\\ 1988 - 89\\ 1972 - 73\\ 1984 - 85\\ 2000 - 01\\ 1976 - 77\\ 2009 - 10\\ 1971 - 72\\ 1982 - 83\\ 1958 - 59\\ 2001 - 02\\ 2003 - 04\\ 1971 - 72\\ \end{array}$ | FINAL |
| 23 24 25 26 26 30 32 32 32 34 34 34 35 36 36 36 36 36 37 37 37 39 40 40 | v's v's v's v's v's v's v's v's v's v's | SOUTHERN DISTRICTS WARRINGAH CANTERBURY RYDE BEXLEY ROSEVILLE GEORGES RIVER EPPING RYDE LINDFIELD ROSEVILLE MACQUARIE UNI SOUTHERN DISTRICTS SYDNEY UNI LANE COVE SUTHERLAND ROSEVILLE-GORDON SOUTHERN DISTRICTS SYDNEY UNI BEXLEY CANTERBURY SUTHERLAND LINDFIELD | 4TH 1ST 3RD 2ND 3RD 2ND 3RD 4TH 2ND 4TH 5TH 3RD 4TH 3RD 4TH 3RD 5TH 3RD | $\begin{array}{c} 2007 - 08\\ 1980 - 81\\ 1971 - 72\\ 1969 - 70\\ 1995 - 96\\ 1965 - 66\\ 2005 - 06\\ 1988 - 89\\ 1972 - 73\\ 1984 - 85\\ 2000 - 01\\ 1976 - 77\\ 2009 - 10\\ 1971 - 72\\ 1982 - 83\\ 1958 - 59\\ 2001 - 02\\ 2003 - 04\\ 1971 - 72\\ 1952 - 53\\ 1990 - 91\\ 1955 - 86\\ \end{array}$ | |
| 23 24 25 26 26 30 32 32 32 34 34 34 35 36 36 36 36 36 37 37 37 39 40 40 40 40 | v's v's v's v's v's v's v's v's v's v's | SOUTHERN DISTRICTS WARRINGAH CANTERBURY RYDE BEXLEY ROSEVILLE GEORGES RIVER EPPING RYDE LINDFIELD ROSEVILLE MACQUARIE UNI SOUTHERN DISTRICTS SYDNEY UNI LANE COVE SUTHERLAND ROSEVILLE-GORDON SOUTHERN DISTRICTS SYDNEY UNI BEXLEY CANTERBURY SUTHERLAND LINDFIELD ROSEVILLE LANE COVE | 4TH 1ST 3RD 2ND 3RD 2ND 3RD 4TH 2ND 4TH 3RD 4TH 3RD 4TH 3RD 5TH 3RD 1ST 1ST 1ST 1ST 1ST 3RD | $\begin{array}{c} 2007 - 08\\ 1980 - 81\\ 1971 - 72\\ 1969 - 70\\ 1995 - 96\\ 1965 - 66\\ 2005 - 06\\ 1988 - 89\\ 1972 - 73\\ 1984 - 85\\ 2000 - 01\\ 1976 - 77\\ 2009 - 10\\ 1971 - 72\\ 1982 - 83\\ 1958 - 59\\ 2001 - 02\\ 2003 - 04\\ 1971 - 72\\ 1952 - 53\\ 19952 - 53\\ 19952 - 57\\ 1985 - 86\\ 2011 - 12\\ 2000 - 01\\ \end{array}$ | *** |
| $\begin{array}{c} 23\\ 24\\ 25\\ 26\\ 26\\ 30\\ 32\\ 32\\ 32\\ 32\\ 34\\ 34\\ 34\\ 35\\ 36\\ 36\\ 36\\ 36\\ 36\\ 36\\ 37\\ 37\\ 39\\ 40\\ 40\\ 40\\ 40\\ 41\\ 42\\ 42\\ 42\\ \end{array}$ | v's v's v's v's v's v's v's v's v's v's | SOUTHERN DISTRICTS WARRINGAH CANTERBURY RYDE BEXLEY ROSEVILLE GEORGES RIVER EPPING RYDE LINDFIELD ROSEVILLE MACQUARIE UNI SOUTHERN DISTRICTS SYDNEY UNI LANE COVE SUTHERLAND ROSEVILLE-GORDON SOUTHERN DISTRICTS SYDNEY UNI BEXLEY CANTERBURY SUTHERLAND LINDFIELD ROSEVILLE | 4TH 1ST 3RD 2ND 3RD 2ND 3RD 4TH 2ND 4TH 5TH 3RD 4TH 3RD 4TH 3RD 5TH 3RD 5TH 3RD 1ST 1ST 1ST 1ST 3RD | $\begin{array}{c} 2007 - 08\\ 1980 - 81\\ 1971 - 72\\ 1969 - 70\\ 1995 - 96\\ 1965 - 66\\ 2005 - 06\\ 1988 - 89\\ 1972 - 73\\ 1984 - 85\\ 2000 - 01\\ 1976 - 77\\ 2009 - 10\\ 1971 - 72\\ 1982 - 83\\ 1958 - 59\\ 2001 - 02\\ 2003 - 04\\ 1971 - 72\\ 1952 - 53\\ 1990 - 91\\ 1956 - 57\\ 1985 - 86\\ 2011 - 12\\ 2000 - 01\\ 1954 - 55\\ \end{array}$ | |
| 23 24 25 26 26 30 32 32 32 34 34 34 35 36 36 36 36 36 37 37 37 37 39 40 40 40 40 41 42 | v's v's v's v's v's v's v's v's v's v's | SOUTHERN DISTRICTS WARRINGAH CANTERBURY RYDE BEXLEY ROSEVILLE GEORGES RIVER EPPING RYDE LINDFIELD ROSEVILLE MACQUARIE UNI SOUTHERN DISTRICTS SYDNEY UNI LANE COVE SUTHERLAND ROSEVILLE-GORDON SOUTHERN DISTRICTS SYDNEY UNI BEXLEY CANTERBURY SUTHERLAND LINDFIELD ROSEVILLE LANE COVE LINDFIELD UNIVERSITY BURWOOD | 4TH 1ST 3RD 2ND 3RD 2ND 3RD 4TH 2ND 4TH 3RD 4TH 3RD 4TH 3RD 5TH 3RD 1ST 1ST 1ST 1ST 1ST 1ST 1ST 3RD 4TH 3RD 4TH 3RD 3RD 3RD 3RD 3RD 3RD 3RD 3RD | $\begin{array}{c} 2007 - 08\\ 1980 - 81\\ 1971 - 72\\ 1969 - 70\\ 1995 - 96\\ 1965 - 66\\ 2005 - 06\\ 1988 - 89\\ 1972 - 73\\ 1984 - 85\\ 2000 - 01\\ 1976 - 77\\ 2009 - 10\\ 1971 - 72\\ 1982 - 83\\ 1958 - 59\\ 2001 - 02\\ 2003 - 04\\ 1971 - 72\\ 1985 - 86\\ 2011 - 12\\ 2000 - 01\\ 1985 - 86\\ 1955 - 86\\ 1955 - 76\\ \end{array}$ | |
| $\begin{array}{c} 23\\ 24\\ 25\\ 26\\ 26\\ 30\\ 32\\ 32\\ 32\\ 32\\ 34\\ 34\\ 34\\ 35\\ 36\\ 36\\ 36\\ 36\\ 36\\ 36\\ 36\\ 36\\ 37\\ 37\\ 37\\ 39\\ 40\\ 40\\ 40\\ 40\\ 41\\ 42\\ 42\\ 42\\ 42\\ 42\\ 42\\ 42\\ 42\\ 42\\ 42$ | v's v's v's v's v's v's v's v's v's v's | SOUTHERN DISTRICTS WARRINGAH CANTERBURY RYDE BEXLEY ROSEVILLE GEORGES RIVER EPPING RYDE LINDFIELD ROSEVILLE MACQUARIE UNI SOUTHERN DISTRICTS SYDNEY UNI LANE COVE SUITHERLAND ROSEVILLE-GORDON SOUTHERN DISTRICTS SYDNEY UNI BEXLEY CANTERBURY SUTHERLAND LINDFIELD ROSEVILLE LANE COVE LINDFIELD UNIVERSITY BURWOOD BURWOOD SOUTHERN DISTRICTS | 4TH 1ST 3RD 2ND 3RD 2ND 3RD 4TH 2ND 4TH 5TH 3RD 4TH 3RD 4TH 3RD 5TH 3RD 3RD 3RD 1ST 1ST 1ST 1ST 1ST 1ST 1ST 1ST | $\begin{array}{c} 2007 - 08\\ 1980 - 81\\ 1971 - 72\\ 1969 - 70\\ 1995 - 96\\ 1965 - 66\\ 2005 - 06\\ 1988 - 89\\ 1972 - 73\\ 1984 - 85\\ 2000 - 01\\ 1976 - 77\\ 2009 - 10\\ 1971 - 72\\ 1982 - 83\\ 1958 - 59\\ 2001 - 02\\ 2003 - 04\\ 1971 - 72\\ 1952 - 53\\ 1990 - 91\\ 1956 - 57\\ 1985 - 86\\ 2011 - 12\\ 2000 - 01\\ 1985 - 86\\ 1954 - 55\\ 1975 - 76\\ 1976 - 77\\ 2003 - 04\\ \end{array}$ | *** |
| $\begin{array}{c} 23\\ 24\\ 25\\ 26\\ 26\\ 30\\ 32\\ 32\\ 32\\ 32\\ 34\\ 34\\ 35\\ 36\\ 36\\ 36\\ 36\\ 36\\ 36\\ 36\\ 36\\ 36\\ 36$ | v's v's v's v's v's v's v's v's v's v's | SOUTHERN DISTRICTS WARRINGAH CANTERBURY RYDE BEXLEY ROSEVILLE GEORGES RIVER EPPING RYDE LINDFIELD ROSEVILLE MACQUARIE UNI SOUTHERN DISTRICTS SYDNEY UNI LANE COVE SUTHERLAND ROSEVILLE-GORDON SOUTHERN DISTRICTS SYDNEY UNI BEXLEY CANTERBURY SUTHERLAND LINDFIELD ROSEVILLE LANE COVE LINDFIELD ROSEVILLE LINDFIELD BURWOOD BURWOOD SOUTHERN DISTRICTS SOUTH SYDNEY ROSEVILLE | 4TH 1ST 3RD 2ND 3RD 2ND 3RD 4TH 2ND 4TH 5TH 3RD 4TH 3RD 4TH 3RD 5TH 3RD 5TH 3RD 1ST 1ST 1ST 1ST 1ST 1ST 1ST 1ST | $\begin{array}{c} 2007 - 08\\ 1980 - 81\\ 1971 - 72\\ 1969 - 70\\ 1995 - 96\\ 1965 - 66\\ 2005 - 06\\ 1988 - 89\\ 1972 - 73\\ 1984 - 85\\ 2000 - 01\\ 1976 - 77\\ 2009 - 10\\ 1971 - 72\\ 1982 - 83\\ 1958 - 59\\ 2001 - 02\\ 2003 - 04\\ 1971 - 72\\ 1952 - 53\\ 1990 - 91\\ 1952 - 53\\ 1990 - 91\\ 1955 - 86\\ 2011 - 12\\ 2000 - 01\\ 1985 - 86\\ 1954 - 55\\ 1975 - 76\\ 1976 - 77\\ 2003 - 04\\ 2011 - 12\\ 1988 - 89\\ \end{array}$ | |
| $\begin{array}{c} 23\\ 24\\ 25\\ 26\\ 26\\ 30\\ 32\\ 32\\ 32\\ 32\\ 34\\ 34\\ 35\\ 36\\ 36\\ 36\\ 36\\ 36\\ 36\\ 36\\ 36\\ 37\\ 37\\ 39\\ 40\\ 40\\ 40\\ 40\\ 41\\ 42\\ 42\\ 42\\ 42\\ 42\\ 42\\ 42\\ 42\\ 42\\ 42$ | v's v's v's v's v's v's v's v's v's v's | SOUTHERN DISTRICTS WARRINGAH CANTERBURY RYDE BEXLEY ROSEVILLE GEORGES RIVER EPPING RYDE LINDFIELD ROSEVILLE MACQUARIE UNI SOUTHERN DISTRICTS SYDNEY UNI LANC COVE SUTHERLAND ROSEVILLE-GORDON SOUTHERN DISTRICTS SYDNEY UNI BEXLEY CANTERBURY SUTHERLAND LINDFIELD ROSEVILLE LANE COVE LINDFIELD ROSEVILLE LANE COVE LINDFIELD BURWOOD BURWOOD SOUTHERN DISTRICTS SOUTH SYDNEY | 4TH 1ST 3RD 2ND 3RD 2ND 3RD 4TH 2ND 4TH 3RD 4TH 3RD 4TH 3RD 4TH 3RD 5TH 3RD 1ST 1ST 1ST 1ST 1ST 1ST 1ST 3RD 4TH 1ST 3RD 1ST 3RD 1ST 3RD | $\begin{array}{c} 2007 - 08\\ 1980 - 81\\ 1971 - 72\\ 1969 - 70\\ 1995 - 96\\ 1965 - 66\\ 2005 - 06\\ 1988 - 89\\ 1972 - 73\\ 1984 - 85\\ 2000 - 01\\ 1976 - 77\\ 2009 - 10\\ 1971 - 72\\ 1982 - 83\\ 1958 - 59\\ 2001 - 02\\ 2003 - 04\\ 1971 - 72\\ 1985 - 86\\ 2011 - 02\\ 2000 - 01\\ 1956 - 57\\ 1985 - 86\\ 2011 - 12\\ 2000 - 01\\ 1985 - 86\\ 1955 + 55\\ 1975 - 76\\ 1976 - 77\\ 2030 - 04\\ 2011 - 12\\ \end{array}$ | *** |
| $\begin{array}{c} 23\\ 24\\ 25\\ 26\\ 26\\ 30\\ 32\\ 32\\ 32\\ 34\\ 34\\ 35\\ 36\\ 36\\ 36\\ 36\\ 36\\ 36\\ 36\\ 36\\ 36\\ 36$ | v's v's v's v's v's v's v's v's v's v's | SOUTHERN DISTRICTS WARRINGAH CANTERBURY RYDE BEXLEY ROSEVILLE GEORGES RIVER EPPING RYDE LINDFIELD ROSEVILLE MACQUARIE UNI SOUTHERN DISTRICTS SYDNEY UNI LANE COVE SUTHERLAND ROSEVILLE-GORDON SOUTHERN DISTRICTS SYDNEY UNI BEXLEY CANTERBURY SUTHERLAND LINDFIELD ROSEVILLE LANE COVE LINDFIELD ROSEVILLE LANE COVE LINDFIELD WIVERSITY BURWOOD BURWOOD BURWOOD SOUTHERN DISTRICTS SOUTH SYDNEY ROSEVILLE SOUTHERN DISTRICTS SOUTHERN DISTRICTS SOUTHERN DISTRICTS SOUTHERN DISTRICTS SOUTHERN DISTRICTS | 4TH 1ST 3RD 2ND 3RD 2ND 3RD 4TH 2ND 4TH 5TH 3RD 4TH 3RD 4TH 3RD 5TH 3RD 5TH 3RD 1ST 1ST 1ST 1ST 1ST 1ST 1ST 1ST | $\begin{array}{c} 2007 - 08\\ 1980 - 81\\ 1971 - 72\\ 1969 - 70\\ 1995 - 96\\ 1965 - 66\\ 2005 - 06\\ 1988 - 89\\ 1972 - 73\\ 1984 - 85\\ 2000 - 01\\ 1974 - 85\\ 2000 - 01\\ 1971 - 72\\ 1982 - 83\\ 1958 - 59\\ 2001 - 02\\ 2003 - 04\\ 1971 - 72\\ 1952 - 53\\ 1990 - 91\\ 1952 - 53\\ 1990 - 91\\ 1955 - 86\\ 2011 - 12\\ 2000 - 01\\ 1985 - 86\\ 1954 - 55\\ 1975 - 76\\ 1976 - 77\\ 2003 - 04\\ 2011 - 12\\ 1988 - 89\\ 2009 - 10\\ 2003 - 04\\ \end{array}$ | *** |
| $\begin{array}{c} 23\\ 24\\ 25\\ 26\\ 26\\ 30\\ 32\\ 32\\ 32\\ 32\\ 34\\ 34\\ 35\\ 36\\ 36\\ 36\\ 36\\ 36\\ 36\\ 36\\ 37\\ 37\\ 39\\ 40\\ 40\\ 40\\ 41\\ 42\\ 42\\ 42\\ 42\\ 42\\ 42\\ 42\\ 42\\ 42\\ 42$ | v's v's v's v's v's v's v's v's v's v's | SOUTHERN DISTRICTS WARRINGAH CANTERBURY RYDE BEXLEY ROSEVILLE GEORGES RIVER EPPING RYDE LINDFIELD ROSEVILLE MACQUARIE UNI SOUTHERN DISTRICTS SYDNEY UNI LANE COVE SUTHERLAND ROSEVILLE-GORDON SOUTHERN DISTRICTS SYDNEY UNI BEXLEY CANTERBURY SUTHERLAND LINDFIELD ROSEVILLE LANE COVE LINDFIELD BURWOOD BURWOOD BURWOOD SOUTHERN DISTRICTS SOUTHERN DISTRICTS SOUTHERN DISTRICTS SOUTHERN DISTRICTS SOUTHERN DISTRICTS SOUTHERN DISTRICTS SOUTHERN DISTRICTS SOUTHERN DISTRICTS SOUTHERN DISTRICTS SOUTHERN DISTRICTS MACQUARIE UNI BEXLEY LANE COVE | 4TH 1ST 3RD 2ND 3RD 2ND 3RD 4TH 2ND 4TH 3RD 4TH 3RD 4TH 3RD 4TH 3RD 5TH 3RD 1ST 1ST 1ST 1ST 1ST 1ST 1ST 1ST | $\begin{array}{c} 2007 - 08\\ 1980 - 81\\ 1971 - 72\\ 1969 - 70\\ 1995 - 96\\ 1965 - 66\\ 2005 - 06\\ 1988 - 89\\ 1972 - 73\\ 1984 - 85\\ 2000 - 01\\ 1976 - 77\\ 2009 - 10\\ 1976 - 77\\ 2009 - 10\\ 1971 - 72\\ 1982 - 83\\ 1958 - 59\\ 2001 - 02\\ 2003 - 04\\ 1971 - 72\\ 1985 - 86\\ 2011 - 12\\ 2000 - 01\\ 1985 - 86\\ 1954 - 55\\ 1975 - 76\\ 1976 - 77\\ 2000 - 01\\ 1988 - 89\\ 2000 - 10\\ 2003 - 04\\ 2011 - 12\\ 1988 - 89\\ 2009 - 10\\ 2003 - 04\\ 1985 - 86\\ \end{array}$ | *** |
| $\begin{array}{c} 23\\ 24\\ 25\\ 26\\ 26\\ 30\\ 32\\ 32\\ 32\\ 32\\ 34\\ 34\\ 34\\ 35\\ 36\\ 36\\ 36\\ 36\\ 36\\ 36\\ 36\\ 36\\ 37\\ 37\\ 39\\ 40\\ 40\\ 40\\ 40\\ 41\\ 42\\ 42\\ 42\\ 42\\ 42\\ 42\\ 42\\ 42\\ 42\\ 42$ | v's v's v's v's v's v's v's v's v's v's | SOUTHERN DISTRICTS WARRINGAH CANTERBURY RYDE BEXLEY ROSEVILLE GEORGES RIVER EPPING RYDE LINDFIELD ROSEVILLE MACQUARIE UNI SOUTHERN DISTRICTS SYDNEY UNI LANE COVE SUTHERLAND ROSEVILLE-GORDON SOUTHERN DISTRICTS SYDNEY UNI BEXLEY CANTERBURY SUITHERLAND LINDFIELD ROSEVILLE LANE COVE LINDFIELD UNIVERSITY BURWOOD BURWOOD BURWOOD SOUTHERN DISTRICTS SOUTHERN DISTRICTS SOUTHERN DISTRICTS SOUTHERN DISTRICTS SOUTHERN DISTRICTS SOUTHERN DISTRICTS SOUTHERN DISTRICTS SOUTHERN DISTRICTS SOUTHERN DISTRICTS SOUTHERN DISTRICTS MACQUARIE UNI BEXLEY LANE COVE SOUTHERN DISTRICTS LINDFIELD | 4TH 1ST 3RD 2ND 3RD 2ND 3RD 4TH 2ND 4TH 5TH 3RD 4TH 3RD 4TH 3RD 5TH 3RD 3RD 1ST 1ST 1ST 1ST 1ST 1ST 1ST 1ST | $\begin{array}{c} 2007 - 08\\ 1980 - 81\\ 1971 - 72\\ 1969 - 70\\ 1995 - 96\\ 1965 - 66\\ 2005 - 06\\ 1988 - 89\\ 1972 - 73\\ 1984 - 85\\ 2000 - 01\\ 1976 - 77\\ 2009 - 10\\ 1971 - 72\\ 1982 - 83\\ 1958 - 59\\ 2001 - 02\\ 2003 - 04\\ 1971 - 72\\ 1952 - 53\\ 1990 - 91\\ 1955 - 86\\ 2011 - 12\\ 2003 - 04\\ 1975 - 76\\ 1975$ | *** |
| $\begin{array}{c} 23\\ 24\\ 25\\ 26\\ 26\\ 30\\ 32\\ 32\\ 32\\ 32\\ 34\\ 34\\ 35\\ 36\\ 36\\ 36\\ 36\\ 36\\ 36\\ 36\\ 36\\ 36\\ 36$ | v's v's v's v's v's v's v's v's v's v's | SOUTHERN DISTRICTS WARRINGAH CANTERBURY RYDE BEXLEY ROSEVILLE GEORGES RIVER EPPING RYDE LINDFIELD ROSEVILLE MACQUARIE UNI SOUTHERN DISTRICTS SYDNEY UNI LANE COVE SUTHERLAND ROSEVILLE-GORDON SOUTHERN DISTRICTS SYDNEY UNI BEXLEY CANTERBURY SUTHERLAND LINDFIELD ROSEVILLE LANE COVE LINDFIELD WIVERSITY BURWOOD BURWOOD BURWOOD SOUTHERN DISTRICTS SOUTH SYDNEY ROSEVILLE SOUTHERN DISTRICTS SOUTHERN DISTRICTS SOUTHERN DISTRICTS SOUTHERN DISTRICTS SOUTHERN DISTRICTS SOUTHERN DISTRICTS SOUTHERN DISTRICTS MACQUARIE UNI BEXLEY LANE COVE SOUTHERN DISTRICTS MACQUARIE UNI BEXLEY LANE COVE SOUTHERN DISTRICTS INDFIELD LANE COVE | 4TH 1ST 3RD 2ND 3RD 2ND 3RD 4TH 2ND 4TH 3RD 4TH 3RD 4TH 3RD 5TH 3RD 1ST 1ST 1ST 1ST 1ST 1ST 1ST 1ST | $\begin{array}{c} 2007 - 08\\ 1980 - 81\\ 1971 - 72\\ 1969 - 70\\ 1995 - 96\\ 1965 - 66\\ 2005 - 06\\ 1988 - 89\\ 1972 - 73\\ 1984 - 85\\ 2000 - 01\\ 1976 - 77\\ 2009 - 10\\ 1976 - 77\\ 2009 - 10\\ 1971 - 72\\ 1982 - 83\\ 1958 - 59\\ 2001 - 02\\ 2003 - 04\\ 1971 - 72\\ 1985 - 86\\ 2011 - 12\\ 2000 - 01\\ 1985 - 86\\ 1954 - 55\\ 1975 - 76\\ 1976 - 77\\ 2003 - 04\\ 2011 - 12\\ 1988 - 89\\ 2009 - 10\\ 2003 - 04\\ 1985 - 86\\ 2002 - 03\\ 1985 - 86\\ 2002 - 03\\ 1985 - 86\\ 2002 - 03\\ 1985 - 86\\ 2002 - 03\\ 1988 - 89\\ \end{array}$ | *** |
| $\begin{array}{c} 23\\ 24\\ 25\\ 26\\ 26\\ 30\\ 32\\ 32\\ 32\\ 32\\ 34\\ 34\\ 34\\ 35\\ 36\\ 36\\ 36\\ 36\\ 36\\ 36\\ 36\\ 37\\ 37\\ 39\\ 40\\ 40\\ 40\\ 41\\ 42\\ 42\\ 42\\ 42\\ 42\\ 42\\ 42\\ 42\\ 42\\ 42$ | v's v's v's v's v's v's v's v's v's v's | SOUTHERN DISTRICTS WARRINGAH CANTERBURY RYDE BEXLEY ROSEVILLE GEORGES RIVER EPPING RYDE LINDFIELD ROSEVILLE MACQUARIE UNI SOUTHERN DISTRICTS SYDNEY UNI LANE COVE SUTHERLAND ROSEVILLE-GORDON SOUTHERN DISTRICTS SYDNEY UNI BEXLEY CANTERBURY SUTHERLAND LINDFIELD ROSEVILLE LANE COVE LINDFIELD UNIVERSITY BURWOOD BURWOOD BURWOOD SOUTHERN DISTRICTS SOUTHERN DISTRICTS SOUTHERN DISTRICTS SOUTHERN DISTRICTS SOUTHERN DISTRICTS SOUTHERN DISTRICTS SOUTHERN DISTRICTS SOUTHERN DISTRICTS SOUTHERN DISTRICTS SOUTHERN DISTRICTS LANE COVE SOUTHERN DISTRICTS LINDFIELD LANE COVE SOUTHERN DISTRICTS LINDFIELD LANE COVE LANE COVE BEXLEY | 4TH 1ST 3RD 2ND 3RD 2ND 3RD 4TH 2ND 4TH 5TH 3RD 4TH 3RD 4TH 3RD 3RD 1ST 1ST 1ST 1ST 1ST 1ST 1ST 1ST | $\begin{array}{c} 2007 - 08\\ 1980 - 81\\ 1971 - 72\\ 1969 - 70\\ 1995 - 96\\ 1965 - 66\\ 2005 - 06\\ 1988 - 89\\ 1972 - 73\\ 1984 - 85\\ 2000 - 01\\ 1976 - 77\\ 2009 - 10\\ 1971 - 72\\ 1982 - 83\\ 1958 - 59\\ 2001 - 02\\ 2003 - 04\\ 1971 - 72\\ 1952 - 53\\ 1990 - 91\\ 1955 - 86\\ 2011 - 12\\ 2003 - 04\\ 1975 - 76\\ 1975$ | *** |
| $\begin{array}{c} 23\\ 24\\ 25\\ 26\\ 26\\ 30\\ 32\\ 32\\ 32\\ 34\\ 34\\ 35\\ 36\\ 36\\ 36\\ 36\\ 36\\ 36\\ 36\\ 36\\ 37\\ 37\\ 39\\ 40\\ 40\\ 40\\ 40\\ 40\\ 40\\ 40\\ 40\\ 40\\ 40$ | v's v's v's v's v's v's v's v's v's v's | SOUTHERN DISTRICTS WARRINGAH CANTERBURY RYDE BEXLEY ROSEVILLE GEORGES RIVER EPPING RYDE LINDFIELD ROSEVILLE MACOUARIE UNI SOUTHERN DISTRICTS SYDNEY UNI LANE COVE SUTHERLAND ROSEVILLE-GORDON SOUTHERN DISTRICTS SYDNEY UNI BEXLEY CANTERBURY SUTHERLAND LINDFIELD ROSEVILLE LANE COVE LINDFIELD BURWOOD BURWOOD BURWOOD BURWOOD BURWOOD SOUTHERN DISTRICTS SOUTHERN DISTRICTS MACQUARIE UNI BEXLEY LANE COVE SOUTHERN DISTRICTS LINDFIELD LANE COVE LANE COVE BEXLEY EPPING SOUTHERN DISTRICTS | 4TH 1ST 3RD 2ND 3RD 2ND 3RD 4TH 2ND 4TH 5TH 3RD 4TH 3RD 4TH 3RD 4TH 3RD 5TH 3RD 1ST 1ST 1ST 1ST 1ST 1ST 1ST 1ST | $\begin{array}{c} 2007 - 08\\ 1980 - 81\\ 1971 - 72\\ 1969 - 70\\ 1995 - 96\\ 1965 - 66\\ 2005 - 06\\ 1988 - 89\\ 1972 - 73\\ 1984 - 85\\ 2000 - 01\\ 1974 - 85\\ 2000 - 01\\ 1971 - 72\\ 1982 - 83\\ 1958 - 59\\ 2001 - 02\\ 2003 - 04\\ 1971 - 72\\ 1952 - 53\\ 1990 - 91\\ 1956 - 57\\ 1985 - 86\\ 2011 - 12\\ 2000 - 01\\ 1985 - 86\\ 1954 - 55\\ 1975 - 76\\ 1976 - 77\\ 2003 - 04\\ 2011 - 12\\ 1988 - 89\\ 2009 - 10\\ 2009 - 10\\ 2003 - 04\\ 1985 - 86\\ 1985 - 86\\ 1985 - 86\\ 1985 - 86\\ 2002 - 03\\ 1981 - 82\\ 1988 - 89\\ 1953 - 54\\ 1988 - 89\\ 2007 - 08\\ \end{array}$ | *** |
| $\begin{array}{c} 23\\ 24\\ 25\\ 26\\ 26\\ 26\\ 30\\ 32\\ 32\\ 32\\ 32\\ 34\\ 34\\ 35\\ 36\\ 36\\ 36\\ 36\\ 36\\ 36\\ 36\\ 36\\ 36\\ 36$ | v's v's v's v's v's v's v's v's v's v's | SOUTHERN DISTRICTS WARRINGAH CANTERBURY RYDE BEXLEY ROSEVILLE GEORGES RIVER EPPING RYDE LINDFIELD ROSEVILLE MACQUARIE UNI SOUTHERN DISTRICTS SYDNEY UNI LANE COVE SUTHERLAND ROSEVILLE-GORDON SOUTHERN DISTRICTS SYDNEY UNI BEXLEY CANTERBURY SUTHERLAND LINDFIELD ROSEVILLE LANE COVE LINDFIELD BURWOOD BURWOOD BURWOOD BURWOOD BURWOOD SOUTHERN DISTRICTS SOUTH SYDNEY ROSEVILLE SOUTHERN DISTRICTS SOUTH SYDNEY ROSEVILLE SOUTHERN DISTRICTS SOUTHERN DISTRICTS SOUTHERN DISTRICTS SOUTHERN DISTRICTS SOUTHERN DISTRICTS MACQUARIE UNI BEXLEY LANE COVE SOUTHERN DISTRICTS LINDFIELD LANE COVE LANE COVE LANE COVE BEXLEY EPPING | 4TH 1ST 3RD 2ND 3RD 2ND 3RD 4TH 2ND 4TH 3RD 4TH 3RD 4TH 3RD 4TH 3RD 1ST 1ST 1ST 1ST 1ST 1ST 1ST 1ST | $\begin{array}{c} 2007 - 08\\ 1980 - 81\\ 1971 - 72\\ 1969 - 70\\ 1995 - 96\\ 1965 - 66\\ 2005 - 06\\ 1988 - 89\\ 1972 - 73\\ 1984 - 85\\ 2000 - 01\\ 1976 - 77\\ 2009 - 10\\ 1971 - 72\\ 1982 - 83\\ 1958 - 59\\ 2001 - 02\\ 2003 - 04\\ 1971 - 72\\ 1985 - 86\\ 2011 - 12\\ 2000 - 01\\ 1985 - 86\\ 2011 - 12\\ 2000 - 01\\ 1985 - 86\\ 1954 - 55\\ 1975 - 76\\ 1976 - 77\\ 2003 - 04\\ 2011 - 12\\ 1988 - 89\\ 2009 - 10\\ 2003 - 04\\ 1985 - 86\\ 2001 - 02\\ 2003 - 04\\ 2011 - 12\\ 1988 - 89\\ 2009 - 10\\ 2009 - 10\\ 2003 - 04\\ 1985 - 86\\ 2002 - 03\\ 1985 - 86\\ 2002 - 03\\ 1985 - 86\\ 2002 - 03\\ 1985 - 86\\ 2002 - 03\\ 1985 - 86\\ 2002 - 03\\ 1985 - 86\\ 2002 - 03\\ 1985 - 86\\ 2002 - 03\\ 1981 - 82\\ 1988 - 89\\ 1953 - 54\\ 1988 - 89\\ 1953 - 56\\ 1988 - 89\\ 1953 - 56\\ 1988 - 89\\ 1988 - 89\\ 1953 - 56\\ 1988 - 89\\ 1988 - 89\\ 1988 - 89\\ 1988 - 89\\ 1988 - 89\\ 1988 - 89\\ 1988 - 89\\ 1988 - 89\\ 1988 - 89\\ 1988 - 89\\ 1988 - 89\\ 1988 - 89\\ 1988 - 89\\ 1988$ | *** |
| $\begin{array}{c} 23\\ 24\\ 25\\ 26\\ 26\\ 26\\ 30\\ 32\\ 32\\ 32\\ 32\\ 34\\ 34\\ 34\\ 35\\ 36\\ 36\\ 36\\ 36\\ 36\\ 36\\ 36\\ 36\\ 36\\ 36$ | v's v's v's v's v's v's v's v's v's v's | SOUTHERN DISTRICTS WARRINGAH CANTERBURY RYDE BEXLEY ROSEVILLE GEORGES RIVER EPPING RYDE LINDFIELD ROSEVILLE MACQUARIE UNI SOUTHERN DISTRICTS SYDNEY UNI LANE COVE SUTHERLAND ROSEVILLE-GORDON SOUTHERN DISTRICTS SYDNEY UNI BEXLEY CANTERBURY SUTHERLAND LINDFIELD ROSEVILLE LAND ECOVE LINDFIELD UNIVERSITY BURWOOD BURWOOD BURWOOD SOUTHERN DISTRICTS SOUTHERN DISTRICTS SOUTHERN DISTRICTS SOUTHERN DISTRICTS SOUTHERN DISTRICTS SOUTHERN DISTRICTS SOUTHERN DISTRICTS SOUTHERN DISTRICTS SOUTHERN DISTRICTS LANE COVE LANE COVE LANE COVE SOUTHERN DISTRICTS LANE COVE BEXLEY EPPING SOUTHERN DISTRICTS LANE COVE | 4TH 1ST 3RD 2ND 3RD 2ND 3RD 4TH 2ND 4TH 5TH 3RD 4TH 3RD 4TH 3RD 3RD 3RD 1ST 1ST 1ST 1ST 1ST 1ST 1ST 3RD 4TH 3RD 4TH 2ND 5TH 3RD 3RD 3RD 4TH 2ND 5TH 3RD 3RD 3RD 4TH 2ND 5TH 3RD 3RD 3RD 4TH 2ND 5TH 3RD 3RD 3RD 4TH 2ND 5TH 3RD 3RD 3RD 4TH 2ND 5TH 3RD 3RD 3RD 4TH 1ST 1ST 3RD 4TH 1ST 1ST 3RD 4TH 3RD 4TH 1ST 1ST 3RD 3RD 3RD 3RD 3RD 3RD 3RD 3RD | $\begin{array}{c} 2007 - 08\\ 1980 - 81\\ 1971 - 72\\ 1969 - 70\\ 1995 - 96\\ 1965 - 66\\ 2005 - 06\\ 1988 - 89\\ 1972 - 73\\ 1984 - 85\\ 2000 - 01\\ 1976 - 77\\ 2009 - 10\\ 1971 - 72\\ 1982 - 83\\ 1958 - 59\\ 2001 - 02\\ 2003 - 04\\ 1971 - 72\\ 1952 - 53\\ 1990 - 91\\ 1956 - 57\\ 1985 - 86\\ 2011 - 12\\ 2003 - 04\\ 1975 - 76\\ 1975$ | *** |

| THE | DUCK CLUB AWAR | D (2011 - | 12) | |
|------------------------|--------------------------------|-----------|----------------|------------|
| | DUCK CLUD AWAR | D (2011 - | 12) | |
| | |) | | |
| <u>WINNER:</u> | R. NOORI * | | Vinner on Co | ountback |
| | D. GAUCI | } : | 5 DUCKS | |
| RUNNERS UP | M. NABOULSI | } | | |
| | B. FRANKSON | } | 4 DUCKS | |
| | D. PANDYA | } | | |
| OTHER MINOR | K. BULATHSINGHALA | ١ | | |
| <u>ACHIEVERS :</u> | M. ALVAREZ | } | | |
| <u> </u> | L. NGUYEN | } | | |
| | D. KARAMEHMEDOVIC | } | | |
| | G. STARKEY | } : | 3 DUCKS | |
| | N. TAYLOR | } | | |
| | J. COLEMAN | } | | |
| | M. PERRY | } | | |
| | A. AFTAB | } | | |
| | D. BURTON | } | | |
| | P. ABBOUD | } | | |
| | H. VO | } | | |
| | N. SANDANAM | } | | |
| | S. MUJADDEDI | } | | |
| | B. DONALDSON | } 2 | 2 DUCKS | |
| | P. PALIT | } | | |
| | M. KIRWAN | } | | |
| | J. PERRY | } | | |
| | I. COWAN M. DEWJI | } | | |
| | M. DE MJI | J | | |
| | PREVIOUS SEASON W | /INNERS | | |
| <u>SEASON</u> | NAME | No DUCKS | CLUB TOTA | Λ Τ |
| | | | | |
| 1983 - 84 1984 - 85 | L. PENDREIGH S. RUDGELEY | 5 * 4 | 79 77 | |
| 1985 - 86 | S. GUTHRIE | 6 | 97 | |
| 1986 - 87 | R. WARNER | 4 | 52 | |
| 1987 - 88 1989 - 90 | W. SHEARGOLD N. FORD | 6 3* | 87 68 | |
| 1989 - 90 1990 - 91 | G. LANGLEY | 4 | 08 76 | |
| 1991 - 92 | N. YOUNIS | 4 | 66 | |
| 1992 - 93 | J. DUHIGG | 4 * | 81 | |
| 1993 - 94 1994 - 95 | W. SAUNDERS B. STONE | 7** 5 | 66 99 | |
| 1994 - 95 1995 - 96 | A. MITCHELL | 5 5# | 99 111 | CLUB RECOR |
| 1996 - 97 | N. WILLOUGHBY | 5 | 84 | |
| 1997 - 98 | M. ROSE | 5 * | 96 12011 | |
| 1998 - 99 1999 - 00 | S. MADDEN P. COSTIN | 6 5# | 129'' 134'' | CLUB RECOR |
| 2000 - 01 | M. HOLMES | 3# 4# | 77'' | SLUD KECOF |
| 2001 - 02 | D. WOOD | 4 | 86'' | |
| 2002 - 03 | C. SMITH | 5* 4* | 113'' 69'' | |
| 2003 - 04 2004 - 05 | A. BAKER C. WILDMAN | 4* 5 | 69'' 69'' | |
| 2005 - 06 | N. DEERY | 4 | 80'' | |
| 2006 - 07 | S. DUHIGG, P. BASTOW, A. VELLA | | 97'' | |
| 2007 - 08 2008 - 09 | D. BETTIOL N. SOUTH | 4* 4* | 85'' 88'' | |
| 2008 - 09 2009 - 10 | N. SOUTH A. VELLA (Ashley) | 4* 5* | 88'' 96'' | |
| 2010 - 11 | R. IZADEEN | 5* | 113" | |
| 2011 - 12 | R. NOORI | 5* | 101'' | |

(*) Indicates the trophy was won on a countback (lowest batting average or other criteria)
(#) Indicates the trophy was won on a countback (Least no. of Innings)
(") Indicates includes Metro Cup players (5th Grade)