ADCC HONOURS LIST

1952 - 1953	IST GRADE	PREMIERS
1956 - 1957	IST GRADE	MINOR PREMIERS
1961 - 1962	IST GRADE	PREMIERS
1962 - 1963	IST GRADE	PREMIERS
1962 - 1963	IST GRADE	MINOR PREMIERS
1962 - 1963		CLUB CHAMPIONS
1963 - 1964	IST GRADE	PREMIERS
1963 - 1964	IST GRADE	MINOR PREMIERS
1973 - 1974	3RD GRADE	MINOR PREMIERS
1978 - 1979		CLUB CHAMPIONS
1980 - 1981	IST GRADE	MINOR PREMIERS
1981 - 1982	3RD GRADE	MINOR PREMIERS
1984 - 1985	4TH GRADE	PREMIERS
1985 - 1986	2ND GRADE	PREMIERS
1985 - 1986	3RD GRADE	MINOR PREMIERS
1985 - 1986		CLUB CHAMPIONS
1986 - 1987	3RD GRADE	PREMIERS
1986 - 1987	3RD GRADE	MINOR PREMIERS
1988 - 1989	4TH GRADE	MINOR PREMIERS
1989 - 1990	IST GRADE	PREMIERS
1995 - 1996	3RD GRADE	PREMIERS
1999 - 2000	3RD GRADE	PREMIERS
2001 - 2002	3RD GRADE	PREMIERS
2001 - 2002	5TH GRADE	MINOR PREMIERS
2003 - 2004	3RD GRADE	MINOR PREMIERS
2004 - 2005	5TH GRADE	PREMIERS
		الر

OFFICE BEARERS FOR SEASON 2004 - 2005

PATRONS:	C. Cassidy, Mayor of Auburn, B. Perry MLA, R. Johnson, R. Hadley.
PRESIDENT:	P. Phillipson
SENIOR VICE PRESIDENT:	J. Dowling
VICE PRESIDENTS:	R. Johnson, T. Suchy, K. Collins, N. Ross, D. Rose G. Parry, M. McShane, D. Noyes, R. Hadley, G. Kenny, J. Findlay, N. Novosel.
HONORARY SECRETARY:	M. Wood
ASSISTANT SECRETARY:	M. Potter
HONORARY TREASURER:	C. Treloar
MANAGEMENT COMMITTEE:	N. Novosel, D. Rose, R. Barbon, P. Sullivan, D. Bettiol.
HEAD COACH	C. Watson
<u>CO-COACH</u>	P. Sullivan
PROVISIONAL SELECTION COMMITTEE AND PRACTICE CAPTAINS:	M. Wood, S. Philipson, R. Barbon, P. Costin, P. Sullivan M. Cotter
LIFE MEMBERS: (*) Deceased	G. Parry, D. Tribolet, A. Rudgeley, T. Suchy R. Johnson, W. Shepherd, R. Hadley, K. Collins, P. Percey, D. Noyes, R. Gentles, J.Ross, M. Cotter J. Whitford (*), T. Haggett (*), E. Howard (*), M. Wood, M. McShane, T. Ross, R. Eagar, J. Findlay S. Blomfield
DELEGATES TO SCA :	D. Tribolet
DELEGATES TO : AUBURN COMBINED SPORTS COMMITTEE	M. Wood, M. Potter
<u>CUMBERLAND CRICKET</u> <u>COUNCIL</u>	M. Wood, P. Abboud
CLUB STATISTICIAN	T. Suchy

EXECUTIVE OFFICE BEARERS

· · · · · · · · · · · · · · · · · · ·					
SEASON	PRESIDENT	SENIOR VICE PRESIDENT	HONORARY SECRETARY	HONORARY TREASURER	ASSISTANT SECRETARY
1951-1952	A. Sinclair	L. McDonald	J. Whitford	R. Baker	Vacant
1951-1952 1952-1953	A. Sincian L. McDonald	L. McDonald Vacant	J. Whitford	S. H. Meier	Vacant Vacant
1952-1953 1953-1954		v acant D. Perkins		S. H. Meier	Vacant Vacant
	T. Haggett		J. Whitford		
1954-1955	T. Haggett	D. Perkins	J. Whitford	A. Ingleby	Vacant
1955-1956	T. Haggett	D. Perkins	J. Whitford	A. Ingleby	Vacant
1956-1957	T. Haggett	D. Perkins	J. Whitford	A. Ingleby	Vacant
1957-1958	T. Haggett	D. Perkins	J. Whitford	A. Ingleby	Vacant
1958-1959	T. Haggett	D. Perkins	J. Whitford	A. Ingleby	Vacant
1959-1960	T. Haggett	C. Kerslake	G. Parry	A. Ingleby/E. Burgin	H. Harrison
1960-1961	T. Haggett	C. Kerslake	G. Parry	D. Woodward	N. Day
1961-1962	T. Haggett	C. Kerslake	G. Parry	D. Woodward	J. Skinner
1962-1963	T. Haggett	C. Kerslake	G. Parry	D.W'ward/K.Griffith	
1963-1964	T. Haggett	C. Kerslake	G. Parry	K. Griffiths	R. Hall
1964-1965	T. Haggett	W. Ingleby	G. Parry	K. Griffiths	R. Hall
1965-1966	T. Haggett	H. Griffiths	G. Parry	K. Griffiths	H. Harrison
1966-1967	T. Haggett	H. Griffiths	G. Parry	P. Perkins	H. Harrison
1967-1968	T. Haggett	G. Parry	J. Scorgie	P. Perkins	D. Tribolet
1968-1969	T. Haggett	G. Parry	J.Scorgie/D.Tribolet	P. Perkins	D. Tribolet
1969-1970	T. Haggett	G. Parry	D. Tribolet	P. Perkins	P. Perkins
1970-1971	T. Haggett	G. Parry	D. Tribolet	P. Perkins	A. Rudgley
1971-1972	G. Parry	T. Haggett	D. Tribolet	P. Mooney	A. Rudgley
1972-1973	G. Parry	T. Haggett	D. Tribolet	P. Mooney	J. Ross
1973-1974	G. Parry	A. Rudgely	J. Ross	P. Mooney	T. Suchy
1974-1975	A. Rudgely	G. Parry	J. Ross	T. Suchy	D. Tribolet
1975-1976	A. Rudgely	G. Parry	J. Ross	T. Suchy	D. Tribolet
1976-1977	A. Rudgely	G. Parry	D. Tribolet	T. Suchy	D. Veigel
1977-1978	D. Tribolet	G. Parry	D. Veigel	T. Suchy	A. Smee
1978-1979	D. Tribolet	G. Parry	D. Veigel	T. Suchy	R. Gentles
1979-1980	D. Tribolet	G. Parry	D. Veigel	T. Suchy	R. Gentles
1980-1981	D. Tribolet	G. Parry	D. Veigel	T. Suchy	R. Gentles
1981-1982	D. Tribolet	G. Parry	D. Veigel	T. Suchy	L. Rees
1982-1983	D. Tribolet	G. Parry	A. Smee	A. Smee	K. Collins
1983-1984	D. Tribolet	G. Parry	S. Blomfield	T. Suchy	K. Collins
1984-1985	D. Tribolet	G. Parry	S. Blomfield	T. Suchy	K. Collins
1985-1986	D. Tribolet	G. Parry	S. Blomfield	J. Ross	K. Collins
1986-1987	D. Tribolet	G. Parry	S. Blomfield	G. Guthrie	K. Collins
1987-1988	D. Tribolet	G. Parry	S. Blomfield	G. Guthrie	K. Collins
1988-1989	D. Tribolet	G. Parry	G. Bird	D. Adams	S. Blomfield
1989-1990	D. Tribolet	G. Parry	G. Bird	D. Adams	K. Collins
1990-1991	D. Tribolet	G. Parry	M. Wood	D. Adams/J. Davino	K. Collins
1991-1992	D. Tribolet	G. Parry	M. Wood	J. Davino	B. White
1992-1993	D. Tribolet	G. Parry	M. Wood	T. Suchy	V. Connor
1993-1994	D. Tribolet	G. Parry	M. Wood	D. O'Brien	V. Connor
1994-1995	R. Hadley	D. Tribolet	M. Wood	D. O'Brien	C. Masterson
1995-1996	D. Tribolet	T. Suchy	M. Wood	R. Hadley	D. O'Brien
1996-1997	D. Tribolet	T. Suchy	M. Wood	G. Kearns/K. Carr	K.Carr/S.Percival
1997-1998	D. Tribolet	T. Suchy	M. Wood	K. Wicks	M. Rouillon
1998-1999	M. Rouillon	T. Suchy	M. Wood	N. Willoughby	J. Dowling
1999-2000	M. Rouillon	M. Holmes	M. Wood	C. Treloar	D. Rose
2000-2001	M. Rouillon	M. Holmes	M. Wood	C. Treloar	D. Rose
2001-2002	M. Rouillon	M. Holmes	M. Wood	C. Treloar	D. Rose
2002-2003	P. Philipson	D. Rose	M. Wood	C. Treloar	M. Potter
2003-2004	P. Philipson	D. Rose	M. Wood	C. Treloar	M. Potter
2004-2005	P. Philipson	J.Dowling	M. Wood	C. Treloar	M. Potter

PRESIDENT'S REPORT

Many individuals contributed to our success during the season. Congratulations and thanks to all the players, team captains, management committee, supporters, Sponsors and the Auburn Council.

My special congratulations to our very successful fifth grade team, who under the leadership and captaincy of Marc Rouillon won the Metropolitan Shield competition. This team, which featured youth and maturity, displayed the ability, attitude, application and commitment in winning this premiership. The youngsters in particular, but also the more experienced players responded enthusiastically to Marc's strength and sense of direction. They all played the game in the true spirit of cricket and built on the reputation of the club. Well done!

Congratulations also to both the first grade and Under Twenty Fours on making the semi finals. They played some very good cricket and came close to making the final. They continue to promise a first grade premiership. Under Twenty Four team produced a number of good results and demonstrated we have the potential to win this competition as well.

I also wish to acknowledge the efforts of our second, third and fourth grade teams. While they did not make the semi finals, they did experience success and strived to achieve the best results for the club.

Throughout the club we have significant but varying levels of ability, skills, experience and knowledge. To be more successful we need to lift our level of competence in all these areas. The skills we have can be improved and new skills acquired. The opportunity for this to occur is practice, with the exception of a hard core of players who regularly attended practice, the facility was under utilised. Practice has been proven to improve ability and performance in every sport and little or no practice leads to a loss of skills. An increase in practice with good on-field application should lift our performance and provide greater success.

To be successful a club needs to have external organisations and sponsors who provide the practical and financial support essential to maintain an operation and environment which is conducive to a high standard of cricket and the development of players.

Auburn Council continued to provide tremendous support with outstanding facilities at Mona Park. We are very appreciative for the ongoing commitment to our club and to cricket. The contributions by council staff and the Mayor, Chris Cassidy, to the inaugural Mayor's XI vs. President's XI match were great and a highlight or out season. Our sincere thanks.

Thank you to our Club parton, Barbara Perry, MLA for Auburn who provided support and assistance in areas which impacted on our club and its operation.

The achievement of financial sponsorships placed the club in a good position. We are very appreciative or our major sponsors, particularly the continued support by the Granville RSL Club. This is their third year of sponsorship and a very important relationship. New major sponsors who provided excellent support were Mortgage Choice Revesby and the Vauxhall Inn. To the principal of Mortgage Choice Revesby, Steve Ventrella and the manager of the Vauxhall Inn, Matt Corton, thank you for your involvement. The support of all our sponsors is greatly appreciated.

The running of the club, as in other seasons was in the hands of a small group of enthusiastic, energetic and committed people who worked to support the teams and foster a successful and friendly environment.

Special thanks to the following people who gave extra effort.

** Team captains: Scott Philipson, Raoul Barbon, Paul Costin, John Aitken, Marc Rouillon and Ben Donaldson, we appreciate your contributions;

John Aitken for his willingness, ability and enthusiasm in providing fielding coaching in addition to his team captaincy responsibilities;

** Our coaches: Cameron Watson and Paul Sullivan who not only improved player skills, but also influenced their ongoing development

** All members of the Management Committee, in particular Mike wood for tireless, continuous and effective execution of the secretarial duties;

** A special Appreciation Award to Cliff Treloar for his six seasons as Treasurer during which he provided sound financial management while carrying out the role of Assistant Manager in 'Ned's Kitchen' with timely support from Lyn. Cliff actively participated in the management committee and contributed to our success through his very significant support of the Under Twenty Four team and involvement at Mona Park whenever there was work to be done. Thank you Cliff.

** The Award of Clubman of the Year is one of our club's highest honours. Ned Novosel this year's Clubman was generous in so many ways, providing service, support and of course his contribution to 'Ned's Kitchen' with valuable help from Helen and others. Special congratulations Ned Novosel for demonstrating both a high concern for the success of the club and equally a high concern for people. Ned's involvement once again set high standards based on his work rate, values of trust, respect and integrity. Ned is respected and valued not only within the club but also by visiting teams and umpires for his ability to create an environment based on friendship. Ned provided good counsel and a balanced view which positively influenced the operation of the club and the attitude of the players.

** Don Rose for his management of the web site, local publicity and willingness to be involved in club activities.

** Peter Abboud as Grounds Manager, who worked hard to complete weekly tasks which enabled teams to take advantage of the facilities and enjoy their cricket.

In closing I need to express my sincere thanks to everyone for a most enjoyable season and for the time I have served as President of the club. This is my final report as I intend to retire from cricket to pursue other interests.

It has been said that success is not measured by the money you make, rather success is measured by the friends you make and the memories you have. To all the Eagles, thank you for your friendship and the very special memories.

May great success by yours in the future

Peter Philipson PRESIDENT

SECRETARY'S REPORT

Whilst this season's results did not quite reach expectations, the season did have a lot of positive outcomes both on and off the field.

Prior to the commencement of the season the club received a tremendous boost when the Auburn Council installed a picket fence around the playing field on Mona Park No.1. This has further enhanced Mona Park's reputation as one of the best cricket facilities within the Sydney Shires and Grade Competitions.

The continued support of the Auburn Council and Mayor Chris Cassidy is greatly appreciated by all members of the club and is pivotal to the on going success of the club.

The official launch of the book 'Iron Eagle', which was written by club stalwart, Don Rose on the history of the club from its inception, was held during the lunch interval in the inaugural Mayors X1 versus the Auburn Presidents X1 match, which was held in November to celebrate the new picket fence on Mona Park No. 1.

The driving forces behind the book launch and Mayors X1 match were club Patron, Barbara Perry, Local Member for Auburn and Jenny Coppock of Auburn Council who was able to arrange for former International Test cricketer Mark Waugh to be guest of honour at the book launch. The match and book launch were a great success, with everyone present having a very enjoyable fun day.

The club is very fortunate to have such an enthusiastic and committed Patron such Barbara Perry, M.P., who despite her heavy work schedule, continues to be a staunch supporter of the club and always available to assist in any way possible.

The acquisition of three new sponsors in Mortgage Choice (Revesby), The Vauxhall Hotel (Granville) and Laing and Simmons Real Estate (Parramatta) combined with the on going support of existing sponsors, Granville RSL Club, Roxarne Furniture, Becker Financial Services and MJC Transport has the club in a good financial position.

There is no doubt that the highlights of the season were First Grade making the Semi-Finals and the Fifth Grade under the leadership of Marc Rouillon winning the Metropolitan Shield.

The Fifth Grade was well led by Marc, who was able to gel together a cross section of players young and not so young to form a very formable side. In fact there were seven players playing on a regular basis who ranged in age from 14 to 20 years of age. These players will serve the club well in years to come and justifies the existence of a competition like the Metropolitan Shield.

The club continued to its close ties with Grade club, Parramatta D.C.C. in line with the M.O.U. signed between the two clubs. During the season the annual combined Trivia Night was held at the Granville RSL Club, which again proved to be a very successful

and fun night. The two clubs also participated in an end of season match in late April which was played on the picturesque Bradman Oval at Bowral.

The ground staff at Mona Park, Graham Wilson, Brian O'Connor and Glen Hudson and Trevor Charleston at Princes Park, under the supervision of Mark Naudi are to be congratulated for once again doing a fantastic job in producing quality wickets which allowed both Auburn and its opposition to produce some very competitive and entertaining cricket.

Mona Park No.1 was just beaten in the last couple of rounds in winning the ground of the year award, finishing second by the narrowest of margins of .01 % to Rothwell Park at Concord, the home of Burwood Briars.

There were a number of individual playing highlights during the season:

- Mark Collison (1st Grade) 617 runs @41.13, HS 160 plus 34 dismissals
- Scameron Watson (1st Grade) 543 runs @ 38.79 plus 27 wickets
- Ben Donaldson (Frank Gray U/24's), 139 no new club record that competition
- Sen Treloar (Frank Gray U/24's) 121 no
- Suresh Lianayange (3rd Grade) 3/15 Hat-trick
- \swarrow Marc Rouillon (5th Grade) maiden century for the club
- Second Glenn Pennycook (3rd Grade) 103 in 37 balls
- ∠ 15 year old Michael Croacher taking 5/20 in the Metropolitan Shield Final

This season will be the last for Club President, Peter Philipson who has announced that he will not be standing again in 2005/06. During his 3 year term as President, Peter has been instrumental in bringing a new level of professionalism and respect to the club and has been an exemplary leader. It is hoped that Peter will not be totally lost to the club and will continue to be a regular on Saturday afternoons at Mona Park.

Cliff Treloar the long serving Treasurer has also announced that he will not be seeking re-election in 2005/06. During his term as Treasurer, Cliff has made a significant impact in restructuring the clubs finances by introducing tighter controls and accountability on expenditure, improved systems of recording the movement of income and expenditure, as well as annual budget forecasts. Cliff has done a fantastic job in a thankless task, well done Cliff.

I would like to also acknowledge the tireless work performed during the season in various capacities of Ted Suchy, Ned Novosel, Don Rose, Peter Abboud, Marc Rouillon and Michael Potter.

In conclusion, there is no reason why 2005/06 cannot be a very successful one for the club, provided everyone strives always to give 100 % and works together as one.

Mike Wood Honorary Secretary

MANAGEMENT COMMITTEE MEETINGS ATTENDANCE RECORD

During the period 5 July 2004 to 16 May 2005 the Management Committee met on 10 occasions. Attendance details are:

<u>NAME</u>		TITLE	ATTENDED
Peter	PHILIPSON	President	10
Jason	DOWLING	Senior Vice President	6
Michael	WOOD	Secretary	10
Michael	POTTER	Assistant Secretary	9
Cliff	TRELOAR	Treasurer	9
Don	ROSE	Vice President/Committee	9
Ned	NOVOSEL	Vice President/Committee	9
Raoul	BARBON	Committee	10
Paul	SULLIVAN	Committee	4
Daniel	BETTIOL	Committee	5
Peter	ABBOUD	Grounds Manager	7
Ron	WRIGHT	Parramatta D.C.C.	6

Ron Wright attended meetings as the representative of the Parramatta D.C.C. in accordance with the Memorandum of Understanding signed between the two clubs. Whilst Peter Abboud also attended meetings in his capacity as Grounds Manager.

APPRECIATION ROLL

The Club would like to thank the following Sponsors and Organisations for their support during the 2004/05 season:

- S GRANVILLE RSL CLUB

- ∠ LAING & SIMMONS REAL ESTATE Parramatta (Alan Fowler)
- *EXAMPLE STATE AND CONTROL OF CONTROL OF*

Special thanks are extended to the following individuals:

- & Councillor Chris Cassidy, Mayor of Auburn
- & Mark Naudi, Supervisor, Parks and Gardens, Auburn Council
- Z Ted Suchy, for maintaining the Club's statistics and for compiling and producing the masters for printing of the Annual Report.

- & Cliff Treloar for his tireless work at Mona Park every Saturday.
- Son Rose for his hard work in maintaining the club's own website.

COMPETITION RESULTS

PREMIERS

1ST GRADE

2ND GRADE HOLROYD-HILLS

STRATHFIELD

3RD GRADE BURWOOD

4TH GRADE SOUTH SYDNEY

FRANK GREY CUP WARRINGAH

METRO SHIELD AUBURN

1ST

THE "DAVE TRIBOLET" CLUB CHAMPIONSHIP TROPHY

2ND

3RD

4TH FRANK

		GRADE	GRADE	GRADE	GRADE	GREY	TOTAL
1ST	BURWOOD	288	350	312	186	96	1232
2ND	SOUTH SYDNEY	384	260	216	156	96	1112
3RD	WARRINGAH	312	180	232	150	144	1018
4TH	STRATHFIELD	408	230	200	36	48	922
5TH	HOLROYD HILLS	162	270	96	198	48	774
6TH	AUBURN	276	110	152	108	120	766
7 TH	PENNANT HILLS	276	200	64	72	120	732
8TH	LANE COVE	168	200	72	102	168	710
9TH	ROSEVILLE	126	90	240	126	72	654
10TH	MACQUARIE UNI	36	120	208	102	120	586
11TH	LINDFIELD	144	250	48	54	24	520
12TH	EPPING	156	170	136	18	24	504
13TH	GEORGES RIVER	96	60	88	48	48	340
14TH	SOUTHERN DISTRICTS	36	0	0	114	48	198

Metro Shield not included in club championship by the S.C.A

**

COMPETITION FINAL POINTS TABLES 2004 - 05

FIRST GRADE POINTS

										BAT BOWL			
	<u>CLUB</u>	<u>WO</u>	<u>W1</u>	D	<u>L1</u>	<u>LO</u>	<u>T1</u>	<u>T2</u>	<u>B</u>	<u>PTS</u>	AVE	AVE	QUOTIENT
1ST	Strathfield	2	8	2	1	0	0	0	0	68	34.17	14.53	2.3517
2ND	South Sydney	4	4	2	3	0	0	0	0	64	27.14	15.09	1.7985
	• •								-				
3RD	Warringah	2	6	3	2	0	0	0	0	52	21.70	18.12	1.1976
4TH	Burwood	0	8	3	2	0	0	0	0	48	34.40	22.98	1.4970
5 TH	Auburn	1	6	2	4	0	0	0	0	46	24.88	17.57	1.4161
6TH	Pennant Hills	1	6	3	3	0	0	0	0	46	26.97	22.30	1.2094
	• ~												
7TH	Lane Cove	1	3	4	5	0	0	0	0	28	19.46	21.20	0.9179
8TH	Holroyd Hills	0	4	3	5	0	1	0	0	27	26.52	24.67	1.075
9TH	Epping	1	2	4	5	1	0	0	0	26	24.13	25.81	0.9349
10TH	Lindfield	0	4	3	6	0	0	0	0	24	21.43	26.61	0.8053
11TH	Roseville	0	3	3	2	4	1	0	0	21	16.93	26.97	0.6277
12TH	Georges River	1	1	2	7	2	0	0	0	16	15.27	25.17	0.6067
13TH	Macquarie Uni	0	1	4	7	1	0	0	0	6	21.35	29.65	0.7201
14TH	Southern Districts	0	1	2	5	5	0	0	0	6	13.23	28.11	0.4707

FIRST GRADE AVERAGES

			BATTING			BOWLING	
	<u>CLUB</u>	<u>WKT</u>	<u>RUNS</u>	AVE	<u>WKT</u>	<u>RUNS</u>	<u>AVE</u>
1ST	Strathfield	89	3041	34.17	131	1904	14.53
2ND	South Sydney	92	2497	27.14	163	2460	15.09
3RD	Warringah	115	2495	21.70	133	2410	18.12
4TH	Burwood	91	3130	34.40	120	2758	22.98
5TH	Auburn	117	2911	24.88	129	2266	17.57
6TH	Pennant Hills	104	2805	26.97	124	2765	22.30
7 TH	Lane Cove	121	2355	19.46	118	2502	21.20
8TH	Holroyd Hills	106	2811	26.52	111	2738	24.67
9TH	Epping	111	2678	24.13	132	3407	25.81
10TH	Lindfield	114	2443	21.43	106	2821	26.61
11TH	Roseville	155	2624	16.93	115	3101	26.97
12TH	Georges River	139	2123	15.27	109	2743	25.17
13TH	Macquarie Uni	140	2989	21.35	94	2787	29.65
	Southern Districts	188	2487	13.23	97	2727	28.11

													1
	COMPETIT	ION	FINA	L	POIN	ITS	TAB	LES	200	4 - 05			
	SECOND GRADE	POIN	TS										
	<u> </u>										DAT	BOW	
	CLUB	WO	<u>W1</u>	<u>D</u>	<u>L1</u>	<u>L0</u>	<u>T1</u>	<u>T2</u>	<u>B</u>	<u>PTS</u>	<u>BAT</u> AVE		E QUOTIENT
		<u>mo</u>	<u></u>	≝	<u> </u>		<u>=</u>	<u>14</u>	≝	<u>- 10</u>			QUOTIENT
1ST	Burwood	4	5	2	2	0	0	0	0	70	25.28	12.91	1.9582
2ND	Holroyd Hills	0	9	2	2	0	0	0	0	54	26.65	21.12	1.2618
3RD	South Sydney	1	7	3	2	0	0	0	0	52	27.65	17.08	1.6189
4TH	Lindfield	2	5	2	4	0	0	0	0	50	26.95	22.35	1.2058
5TH	Strathfield	1	6	2	4	0	0	0	0	46	20.80	19.69	1.0564
6TH	Lane Cove	1	5	3	4	0	0	0	0	40	24.01	16.62	1.4446
										11			
7TH	Pennant Hills	1	5	1	6	0	0	0	0	40	21.07	19.91	1.0583
8TH	Warringah	0	6	2	4	1	0	0	0	36	22.31	17.92	1.2450
9TH	Epping	1	4	2	6	0	0	0	0	34	19.69	18.02	1.0927
10TH	Macquarie Uni	0	4	3	6	0	0	0	0	24	19.02	21.28	0.8938
11TH	Auburn	1	2	4	5	1	0	0	0	22	19.80	21.84	0.9066
12TH	Roseville	0	3	2	8	0	0	0	0	18	17.53	22.89	0.7658
13TH	Georges River	0	2	1	7	3	0	0	0	12	13.61	26.69	0.5099
14TH	Southern Districts	0	0	3	3	7	0	0	0	0	10.49	30.51	0.3438

SECOND GRADE AVERAGES

			BATTING			BOWLING	
	<u>CLUB</u>	<u>WKT</u>	RUNS	AVE	<u>WKT</u>	<u>RUNS</u>	AVE
1ST	Burwood	109	2755	25.28	150	1937	12.91
2ND	Holroyd Hills	106	2825	26.65	117	2471	21.12
3RD	South Sydney	110	3041	27.65	140	2391	17.08
4TH	Lindfield	102	2749	26.95	126	2816	22.35
5TH	Strathfield	102	2122	20.80	119	2343	19.69
6TH	Lane Cove	104	2497	24.01	132	2194	16.62
7TH 8TH	Pennant Hills Warringah	120 107	2528 2387	21.07 22.31	123 109	2449 1953	19.91 17.92
9TH	Epping	107	2387	22.31 19.69	109	1955 2270	17.92
10TH	Macquarie Uni	113	2149	19.02	100	2128	21.28
11TH	Auburn	112	2218	19.80	128	2796	21.84
12TH	Roseville	139	2436	17.53	114	2609	22.89
13TH	Georges River	160	2178	13.61	112	2989	26.69
	Southern Districts	189	1982	10.49	90	2746	30.51

					DOI		T •	DID			-	1	
	COMPETIT	ION	FIN	AL	POI	NTS	TA	BLES	5 20	004 - 0	5		
	THIRD GRADE	POINT <u>WO</u>	<u>W1</u>] <u>D</u>	<u>L1</u>	<u>L0</u>	<u>T1</u>	<u>T2</u>	<u>B</u>	<u>PTS</u>	<u>BAT</u> <u>AVE</u>	<u>BOWL</u> <u>AVE</u>	QUOTIENT
1ST	Burwood	3	8	2	0	0	0	0	0	78	37.93	14.09	2.6920
2ND	Roseville	0	10	2	1	0	0	0	0	60	27.42	16.85	1.6273
3RD	Warringah	1	8	2	2	0	0	0	0	58	25.37	14.52	1.7472
4TH	South Sydney	3	4	3	3	0	0	0	0	54	25.12	15.18	1.6548
5TH	Macquarie University	1	7	2	3	0	0	0	0	52	27.11	24.29	1.1161
6TH	Strathfield	2	5	2	4	0	0	0	0	50	21.68	17.08	1.2693
	A b	2	2		ſ	0	0	0	0	20	07.54	10.24	1.4214
7TH	Auburn	2	3	2 2	6	0	0	0	0	38 34	27.54	19.24	1.4314
8ТН 9ТН	Epping Holroyd Hills	1 0	4 4	2 3	6 4	0 2	0 0	0 0	0 0	34 24	21.50 21.37	22.70 22.32	0.9471 0.9574
91H 10TH	Georges River	1	4	3 2	4	4	0	0	0	24	13.48	22.32	0.9374
101H 11TH	Lane Cove	1	2 3	2 1	4	4	0	0	0	18	15.48	24.45 22.58	0.3318
11111 12TH	Pennant Hills	1	3 1	3	6	2	0	0	0	16	17.18	27.77	0.6475
12TH 13TH	Lindfield	0	2	2	9	0	0	0	0	12	16.65	25.33	0.6573
14TH	Southern Districts	0	0	2	5	6	0	0	0	0	12.01	38.42	0.3126

THIRD GRADE AVERAGES

		WET	BATTING			BOWLING	
	<u>CLUB</u>	<u>WKT</u>	<u>RUNS</u>	<u>AVE</u>	<u>WKT</u>	<u>RUNS</u>	<u>AVE</u>
1ST	Burwood	73	2769	37.93	159	2240	14.09
2ND	Roseville	93	2550	27.42	106	1786	16.85
3RD	Warringah	101	2562	25.37	143	2076	14.52
4TH	South Sydney	97	2437	25.12	138	2095	15.18
5TH	Macquarie University	97	2630	27.11	119	2890	24.29
6TH	Strathfield	124	2688	21.68	131	2237	17.08
		. -					10.04
7TH	Auburn	85	2341	27.54	131	2520	19.24
8TH	Epping	105	2257	21.50	126	2860	22.70
9TH	Holroyd Hills	128	2735	21.37	104	2321	22.32
10TH	Georges River	163	2197	13.48	117	2858	24.43
11TH	Lane Cove	125	2147	17.18	112	2529	22.58
12TH	Pennant Hills	131	2355	17.98	104	2888	27.77
13TH	Lindfield	134	2231	16.65	89	2254	25.33
14TH	Southern Districts	192	2306	12.01	69	2651	38.42

COMPETITION FINAL POINTS TABLES 2004 - 05

FOURTH GRADE POINTS

											<u>BAT</u>	BOWL	ł
	<u>CLUB</u>	<u>WO</u>	<u>W1</u>	D	<u>L1</u>	<u>LO</u>	<u>T1</u>	<u>T2</u>	<u>B</u>	<u>PTS</u>	<u>AVE</u>	<u>AVE</u>	QUOTIENT
										Ш	11		
1ST	Holroyd Hills	3	6	2	2	0	0	0	0	66	25.11	15.30	1.6412
2ND	Burwood	2	7	3	1	0	0	0	0	62	28.97	14.97	1.9352
3RD	South Sydney	1	7	3	2	0	0	0	0	52	29.84	18.60	1.6043
4TH	Warringah	2	5	3	2	1	0	0	0	50	28.61	17.76	1.6109
5 TH	Roseville	0	7	3	2	1	0	0	0	42	30.46	22.58	1.3490
6TH	Southern Districts	2	3	3	4	1	0	0	0	38	19.44	22.75	0.8545
7 TH	Auburn	0	6	3	4	0	0	0	0	36	26.23	21.60	1.2144
8TH	Macquarie University	1	4	3	5	0	0	0	0	34	22.46	21.59	1.0403
9TH	Lane Cove	1	4	2	6	0	0	0	0	34	18.90	21.15	0.8936
10TH	Pennant Hills	0	4	2	5	2	0	0	0	24	19.05	24.35	0.7823
11TH	Lindfield	1	2	2	5	3	0	0	0	18	12.15	22.77	0.5336
12TH	Georges River	0	2	2	7	2	0	0	0	16	15.44	26.85	0.5750
13TH	Strathfield	0	2	2	7	2	0	0	0	12	14.80	25.11	0.5894
14TH	Epping	0	1	3	8	1	0	0	0	6	17.56	24.42	0.7191
	FF8	-	-	-	-	-	-	-	-	11 ~			

FOURTH GRADE AVERAGES

			BATTING			BOWLING	
	<u>CLUB</u>	<u>WKT</u>	<u>RUNS</u>	AVE	<u>WKT</u>	<u>RUNS</u>	AVE
1ST	Holroyd Hills	100	2511	25.11	164	2510	15.30
2ND	Burwood	101	2926	28.97	147	2200	14.97
3RD	South Sydney	90	2686	29.84	116	2158	18.60
4TH	Warringah	111	3176	28.61	127	2255	17.76
5TH	Roseville	95	2894	30.46	131	2958	22.58
6TH	Southern Districts	117	2275	19.44	107	2434	22.75
7TH	Auburn	84	2203	26.23	126	2722	21.60
8TH	Macquarie University	112	2516	22.46	128	2763	21.59
9TH	Lane Cove	138	2608	18.90	127	2686	21.15
10TH	Pennant Hills	137	2610	19.05	108	2630	24.35
11TH	Lindfield	161	1956	12.15	113	2573	22.77
12TH	Georges River	142	2192	15.44	111	2980	26.85
13TH	Strathfield	162	2398	14.80	93	2335	25.11
14TH	Epping	134	2353	17.56	86	2100	24.42

	COMPETITION FINAL POINTS TABLES 2004 - 05
	METRO SHIELD
	<u>BAT</u> <u>BOWL</u> <u>CLUB</u> <u>WO W1 D L1 LO</u> <u>PTS AVE AVE QUOTIENT</u>
1ST	1. South Sydney (1)
2ND	2. UTS Balmain
3RD	3. Blacktown STATS NOT AVAILABLE
4TH	4. Lindfield
5TH	5. South Sydney (2)
6TH	6. Burwood
7TH	7. Auburn
8TH	8. Macquarie Uni STATS NOT AVAILABLE
9TH	9. Georges River Navy
10TH	10. Southern Districts
11TH	11. Georges River Royal
	METRO SHIELD AVERAGES
	BATTING BOWLING
	<u>CLUB</u> <u>WKT</u> <u>RUNS</u> <u>AVE</u> <u>WKT</u> <u>RUNS</u> <u>AVE</u>
1ST	
2ND	STATS NOT AVAILABLE
3RD	
4TH	
5TH	
6TH	STATS NOT AVAILABLE
7TH	
8TH	

MUNICIPAL AND SHIRES COMPETITION WINNERS 1ST AND 2ND GRADE WINNERS SINCE CLUB'S INCEPTION IN 1951-1952

SEASON

1ST GRADE ('A' DIV)

AUBURN

AUBURN

AUBURN

AUBURN

AUBURN

AUBURN

1ST GRADE

1ST GRADE

1ST GRADE

1ST GRADE

<u>SEASON</u>	<u>1ST GRADE ('A</u>
1951 - 52	BURWOOD
1952 - 53	LINDFIELD
1953 - 54	AUBURN
1954 - 55	PENNANT HILLS
	BURWOOD
1956 - 57 *	RYDE
	EPPING
1958 - 59	EPPING
1959 - 60	CANTERBURY
	PENNANT HILLS
1961 - 62	AUBURN
1962 - 63 *	AUBURN
1963 - 64 *	AUBURN
	UNIVERSITY NSW
1965 - 66	UNIVERSITY NSW
1966 - 67	ROSEVILLE
1967 - 68	UNIVERSITY NSW
1968 - 69	ROSEVILLE
1969 - 70	WENTWORTHVILLE
1970 - 71	UNIVERSITY NSW
1971 - 72	UNIVERSITY NSW
1972 - 73	WENTWORTHVILLE
	EPPING
1974 - 75	EPPING
1975 - 76	CANTERBURY
1976 - 77	LINDFIELD
1977 - 78	LINDFIELD
1978 - 79 *	WENTWORTHVILLE
1979 - 80	EPPING
1980 - 81 *	BURWOOD
1981 - 82	WENTWORTHVILLE
1982 - 83	LINDFIELD
1983 - 84	WENTWORTHVILLE
1984 - 85	BURWOOD
1985 - 86 *	EPPING
1986 - 87	WENTWORTHVILLE
1987 - 88	WENTWORTHVILLE
1988 - 89	WARRINGAH
1989 - 90	AUBURN
1990 - 91	ROSEVILLE
1991 - 92	LINDFIELD
1992 - 93	LINDFIELD
1993 - 94	LINDFIELD
1994 - 95	CANTERBURY
1995 - 96	MACQUARIE UNI
1996 - 97	STH. EAST SYDNEY
1997 - 98	BLACKTOWN
1998 - 99	BURWOOD
1999 - 00	BURWOOD
2000 - 01	SOUTH SYDNEY
2001 - 02	LINDFIELD
2002 - 03	STRATHFIELD
2002 - 04	STRATHFIELD
2003 - 04	STRATHFIELD
1956 - 57 *	AUBURN 1S
10/2 /2*	

1962 - 63 *

1962 - 63 *

1963 - 64 *

1978 - 79 *

1980 - 81 *

1985 - 86 *

2ND GRADE ('B' DIV) LINDFIELD **BURWOOD** LINDFIELD BURWOOD BURWOOD SUTHERLAND **EPPING** BEXLEY

PENNANT HILLS LANE COVE PENNANT HILLS LANE COVE UNIVERSITY NSW BURWOOD EPPING UNIVERSITY NSW UNVERSITY NSW LANE COVE LANE COVE **EPPING BURWOOD BURWOOD** WENTWORTHVILLE **EPPING** EPPING CANTERBURY WENTWORTHVILLE MACQUARIE UNI EPPING **EPPING EPPING BURWOOD** EPPING CANTERBURY AUBURN WENTWORTHVILLE ROSEVILLE LANE COVE BURWOOD WENTWORTHVILLE LINDFIELD MACQUARIE UNI BURWOOD LINDFIELD **BURWOOD BLACKTOWN** STH. EAST SYDNEY WARRINGAH SOUTH SYDNEY WARRINGAH WARRINGAH **BURWOOD**

WARRINGAH

HOLROYD-HILLS

MINOR PREMIERS

MINOR PREMIERS

CLUB CHAMPIONS

MINOR PREMIERS

CLUB CHAMPIONS

MINOR PREMIERS

CLUB CHAMPIONS

MUNICIPAL AND SHIRES COMPETITION WINNERS 3RD AND 4TH GRADE WINNERS SINCE INCEPTION IN 1964 (3RD) AND 1982 (4TH)

METROPOLITAN SHIELD SINCE 1998-99

1964 - 65 SUTHERLAND - 1965 - 66 BALMAIN - 1966 - 67 BANKSTOWN - 1967 - 68 WENTWORTHVILLE - 1968 - 69 SOUTHERN DIST. - 1969 - 70 LANE COVE & CANTERBURY - 1970 - 71 LANE COVE & CANTERBURY - 1971 - 72 MACQUARE UNI - 1973 - 74 + LANE COVE - 1973 - 74 + LANE COVE - 1975 - 75 EPPING - 1975 - 76 EPPING - 1977 - 78 EPPING - 1978 - 79 MACQUARE UNI - 1977 - 78 EPPING - 1978 - 79 MACQUARE UNI - 1979 - 80 EPPING - 1980 - 81 BURWOOD - 1981 - 82 * EPPING - 1982 - 83 CANTERBURY STRATHFIELD 1983 - 86 * EPPING - 1984 - 85 EPPING - 1985 - 86 * EPPING - 1	<u>SEASON</u>	<u>3RD_GRADE_('C' DIV)</u>	<u>4TH GRADE ('D' DIV)</u>	5TH GRADE
1966 - 67 BANKSTOWN - - 1967 - 68 WENTWORTHVILLE - - 1968 - 69 SOUTHERN DIST. - - 1969 - 70 LANE COVE & CANTERBURY - - 1970 - 71 LANE COVE & CANTERBURY - - 1971 - 72 MACQUARIE UNI - - 1972 - 74 * LANE COVE - - 1973 - 74 * LANE COVE - - 1973 - 74 * LANE COVE - - 1975 - 75 EPPING - - 1975 - 76 EPPING - - 1975 - 78 EPPING - - 1978 - 79 MACQUARIE UNI - - 1978 - 79 MACQUARIE UNI - - 1980 - 81 BURWOOD - - 1981 - 82 * EPPING - - 1982 - 83 CANTERBURY STRATHFIELD - 1983 - 84 STRATHFIELD EPPING - 1985 - 86 * EPPING - - <td< td=""><td>1964 - 65</td><td>SUTHERLAND</td><td>-</td><td>-</td></td<>	1964 - 65	SUTHERLAND	-	-
1967 - 68 WENTWORTHVILLE - 1968 - 69 SOUTHERN DIST. - 1969 - 70 LANE COVE & CANTERBURY - 1970 - 71 LANE COVE - 1971 - 72 MACQUARIE UNI - 1972 - 73 MACCUARIE UNI - 1973 - 74 * LANE COVE - 1975 - 75 EPPING - 1975 - 76 EPPING - 1977 - 77 EPPING - 1978 - 79 MACQUARIE UNI - 1979 - 80 EPPING - 1980 - 81 BURWOOD - 1981 - 82 * EPPING - 1983 - 84 STRATHFIELD EPING 1984 - 85 EPPING - 1985 - 86 * EPPING - 1987 - 80 WARINGAH SYDNEY UNI 1987 - 88 WARINGAH SYDNEY UNI 1987 - 89 WECLEY - 1987 - 90	1965 - 66	BALMAIN	-	-
1968 - 69 SOUTHERN DIST. - - 1969 - 70 LANE COVE & CANTERBURY - - 1970 - 71 LANE COVE & - - 1971 - 72 MACQUARIE UNI - - 1972 - 73 MACQUARIE UNI - - 1973 - 74 * LANE COVE - - 1974 - 75 EPPING - - 1975 - 76 EPPING - - 1976 - 77 EPPING - - 1977 - 78 EPPING - - 1978 - 80 EPPING - - 1978 - 80 EPPING - - 1980 - 81 BURWOOD - - 1981 - 82 * EPPING - - 1982 - 85 EPPING - - 1983 - 84 STRATHFIELD - - 1983 - 84 STRATHFIELD - - 1986 - 87 * AUBURN SYDNEY UNI - 1986 - 87 * MUSURN SYDNEY UNI - 1987 - 90 WENTWORTHWILLE	1966 - 67	BANKSTOWN	-	-
1969 - 70 LANE COVE & CANTERBURY - - 1970 - 71 LANE COVE - - 1971 - 72 MACQUARIE UNI - - 1972 - 73 MACQUARIE UNI - - 1973 - 74 * LANE COVE - - 1974 - 75 EPPING - - 1975 - 76 EPPING - - 1976 - 77 EPPING - - 1976 - 78 EPPING - - 1976 - 78 EPPING - - 1977 - 78 EPPING - - 1978 - 81 BURWOOD - - 1980 - 81 BURWOOD - - 1980 - 81 BURWOOD - - 1981 - 82 * EPPING - - 1982 - 83 CANTERBURY STRATHFIELD - 1983 - 84 STRATHFIELD - - 1985 - 86 * EPPING AUBURN - 1985 - 86 * EPING BURWOOD - 1986 - 87 * AUBURN	1967 - 68	WENTWORTHVILLE	-	-
1970 - 71 LANE COVE - - 1971 - 72 MACQUARIE UNI - - 1972 - 73 MACQUARIE UNI - - 1973 - 74 * LANE COVE - - 1973 - 74 * LANE COVE - - 1975 - 76 EPPING - - 1975 - 77 EPPING - - 1976 - 77 EPPING - - 1977 - 78 EPPING - - 1978 - 79 MACQUARIE UNI - - 1979 - 80 EPPING - - 1980 - 81 BURWOOD - - 1981 - 82 * EPPING - - 1982 - 83 CANTERBURY STRATHFIELD EPPING - 1983 - 84 STRATHFIELD EPPING - - 1985 - 86 * EPPING - - - 1987 - 88 WARRINGAH SYDNEY UNI - - 1988 - 89 * BCXLEY WINTWORTHVILLE - - 1999 - 91 ROSEVILLE<	1968 - 69	SOUTHERN DIST.	-	-
1971 - 72 MACQUARIE UNI - - 1972 - 73 MACQUARIE UNI - - 1973 - 74 * LANE COVE - - 1974 - 75 EPPING - - 1975 - 76 EPPING - - 1975 - 76 EPPING - - 1976 - 77 EPPING - - 1978 - 79 MACQUARIE UNI - - 1979 - 80 EPPING - - 1979 - 80 EPPING - - 1980 - 81 BURWOOD - - 1981 - 82 * EPPING - - 1982 - 83 CANTERBURY STRATHFIELD EPPING - 1983 - 84 STRATHFIELD EPPING - - 1985 - 86 * EPPING - - - 1985 - 86 * EPPING - - - 1986 - 87 * AUBURN SYDNEY UNI - - 1987 - 88 WARRINGAH SYDNEY UNI - - 1986 - 87 * A	1969 - 70	LANE COVE & CANTERBURY	-	-
1972 - 73 MACQUARIE UNI - - 1973 - 74 * LANE COVE - - 1974 - 75 EPPING - - 1975 - 76 EPPING - - 1976 - 77 EPPING - - 1977 - 78 EPPING - - 1978 - 79 MACQUARIE UNI - - 1978 - 80 EPPING - - 1980 - 81 BURWOOD - - 1981 - 82 * EPPING - - 1982 - 83 CANTERBURY STRATHFIELD - 1983 - 84 STRATHFIELD EPPING - 1984 - 85 EPPING BURWOOD - 1986 - 67 * AUBURN SYDNEY UNI - 1986 - 87 * AUBURN SYDNEY UNI - 1987 - 98 WARTINGAH SOSVILLE - 1990 - 91<	1970 - 71	LANE COVE	-	-
1973 - 74* LANE COVE - - 1974 - 75 EPPING - - 1975 - 76 EPPING - - 1975 - 77 EPPING - - 1976 - 77 EPPING - - 1977 - 78 EPPING - - 1978 - 79 MACQUARIE UNI - - 1979 - 80 EPPING - - 1980 - 81 BURWOOD - - 1980 - 81 BURWOOD - - 1981 - 82 - 8 EPPING - - 1982 - 83 CANTERBURY STRATHFIELD - 1983 - 84 STRATHFIELD EPPING - 1985 - 86 + EPPING AUBURN - 1985 - 86 + EPPING BURWOOD - 1985 - 86 + BURNO SYDNEY UNI - 1986 - 87 + AUBURN SYDNEY UNI - 1987 - 88 WARRINGAH SYDNEY UNI - 1989 - 90 WENTWORTHVILLE BURWOOD - 1990 - 91 <td>1971 - 72</td> <td>MACQUARIE UNI</td> <td>-</td> <td>-</td>	1971 - 72	MACQUARIE UNI	-	-
1974 - 75 EPPING - 1975 - 76 EPPING - 1976 - 77 EPPING - 1976 - 77 EPPING - 1977 - 78 EPPING - 1978 - 79 MACQUARIE UNI - 1978 - 79 MACQUARIE UNI - 1978 - 80 EPPING - 1980 - 81 BURWOOD - 1981 - 82 * EPPING - 1983 - 84 STRATHFIELD EPPING 1983 - 84 STRATHFIELD EPPING 1983 - 84 STRATHFIELD EPPING 1985 - 86 * EPPING - 1985 - 86 * EPPING - 1986 - 87 * AUBURN SYDNEY UNI 1986 - 87 * AUBURN SYDNEY UNI 1986 - 89 * BKLEY - 1987 - 90 WENTWORTHVILLE BURWOOD 1990 - 91 ROSEVILLE WARRINGAH 1991 - 92 WARRINGAH ROSEVILLE 1993 - 94 BURWOOD - 1993 - 94 BURWOOD -	1972 - 73	MACQUARIE UNI	-	-
1975 - 76 EPPING - - 1976 - 77 EPPING - - 1977 - 78 EPPING - - 1977 - 78 EPPING - - 1978 - 79 MACQUARIE UNI - - 1979 - 80 EPPING - - 1980 - 81 BURWOOD - - 1981 - 82 * EPPING - - 1982 - 83 CANTERBURY STRATHFIELD - 1983 - 84 STRATHFIELD EPPING - 1984 - 85 EPPING AUBURN - 1985 - 86 * EPPING AUBURN - 1986 - 87 * AUBURN SYDNEY UNI - 1986 - 87 * AUBURN SYDNEY UNI - 1987 - 90 WENTWORTHVILLE BURWOOD - 1990 - 91 ROSEVILLE WARRINGAH - 1991 - 92 WARRINGAH ROSEVILLE - 1993 - 94 BURWOOD MACQUARIE UNI - 1994 - 95 MACQUARIE UNI STRATHFIELD -	1973 - 74 *	LANE COVE	-	-
1976 - 77 EPPING - 1977 - 78 EPPING - 1978 - 79 MACQUARIE UNI - 1980 - 81 BURWOOD - 1981 - 82 * EPPING - 1982 - 83 CANTERBURY STRATHFIELD - 1983 - 84 STRATHFIELD EPPING - 1984 - 85 EPPING AUBURN - 1985 - 86 * EPPING BURWOOD - 1986 - 87 * AUBURN SYDNEY UNI - 1986 - 87 * BEXLEY WENTWORTHVILLE - 1987 - 90 WENTWORTHVILLE BURWOOD - 1990 - 91 ROSEVILLE WARRINGAH - 1992 - 93 WENTWORTHVILLE BAUKHAM HILLS - 1993 - 94 BURWOOD MACQUARIE UNI - 1994 - 95 MACQUARIE UNI STRATHFIELD -	1974 - 75	EPPING	-	-
1977 - 78 EPPING - - 1978 - 79 MACQUARIE UNI - - 1979 - 80 EPPING - - 1980 - 81 BURWOOD - - 1980 - 81 BURWOOD - - 1981 - 82 * EPPING - - 1983 - 83 CANTERBURY STRATHFIELD - 1983 - 84 STRATHFIELD EPPING - 1984 - 85 EPPING - - 1984 - 85 EPPING - - 1985 - 86 * EPPING - - 1986 - 87 * AUBURN SYDNEY UNI - 1987 - 88 WARRINGAH SYDNEY UNI - 1988 - 89 * BEXLEY WENTWORTHVILLE BURWOOD 1990 - 91 ROSEVILLE WARRINGAH - 1991 - 92 WARRINGAH SOEVILLE - 1993 - 94 BURWOOD MACQUARIE UNI - 1994 - 95 MACQUARIE UNI STRATHFIELD - 1995 - 96 AUBURN BURWOOD - </td <td>1975 - 76</td> <td>EPPING</td> <td>-</td> <td>-</td>	1975 - 76	EPPING	-	-
1978 - 79 MACQUARIE UNI - - 1979 - 80 EPPING - - 1980 - 81 BURWOOD - - 1981 - 82 * EPPING - - 1982 - 83 CANTERBURY STRATHFIELD - 1983 - 84 STRATHFIELD EPPING - 1983 - 84 STRATHFIELD EPPING - 1984 - 85 EPPING AUBURN - 1985 - 86 * EPPING BURWOOD - 1985 - 86 * EPPING BURWOOD - 1986 - 87 * AUBURN SYDNEY UNI - 1987 - 88 WARRINGAH SYDNEY UNI - 1988 - 89 * BEXLEY WENTWORTHVILLE - 1990 - 91 ROSEVILE WARRINGAH - 1991 - 92 WARRINGAH ROSEVILE - 1993 - 94 BURWOOD MACQUARIE UNI - 1994 - 95 MACQUARIE UNI STRATHFIELD - 1994 - 97 PENNANT HILLS WARRINGAH - 1994 - 97 BURWOOD <td< td=""><td>1976 - 77</td><td>EPPING</td><td>-</td><td>-</td></td<>	1976 - 77	EPPING	-	-
1979 - 80 EPPING - 1980 - 81 BURWOOD - 1981 - 82 * EPPING - 1982 - 83 CANTERBURY STRATHFIELD - 1983 - 84 STRATHFIELD EPPING - 1983 - 84 STRATHFIELD EPPING - 1983 - 84 STRATHFIELD EPPING - 1984 - 85 EPPING AUBURN - 1985 - 86 * EPPING BURWOOD - 1986 - 87 * AUBURN SYDNEY UNI - 1987 - 88 WARRINGAH SYDNEY UNI - 1988 - 89 * BEXLEY WENTWORTHVILLE - 1989 - 90 WENTWORTHVILLE BURWOOD - 1990 - 91 ROSEVILLE WARRINGAH - 1991 - 92 WARRINGAH ROSEVILLE - 1993 - 94 BURWOOD MACQUARIE UNI - 1994 - 95 MACQUARIE UNI STRATHFIELD - 1995 - 96 AUBURN BEXLEY - 1995 - 97 PENNANT HILLS WARRINGAH -	1977 - 78	EPPING	-	-
1980 - 81BURWOOD1981 - 82 *EPPING1982 - 83CANTERBURYSTRATHFIELD-1983 - 84STRATHFIELDEPPING-1984 - 85EPPINGAUBURN-1985 - 86 *EPPINGBURWOOD-1986 - 87 *AUBURNSYDNEY UNI-1987 - 88WARRINGAHSYDNEY UNI-1988 - 89 *BEXLEYWENTWORTHVILLE-1989 - 90WENTWORTHVILLEBURWOOD-1990 - 91ROSEVILLEWARRINGAH-1991 - 92WARRINGAHROSEVILLE-1993 - 94BURWOODMACQUARIE UNI-1994 - 95MACQUARIE UNISTRATHFIELD-1995 - 96AUBURNBEXLEY-1996 - 97PENNANT HILLSWARRINGAH-1995 - 96AUBURNBURWOOD-1996 - 97PENNANT HILLSWARRINGAH-1997 - 98WARRINGAHBURWOOD-1998 - 99BURWOODHILLS SHIREMACCABI1999 - 00AUBURNBURWOODSYDNEY UNI2000 - 01PENNANT HILLSBURWOODNORTH SYDNEY2001 - 02AUBURNBLACKTOWNMACCABI2002 - 03SOUTH SYDNEYSOUTH SYDNEYSOUTH SYDNEY2004 - 05BURWOODSOUTH SYDNEYAUBURN			-	-
1981 - 82 *EPPING-1982 - 83CANTERBURYSTRATHFIELD-1983 - 84STRATHFIELDEPPING-1984 - 85EPPINGAUBURN-1985 - 86 *EPPINGBURWOOD-1986 - 87 *AUBURNSYDNEY UNI-1987 - 88WARRINGAHSYDNEY UNI-1988 - 89 *BEXLEYWENTWORTHVILLE-1989 - 90WENTWORTHVILLEBURWOOD-1990 - 91ROSEVILLEWARRINGAH-1991 - 92WARRINGAHROSEVILLE-1993 - 94BURWOODMACQUARIE UNI-1994 - 95MACQUARIE UNISTRATHFIELD-1995 - 96AUBURNBEXLEY-1996 - 97PENNANT HILLSWARRINGAH-1997 - 98WARRINGAHBURWOOD-1998 - 99BURWOODHILLS SHIREMACCABI1997 - 98WARRINGAHBURWOOD-1998 - 90AUBURNBURWOODSYDNEY UNI2000 - 01PENNANT HILLSBURWOODSYDNEY UNI2000 - 01PENNANT HILLSBURWOODNORTH SYDNEY2001 - 02AUBURNBLACKTOWNMACCABI2002 - 03SOUTH SYDNEYSOUTH SYDNEYBURWOOD2003 - 04BURWOODSOUTH SYDNEYSOUTH SYDNEY2004 - 05BURWOODSOUTH SYDNEYAUBURN	1979 - 80	EPPING	-	-
1982 - 83CANTERBURYSTRATHFIELD-1983 - 84STRATHFIELDEPPING-1984 - 85EPPINGAUBURN-1985 - 86 *EPPINGBURWOOD-1985 - 86 *EPPINGBURWOOD-1986 - 87 *AUBURNSYDNEY UNI-1987 - 88WARRINGAHSYDNEY UNI-1988 - 89 *BEXLEYWENTWORTHVILLE-1989 - 90WENTWORTHVILLEBURWOOD-1990 - 91ROSEVILLEWARRINGAH-1991 - 92WARRINGAHROSEVILLE-1993 - 94BURWOODMACQUARIE UNI-1994 - 95MACQUARIE UNISTRATHFIELD-1995 - 96AUBURNBEXLEY-1996 - 97PENNANT HILLSWARRINGAH-1997 - 98WARRINGAHBURWOOD-1998 - 99BURWOODHILLS SHIREMACCABI1999 - 00AUBURNBURWOODSYDNEY UNI2000 - 01PENNANT HILLSBURWOODSYDNEY UNI2001 - 02AUBURNBURWOODNORTH SYDNEY2001 - 02AUBURNBURWOODSUTH SYDNEY2001 - 02AUBURNBURWOODSOUTH SYDNEY2004 - 05BURWOODSOUTH SYDNEYAUBURN		BURWOOD	-	-
1983 - 84 STRATHFIELD EPPING - 1984 - 85 EPPING AUBURN - 1985 - 86 * EPPING BURWOOD - 1985 - 86 * AUBURN SYDNEY UNI - 1986 - 87 * AUBURN SYDNEY UNI - 1987 - 88 WARRINGAH SYDNEY UNI - 1988 - 89 * BEXLEY WENTWORTHVILLE - 1989 - 90 WENTWORTHVILLE BURWOOD - 1990 - 91 ROSEVILLE WARRINGAH - 1991 - 92 WARRINGAH ROSEVILLE - 1991 - 92 WARRINGAH ROSEVILLE - 1992 - 93 WENTWORTHVILLE BAULKHAM HILLS - 1993 - 94 BURWOOD MACQUARIE UNI - 1994 - 95 MACQUARIE UNI STRATHFIELD - 1995 - 96 AUBURN BEXLEY - 1996 - 97 PENNANT HILLS WARRINGAH - 1997 - 98 WARRINGAH BURWOOD - 1998 - 99 BURWOOD HILLS SHIRE MACCABI <td< td=""><td></td><td>EPPING</td><td>-</td><td>-</td></td<>		EPPING	-	-
1984 - 85EPPINGAUBURN-1985 - 86 *EPPINGBURWOOD-1986 - 87 *AUBURNSYDNEY UNI-1987 - 88WARRINGAHSYDNEY UNI-1988 - 89 *BEXLEYWENTWORTHVILLE-1989 - 90WENTWORTHVILLEBURWOOD-1990 - 91ROSEVILLEWARRINGAH-1991 - 92WARRINGAHROSEVILLE-1992 - 93WENTWORTHVILLEBAULKHAM HILLS-1993 - 94BURWOODMACQUARIE UNI-1994 - 95MACQUARIE UNISTRATHFIELD-1995 - 96AUBURNBEXLEY-1996 - 97PENNANT HILLSWARRINGAH-1997 - 98WARRINGAHBURWOOD-1998 - 99BURWOODHILLS SHIREMACCABI1999 - 00AUBURNBURWOODSYDNEY UNI2000 - 01PENNANT HILLSBURWOODNORTH SYDNEY2001 - 02AUBURNBLACKTOWNMACCABI2002 - 03SOUTH SYDNEYSOUTH SYDNEYBURWOOD2003 - 04BURWOODSOUTH SYDNEYAUBURN2004 - 05BURWOODSOUTH SYDNEYAUBURN				-
1985 - 86 *EPPINGBURWOOD-1986 - 87 *AUBURNSYDNEY UNI-1987 - 88WARRINGAHSYDNEY UNI-1988 - 89 *BEXLEYWENTWORTHVILLE-1989 - 90WENTWORTHVILLEBURWOOD-1990 - 91ROSEVILLEWARRINGAH-1991 - 92WARRINGAHROSEVILLE-1992 - 93WENTWORTHVILLEBAULKHAM HILLS-1993 - 94BURWOODMACQUARIE UNI-1994 - 95MACQUARIE UNISTRATHFIELD-1995 - 96AUBURNBEXLEY-1996 - 97PENNANT HILLSWARRINGAH-1997 - 98WARRINGAHBURWOOD-1998 - 99BURWOODHILLS SHIREMACCABI1999 - 00AUBURNBURWOODSYDNEY UNI2000 - 01PENNANT HILLSBURWOODNORTH SYDNEY2001 - 02AUBURNBLACKTOWNMACCABI2002 - 03SOUTH SYDNEYSOUTH SYDNEYBURWOOD2003 - 04BURWOODSOUTH SYDNEYAUBURN2004 - 05BURWOODSOUTH SYDNEYAUBURN				-
1986 - 87 *AUBURNSYDNEY UNI-1987 - 88WARRINGAHSYDNEY UNI-1988 - 89 *BEXLEYWENTWORTHVILLE-1989 - 90WENTWORTHVILLEBURWOOD-1990 - 91ROSEVILLEBURWOOD-1991 - 92WARRINGAHROSEVILLE-1992 - 93WENTWORTHVILLEBAULKHAM HILLS-1993 - 94BURWOODMACQUARIE UNI-1994 - 95MACQUARIE UNI1995 - 96AUBURNBEXLEY-1996 - 97PENNANT HILLSWARRINGAH-1997 - 98WARRINGAHBURWOOD-1998 - 99BURWOODHILLS SHIREMACCABI1999 - 00AUBURNBURWOODSYDNEY UNI2000 - 01PENNANT HILLSBURWOODNORTH SYDNEY2001 - 02AUBURNBLACKTOWNMACCABI2002 - 03SOUTH SYDNEYSOUTH SYDNEYBURWOOD2003 - 04BURWOODSOUTH SYDNEYAUBURN2004 - 05BURWOODSOUTH SYDNEYAUBURN				-
1987 - 88WARRINGAHSYDNEY UNI-1988 - 89 *BEXLEYWENTWORTHVILLE-1989 - 90WENTWORTHVILLEBURWOOD-1990 - 91ROSEVILLEWARRINGAH-1991 - 92WARRINGAHROSEVILLE-1992 - 93WENTWORTHVILLEBAULKHAM HILLS-1993 - 94BURWOODMACQUARIE UNI-1994 - 95MACQUARIE UNISTRATHFIELD-1995 - 96AUBURNBURWOOD-1996 - 97PENNANT HILLSWARRINGAH-1997 - 98WARRINGAHBURWOOD-1998 - 99BURWOODHILLS SHIREMACCABI1999 - 00AUBURNBURWOODSYDNEY UNI2000 - 01PENNANT HILLSBURWOODNORTH SYDNEY2001 - 02AUBURNBLACKTOWNMACCABI2002 - 03SOUTH SYDNEYSOUTH SYDNEYBURWOOD2003 - 04BURWOODSOUTH SYDNEYSOUTH SYDNEY2004 - 05BURWOODSOUTH SYDNEYAUBURN				-
1988 - 89 *BEXLEYWENTWORTHVILLE-1989 - 90WENTWORTHVILLEBURWOOD-1990 - 91ROSEVILLEWARRINGAH-1991 - 92WARRINGAHROSEVILLE-1992 - 93WENTWORTHVILLEBAULKHAM HILLS-1993 - 94BURWOODMACQUARIE UNI-1994 - 95MACQUARIE UNISTRATHFIELD-1995 - 96AUBURNBEXLEY-1996 - 97PENNANT HILLSWARRINGAH-1997 - 98WARRINGAHBURWOOD-1998 - 99BURWOODHILLS SHIREMACCABI1999 - 00AUBURNBURWOODSYDNEY UNI2000 - 01PENNANT HILLSBURWOODSYDNEY UNI2001 - 02AUBURNBLACKTOWNMACCABI2002 - 03SOUTH SYDNEYSOUTH SYDNEYBURWOOD2003 - 04BURWOODSOUTH SYDNEYSOUTH SYDNEY2004 - 05BURWOODSOUTH SYDNEYAUBURN				-
1989 - 90WENTWORTHVILLEBURWOOD-1990 - 91ROSEVILLEWARRINGAH-1991 - 92WARRINGAHROSEVILLE-1992 - 93WENTWORTHVILLEBAULKHAM HILLS-1993 - 94BURWOODMACQUARIE UNI-1994 - 95MACQUARIE UNISTRATHFIELD-1995 - 96AUBURNBEXLEY-1996 - 97PENNANT HILLSWARRINGAH-1997 - 98WARRINGAHBURWOOD-1998 - 99BURWOODHILLS SHIREMACCABI1999 - 00AUBURNBURWOODSYDNEY UNI2000 - 01PENNANT HILLSBURWOODSYDNEY UNI2001 - 02AUBURNBLACKTOWNMACCABI2002 - 03SOUTH SYDNEYSOUTH SYDNEYBURWOOD2003 - 04BURWOODSOUTH SYDNEYSOUTH SYDNEY2004 - 05BURWOODSOUTH SYDNEYAUBURN				-
1990 - 91ROSEVILLEWARRINGAH-1991 - 92WARRINGAHROSEVILLE-1992 - 93WENTWORTHVILLEBAULKHAM HILLS-1993 - 94BURWOODMACQUARIE UNI-1994 - 95MACQUARIE UNISTRATHFIELD-1995 - 96AUBURNBEXLEY-1996 - 97PENNANT HILLSWARRINGAH-1997 - 98WARRINGAHBURWOOD-1998 - 99BURWOODHILLS SHIREMACCABI1999 - 00AUBURNBURWOODSYDNEY UNI2000 - 01PENNANT HILLSBURWOODNORTH SYDNEY2001 - 02AUBURNBLACKTOWNMACCABI2002 - 03SOUTH SYDNEYSOUTH SYDNEYBURWOOD2003 - 04BURWOODSOUTH SYDNEYSOUTH SYDNEY2004 - 05BURWOODSOUTH SYDNEYAUBURN				-
1991 - 92WARRINGAHROSEVILLE-1992 - 93WENTWORTHVILLEBAULKHAM HILLS-1993 - 94BURWOODMACQUARIE UNI-1994 - 95MACQUARIE UNISTRATHFIELD-1995 - 96AUBURNBEXLEY-1996 - 97PENNANT HILLSWARRINGAH-1997 - 98WARRINGAHBURWOOD-1998 - 99BURWOODHILLS SHIREMACCABI1999 - 00AUBURNBURWOODSYDNEY UNI2000 - 01PENNANT HILLSBURWOODNORTH SYDNEY2001 - 02AUBURNBLACKTOWNMACCABI2002 - 03SOUTH SYDNEYSOUTH SYDNEYBURWOOD2003 - 04BURWOODSOUTH SYDNEYAUBURN2004 - 05BURWOODSOUTH SYDNEYAUBURN				-
1992 - 93WENTWORTHVILLEBAULKHAM HILLS-1993 - 94BURWOODMACQUARIE UNI-1994 - 95MACQUARIE UNISTRATHFIELD-1995 - 96AUBURNBEXLEY-1996 - 97PENNANT HILLSWARRINGAH-1997 - 98WARRINGAHBURWOOD-1998 - 99BURWOODHILLS SHIREMACCABI1999 - 00AUBURNBURWOODSYDNEY UNI2000 - 01PENNANT HILLSBURWOODNORTH SYDNEY2001 - 02AUBURNBLACKTOWNMACCABI2002 - 03SOUTH SYDNEYSOUTH SYDNEYBURWOOD2003 - 04BURWOODSOUTH SYDNEYAUBURN2004 - 05BURWOODSOUTH SYDNEYAUBURN				-
1993 - 94BURWOODMACQUARIE UNI-1993 - 94BURWOODSTRATHFIELD-1994 - 95MACQUARIE UNISTRATHFIELD-1995 - 96AUBURNBEXLEY-1996 - 97PENNANT HILLSWARRINGAH-1997 - 98WARRINGAHBURWOOD-1998 - 99BURWOODHILLS SHIREMACCABI1999 - 00AUBURNBURWOODSYDNEY UNI2000 - 01PENNANT HILLSBURWOODNORTH SYDNEY2001 - 02AUBURNBLACKTOWNMACCABI2002 - 03SOUTH SYDNEYSOUTH SYDNEYBURWOOD2003 - 04BURWOODSOUTH SYDNEYSOUTH SYDNEY2004 - 05BURWOODSOUTH SYDNEYAUBURN				-
1994 - 95MACQUARIE UNISTRATHFIELD-1995 - 96AUBURNBEXLEY-1996 - 97PENNANT HILLSWARRINGAH-1997 - 98WARRINGAHBURWOOD-1998 - 99BURWOODHILLS SHIREMACCABI1999 - 00AUBURNBURWOODSYDNEY UNI2000 - 01PENNANT HILLSBURWOODNORTH SYDNEY2001 - 02AUBURNBLACKTOWNMACCABI2002 - 03SOUTH SYDNEYSOUTH SYDNEYBURWOOD2003 - 04BURWOODSOUTH SYDNEYSOUTH SYDNEY2004 - 05BURWOODSOUTH SYDNEYAUBURN				-
1995 - 96AUBURNBEXLEY-1996 - 97PENNANT HILLSWARRINGAH-1997 - 98WARRINGAHBURWOOD-1998 - 99BURWOODHILLS SHIREMACCABI1999 - 00AUBURNBURWOODSYDNEY UNI2000 - 01PENNANT HILLSBURWOODNORTH SYDNEY2001 - 02AUBURNBLACKTOWNMACCABI2002 - 03SOUTH SYDNEYSOUTH SYDNEYBURWOOD2003 - 04BURWOODSOUTH SYDNEYAUBURN2004 - 05BURWOODSOUTH SYDNEYAUBURN				-
1996 - 97PENNANT HILLSWARRINGAH-1997 - 98WARRINGAHBURWOOD-1998 - 99BURWOODHILLS SHIREMACCABI1999 - 00AUBURNBURWOODSYDNEY UNI2000 - 01PENNANT HILLSBURWOODNORTH SYDNEY2001 - 02AUBURNBLACKTOWNMACCABI2002 - 03SOUTH SYDNEYSOUTH SYDNEYBURWOOD2003 - 04BURWOODSOUTH SYDNEYSOUTH SYDNEY2004 - 05BURWOODSOUTH SYDNEYAUBURN				-
1997 - 98WARRINGAHBURWOOD-1998 - 99BURWOODHILLS SHIREMACCABI1999 - 00AUBURNBURWOODSYDNEY UNI2000 - 01PENNANT HILLSBURWOODNORTH SYDNEY2001 - 02AUBURNBLACKTOWNMACCABI2002 - 03SOUTH SYDNEYSOUTH SYDNEYBURWOOD2003 - 04BURWOODSOUTH SYDNEYSOUTH SYDNEY2004 - 05BURWOODSOUTH SYDNEYAUBURN				-
1998 - 99BURWOODHILLS SHIREMACCABI1999 - 00AUBURNBURWOODSYDNEY UNI2000 - 01PENNANT HILLSBURWOODNORTH SYDNEY2001 - 02AUBURNBLACKTOWNMACCABI2002 - 03SOUTH SYDNEYSOUTH SYDNEYBURWOOD2003 - 04BURWOODSOUTH SYDNEYSOUTH SYDNEY2004 - 05BURWOODSOUTH SYDNEYAUBURN				_
1999 - 00AUBURNBURWOODSYDNEY UNI2000 - 01PENNANT HILLSBURWOODNORTH SYDNEY2001 - 02AUBURNBLACKTOWNMACCABI2002 - 03SOUTH SYDNEYSOUTH SYDNEYBURWOOD2003 - 04BURWOODSOUTH SYDNEYSOUTH SYDNEY2004 - 05BURWOODSOUTH SYDNEYAUBURN				MACCABL
2000 - 01PENNANT HILLSBURWOODNORTH SYDNEY2001 - 02AUBURNBLACKTOWNMACCABI2002 - 03SOUTH SYDNEYSOUTH SYDNEYBURWOOD2003 - 04BURWOODSOUTH SYDNEYSOUTH SYDNEY2004 - 05BURWOODSOUTH SYDNEYAUBURN				
2001 - 02AUBURNBLACKTOWNMACCABI2002 - 03SOUTH SYDNEYSOUTH SYDNEYBURWOOD2003 - 04BURWOODSOUTH SYDNEYSOUTH SYDNEY2004 - 05BURWOODSOUTH SYDNEYAUBURN				
2002 - 03SOUTH SYDNEYSOUTH SYDNEYBURWOOD2003 - 04BURWOODSOUTH SYDNEYSOUTH SYDNEY2004 - 05BURWOODSOUTH SYDNEYAUBURN				
2003 - 04BURWOODSOUTH SYDNEYSOUTH SYDNEY2004 - 05BURWOODSOUTH SYDNEYAUBURN				
2004 - 05 BURWOOD SOUTH SYDNEY AUBURN				
1973 - 74 ^ AUBURN 3RD GRADE MINUR PREMIERS	1973 - 74 *	AUBURN 3RD GRADE	MINOR PREMIERS	
1981 - 82 * AUBURN 3RD GRADE MINOR PREMIERS	1981 - 82 *	AUBURN 3RD GRADE	MINOR PREMIERS	
1985 - 86 * AUBURN 3RD GRADE MINOR PREMIERS	1985 - 86 *	AUBURN 3RD GRADE	MINOR PREMIERS	
1986 - 87 * AUBURN 3RD GRADE MINOR PREMIERS	1986 - 87 *	AUBURN 3RD GRADE	MINOR PREMIERS	
1988 - 89 * AUBURN 4TH GRADE MINOR PREMIERS	1988 - 89 *	AUBURN 4TH GRADE	MINOR PREMIERS	
2001 - 02 * AUBURN 5TH GRADE MINOR PREMIERS	2001 - 02 *	AUBURN 5TH GRADE	MINOR PREMIERS	
2003 - 04 * AUBURN 3RD GRADE MINOR PREMIERS	2003 - 04 *	AUBURN 3RD GRADE	MINOR PREMIERS	

POSITI	ON ON	FINAL PO	DINTS T	ABLE SIN	ICE INCE	EPTION 1	951 - 52
SEASON	<u>1ST (A)</u>	<u>2ND (B)</u>	<u>3RD (C)</u>	<u>4TH (D)</u>	<u>FRANK G</u>	<u>CLUB</u>	5TH (METRO)
						CHAMPIONSH	· · · ·
1951 - 52	3	-	-	-	-	-	-
1952 - 53	6	-	-	-	-	-	-
	PREMIERS	-	-	-	-	-	-
1954 - 55 1955 - 56	2 3	8 9	-	-	-	-	-
1956 - 57	3*	10	-	-	-	-	-
1957 - 58	2	9	-	-	-	3	-
1958 - 59	4	11	-	-	-	5	-
1959 - 60	3 7	11 9	-	-	-	4 8	-
1960 - 61 1961 - 62		9 7	-	-	-	8	-
	PREMIERS*	-	-	-	-	WINNERS	-
	PREMIERS*	* 4	-	-	-	2	-
1964 - 65	2	7	2	-	-	5	-
1965 - 66 1966 - 67	2 10	6 8	5 6	-	-	3 9	-
1960 - 67	10	о 5	12	-	-	9 10	-
1968 - 69	8	4	11	-	-	8	-
1969 - 70	11	9	9	-	-	11	-
1970 - 71	9	3	11	-	-	6	-
1971 - 72 1972 - 73	4 3	5 7	2 9	-	-	5 6	-
1972 - 73 1973 - 74	3	7	3*	-	-	3	-
1974 - 75	6	9	2	-	-	8	-
1975 - 76	9	6	3	-	-	7	-
1976 - 77	3	9	5	-	-	6	-
1977 - 78 1978 - 79	6	6 2	2	-	-	5 WINNERS	-
1978 - 79	4 3	2	-	-	-	3	-
1980 - 81	2*	8	8	-	-	3	-
1981 - 82	7	3	2*	-	-	5	-
1982 - 83	5	4	5	5	-	5	-
1983 - 84 1984 - 85	4 5	5 3	9 5	5 PREMIERS	-	6 2	-
1985 - 86	3		2*	4	-		-
1986 - 87	13	9	PREMIERS		-	8	-
1987 - 88	11	10	5	4	-	7	-
1988 - 89	12	6	6	3*	-	6	-
1989 - 90 1990 - 91	PREMIERS 5	2 2	4 13	5 4	-	3 6	-
1990 - 91	9	10	10	10	-	8	-
1992 - 93	10	14	14	12	-	11	-
1993 - 94	12	6	9	6	-	10	-
1994 - 95 1995 96	13 15	12 10	12 DDEMIED	16	-	15 10	-
1995 - 96 1996 - 97	15 13	10 15	PREMIERS	5 13 9	-	10 13	-
1997 - 98	10	11	13	14	-	13	-
1998 - 99	11	12	5	9	-	9	NOT AVAILABLE
1999 - 00 2000 - 01	12 12	15 2	PREMIERS	5 56	13 1 *	11 4	NOT AVAILABLE 4
2001 - 02	14	14	PREMIERS		12	11	1*
2002 - 03	2	8	9 1 *	6	4	4	7
2003 - 04 2004 - 05	2 5	9 11	1* 7	6 7	5 3	3 6	7 PREMIERS
2004 - 03					0	U	
	*	Indicates	MINOR P			70.00	
				Grade In 197 petition In 19		779-80	
				petition In 19			
				n club champio		A.	
				•			

CLUB STATISTICS FOR SHIRE GRADES SINCE 1967-68

WIN / LOSS RATIO AGAINST ALL OPPONENTS (GRADES 1 - 4)

OPPONENT GAMES FIRST INNS OUTRIGHT DRAW TIE								
01101(1)	PLAYED	WIN	LOSS	WIN	LOSS			
	50	18	13	1	1	16	1	
BAULKHAM HILLS }} HILLS SHIRE	50 16	18 6	15 5	1	1	10 3	1	
	10 83	0 41	5 21	-	1 3	3 12	0	
BEXLEY }} CANTERBURY-BEXLEY	83 20	41 6	21 5	6 3	3 2	4		
CANTERBURY-BEALEY BLACKTOWN	20 30	о 14	5 13		2	4	0 0	
				1 4				
BURWOOD1503965413254CANTERBURY **106443086162								
EPPING	100	44 63	30 66	o 7	6	10 36	2 1	
LANE COVE	179	03 58	00 38	/ 17	6	30 26	1	
					-			
LINDFIELD	145	60 44	54 20	9	5	16 24	1	
MACQUARIE UNI	119		39 54	6	6	24	0	
PENNANT HILLS	138 125	57 50	54 40	11	2 5	12	2	
ROSEVILLE	125	59 0	40 26	11	5	9	1	
SOUTH SYDNEY }}	51 12	9	26	2	5	9	0	
SOUTHERN DISTRICTS	12	4	2	4	0	2	0	
STRATHFIELD	90 122	39 46	34 52	6	6	5	0	
WARRINGAH	123	46	53	7	1	16	0	
WENTWORTHVILLE }}	105	29 12	42	8	8	18	0	
HOLROYD HILLS *	46	13	15	3	6	9	0	
GEORGES RIVER	12	2	1	5	0	4	0	
UNI NSW **	37	11	15	2	5	4	0	
RYDE **	21	12	2	2	1	4	0	
SUTHERLAND **	7	3	2	1	0	1	0	
CUMBERLAND **	6	1	2	0	2	1	0	
OTHERS **	16	2	6	1	2	5	0	
FOTALS	1832	680	643	126	94	277	12	
SUMMARY :	TOTAL P	LAYED	1832					
	TOTAL W	ON	806	(44.0%)		
	TOTAL L	OST	737	Ì	40.2%)		
	DRAWN / '		289	(15.8%)		
SEMI FINALS AND FI	NALS							
QUARTER FINALS	PLAYED	13	WON	7	LOST	5		
			WINNING	DRAW	0 LO	SING DRA	W 1	
<u>SEMI FINALS</u>	PLAYED	44	WON	18	LOST	22		
			WINNING	DRAW	2 LO	SING DRA	W 3	
FINALS PLAYED 19 WON 5 LOST 8								
WINNING DRAW 3 LOSING DRAW 4								
N.B. A winning / losing draw is determined by a team's position on the competition								
table in the event of a semi or final being drawn or tied.								
** Teams with this syml								
}} Wentworthville changed their name to Holroyd in 1993 - 94.								

AUBURN DISTRICT CRICKET CLUB HONOURS LIST ALL TEAM CAPTAINS SINCE INCEPTON 1951 - 1952

<u>SEASON</u>	<u>1ST GRADE (A)</u>	<u>2ND GRADE (B)</u>	<u>3RD GRADE (C)</u>	<u>4TH GRADE (D)</u>) <u>5TH METRO</u>
1951 - 52	D. PERKINS	-	-	-	-
1952-53	D. PERKINS **	-	-	-	-
1953 - 54	D. PERKINS	-	-	-	-
1954-55	M. PARRY *	J. SKINNER	-	-	-
1955 - 56	G. PARRY	J. UREN	-	-	-
1956 - 57	D. PERKINS	J. UREN	-	-	-
1957-58	D. PERKINS *	C. KERSLAKE	-	-	-
1958 - 59	H. HARRISON	J. LAWTON	-	-	-
1959 - 60	D. PERKINS	J. LAWTON	-	-	-
1960 - 61	G. PARRY	D. WOODWARD	-	-	-
1961-62	G. PARRY **	D. WOODWARD	-	-	-
1962-63	G. PARRY **	D. TRIBOLET	-	-	-
1963-64	G. PARRY **	L. HOWARD	P. JAMES	-	-
1964-65	R. HALL *	K. GRIFFITHS	D. TRIBOLET *	-	-
1965-66	G. PARRY *	D. TRIBOLET	P. BAMBURY	-	-
1966 - 67 1967 - 68	R. HALL	J. SCORGIE	D. TRIBOLET	-	-
1967 - 68 1968 - 69	L. MARKS	D. TRIBOLET	M. McSHANE	-	-
1968 - 69 1969 - 70	L. MARKS L. MARKS	D. TRIBOLET D. TRIBOLET	M. McSHANE M. McSHANE	-	-
1970 - 71	A. RUDGLEY	D. TRIBOLET	M. McSHANE	-	-
1971-72	H. HARRISON	D. TRIBOLET	K. GOUGH *	_	_
1972 - 73	H. HARRISON	D. TRIBOLET	P. MOONEY	_	_
1973 - 74	J. ROSS	B. MOORE	P. MOONEY	-	_
1974-75	J. ROSS	A. RUDGLEY	D. TRIBOLET *	-	-
1975 - 76	R. JOHNSON	P. PERCEY	G. WADE	-	-
1976 - 77	J. FINDLAY	P. PERCEY	D. TRIBOLET	-	-
1977-78	J. FINDLAY	P. PERCEY	D. TRIBOLET *	-	-
1978 - 79	J. FINDLAY	D. TRIBOLET	-	-	-
1979 - 80	J. ROSS	D. TRIBOLET	-	-	-
1980-81	J. ROSS *	D. TRIBOLET	P. FINCH	-	-
1981 - 82	J. ROSS	D. TRIBOLET	P. PERCEY	-	-
1982 - 83	K. COLLINS	D. VEIGAL	D. TRIBOLET	G. WADE	-
1983-84	J. ROSS	D. VEIGAL	P. PERCEY *	W. SHEPHERD	-
1984-85	J. ROSS	A. SMEE	D. TRIBOLET	W. SHEPHERD	** -
1985-86	D. HARVEY	D. NOYES **	W. MARSHALL	W. SHEPHERD	-
1986 - 87	R. WILEY	D. NOYES	W. SHEPHERD **		-
1987 - 88	R. WILEY	T. SUCHY	W. SHEPHERD	P. PERCEY	-
1988 - 89	B. TRIBOLET	T. SUCHY	J. WALSH	S. BLOMFIELD	-
1989-90	T. WOOD **	K. COLLINS *	R. GENTLES	T. LEBRETON	-
1990-91	T. WOOD	J. DAVINO *	G. LANGLEY	W. SHEPHERD	-
1991 - 92	T. WOOD	J. DAVINO D. NOYES	T. SUCHY	S. BLOMFIELD	-
1992 - 93 1993 - 94	M. WOOD M. TROY	C. MASTERSON	T. SUCHY D. OBRIEN	d. O'Brien M. Rouillon	-
1993 - 94 1994 - 95	M. TROY	B. HANSHAW	D. OBRIEN	M. ROUILLON	-
1994 - 95 1995 - 96	M. TROY	N. HOPPER	M. WOOD **	P. BUCHOLTZ	-
1996 - 97	M. WARD	C. DALEY	M. WOOD	J. BELL	_
1997 - 98	M. WARD	M. HOLMES	M. WOOD	J. BELL	_
1998 - 99	M. WARD	M. HOLMES	M. WOOD	J. BELL	S. MADDEN
1999 - 00	R. LOPEZ	M. COTTER	N. HOPPER **	J. BELL	M. ROUILLON
2000 - 01	S. PHILLIPSON	M. COTTER	M. HOLMES *	J. BELL	M. ROUILLON
2001 - 02	S. PHILLIPSON	C. O'NEILL	R. BARBON **	M. ROUILLON	J. AITKEN
2002 - 03	S. PHILLIPSON*	R. LOPEZ	M. COTTER	J. AITKEN	J. FINDLAY
2003 - 04	S. PHILLIPSON	R. LOPEZ	P. COSTIN	J. AITKEN	S. MORTLOCK
2004 - 05	S. PHILLIPSON	R. BARBON	P. COSTIN	J. AITKEN	M. ROUILLON **

Indicates Premiership Team Captain Indicates Runners-up Team Captain * * *

Team Not Entered In 3rd Grade In 1978-79 and 1979-80

N.B.

ADCC AWARD WINNE	ERS 2004 - 05 SEASON
"GEORGE PARRY" PLAYER OF THE YE	CAR: M. COLLISON
BATTING AGGREGATE :	M. COLLISON
BATTING AVERAGE :	M. COLLISON
Min 250 runs and 9 inn. BOWLING AGGREGATE :	D. WOOD
BOWLING AVERAGE :	D. WOOD M. SHIELDS
Min 20 wickets $+ 6$ matches	
<u>'LINDSAY REES' FIELDING AWARD :</u>	B. TRELOAR J. NOVOSEL
BEST U/21 PLAYER AWARD :	
FRANK GREY PLAYER OF THE SERIES :	B. DONALDSON
BEST SLOW BOWLER AWARD:	D. WOOD
INDIVIDUAL GRADES TEAM AWA	RDS
<u>1ST GRADE :</u>	<u>4TH GRADE :</u>
2ND GRADE :	<u>5TH GRADE :</u>

<u>**3RD GRADE :**</u>

BATTING DETAILS

Minimum 8 Innings and 250 Runs

NAME	ТОТ	1ST	2ND	3RD	4TH	5TH	INN	NO	HS	AVE	СТСН	мтсн
M. COLLISON	617	617	_	_	_	-	17	2	160	41.13	34	14
C. WATSON	543	543	-	-	-	-	17	3	97	38.79	5	14
B. COLLISON	511	511	-	_	-	-	15	-	99	34.07	2	12
S. FREEBURN	402	35	213	154	-	-	14	4	69	40.20	25	14
D. WOOD	378	-	-	5		373	11	1	75	37.80	4	11
B. DONALDSON	355	355	-	-	-	-	12	1	87	32.27	6	12
R. ANANDAPPA	350	-	-	106	244	-	11	2	187	38.89	6	11
M. SHAW	329	-	-	93	236	-	10		91	32.90	4	11
R. HASSAIN	323	-	-	305	13	5	13	2	87	29.36	2	14
A. VELLA(Aaron)	321	-	-	-	1	320	11	1	54	32.10	13	13
M. ROUILLON	314	-	-	-	-	314	10	1	100*	34.89	5	11
D. BETTIOL	306	-	234	72	-	-	10	1	72	34.00	2	9
J. BELL	302	-	-	8	294	-	10		93	30.20	5	10
R. LENARD	295	-	-	-	85	210	12	4	102*	36.88	2	14
C. WILDMAN	289	42	247	-	-	-	12	1	64	26.27	13	12
J. NOVOSEL	269	-	85	184	-	-	11	2	65	29.89	5	11
M. TRELOAR	254	-	168	86	-	-	14	1	78	19.54	2	12
C. NOVOSEL	250	-	-	10	240	-	10	2	50	31.25	9	11

BOWLING DETAILS

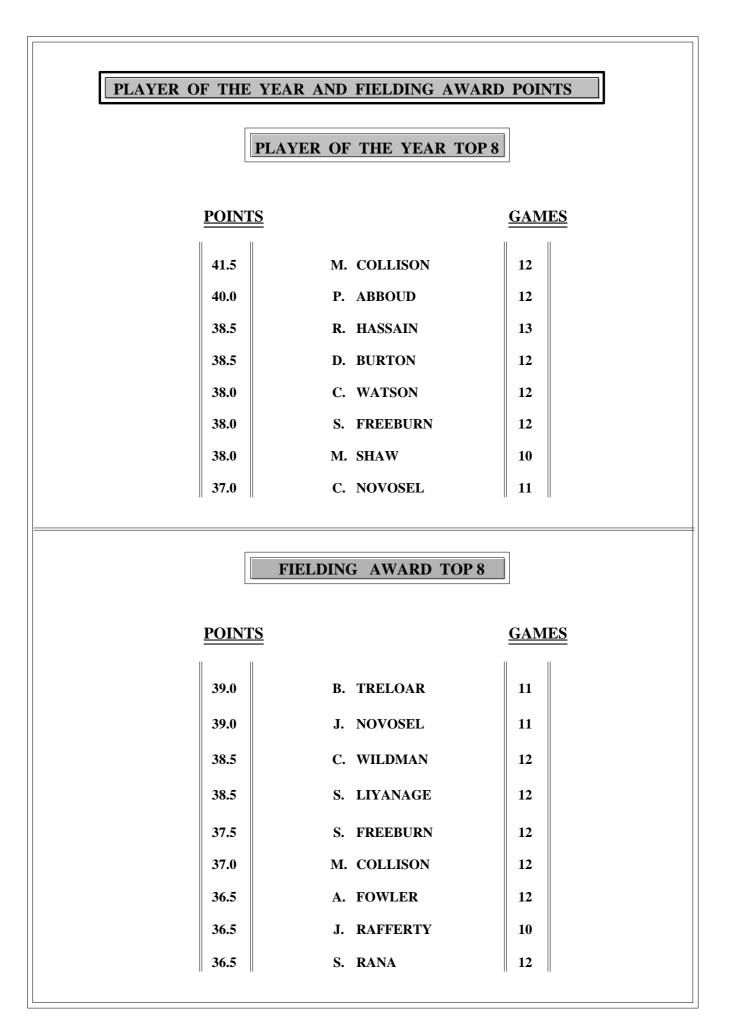
NAME	ТОТ	1ST	2ND	3RD	4TH	5TH	0	Μ	RUN	AVE	BEST	мтсн
D. WOOD	34	-	-	1	2	31	155.0	21	492	14.47	6/36	11
D. BURTON	29	-	5	24	-	-	167.1	35	462	15.93	5/11	12
C. WATSON	27	27	-	-	-	-	127.0	29	363	13.44	5/51	14
P. ABBOUD	27	-	-	-	27	-	233.7	55	616	22.81	5/76	12
J. DOWLING	26	26	-	-	-	-	123.0	13	448	17.23	3/24	12
M. SHIELDS	25	25	-	-	-	-	116.0	28	262	10.48	5/25	9
P. COSTIN	25	-	-	14	-	11	115.0	31	293	11.72	5/21	10
S. PHILIPSON	23	23	-	-	-	-	127.1	30	357	15.52	4/28	14
K. BARRETT	23	-	-	2	21	-	112.0	36	422	18.35	5/54	10
P. SULLIVAN	23	23	-	-	-	-	199.1	49	487	21.17	3/23	13
R. BARBON	21	-	21	-	-	-	119.0	20	377	17.95	4/33	12
J. JINDRA	20	-	-	-	-	20	111.3	17	335	16.75	4/34	10

TROPH	IY AWARD	WINNERS SIN	CE 1970 - 71	SEASON
	BATTING	BATTING	BOWLING	BOWLING
	AGGREGATE	AVERAGE	AGGREGATE	AVERAGE
1970 - 71	R. JOHNSON	R. JOHNSON	R. JOHNSON	R. JOHNSON
1971 - 72	J. KHALIFEH	J. KHALIFEH	F. MOLSKI	K. GOUGH
1972 - 73	T. SUCHY	P. PERCEY	A. RUDGELEY	D. GILLARD
1973 - 74	T. SUCHY	T. SUCHY	D. GILLARD	A. SMEE
1974 - 75	M. BOWEN	W. SHEPHERD	D. GILLARD	G. SIMMONS
1974 - 75 1975 - 76	T. SUCHY	T. SUCHY	R. JOHNSON	R. JOHNSON
1975 - 70 1976 - 77	D. STANFORD	D. STANFORD	D. HARVEY	D. HARVEY
1977 - 78	R. JOHNSON	R. GENTLES	R. JOHNSON	K. GOUGH
1978 - 79	G.KENNY	G.KENNY	I. JOHNSON	B. TRIBOLET
1979 - 80	D. WRIGHT	T. ROSS	I. JOHNSON	I. JOHNSON
1980 - 81	R. GENTLES	R. GENTLES	D. HARVEY	R. JOHNSON
1981 - 82	M. TERREIRO	R. GENTLES	G. WADE	C. SPENCE
			D. ROLL	
1982 - 83	G. KENNY	G. WADE	B. COUPAR	B. COUPAR
1983 - 84	M. COTTER	T. BYRNES	J. MOLONEY	I. JOHNSON
1984 - 85	T. ROSS	T. ROSS	D. ROLL	D. ROLL
1985 - 86	W. MARSHALL	W. MARSHALL	D. HARVEY	R. JOHNSON
1986 - 87	T. BYRNES	W. MARSHALL	R. JOHNSON	R. JOHNSON
1987 - 88	G. RYAN	G. RYAN	R. JOHNSON	R. JOHNSON
1988 - 89	S. BLOMFIELD	S. BLOMFIELD	A. JULIEN	A. JULIEN
1989 - 90	N. YOUNIS	K. COLLINS	A. DOWNTON	G. KASSIS
1990 - 91	K. COLLINS	K. COLLINS	T. WOOD	T. WOOD
1991 - 92	S.ABERCROMBIE	S.ABERCROMBIE	T. WOOD	T. WOOD
1992 - 93	M. WOOD	G. LANGLEY	D. O'BRIEN	J. COOK
1993 - 94	S.ABERCROMBIE	T. OWENS	G. MITCHELL	B. STONE
1,,,,,,,,,,,,,,,,,,,,,,,,,,,,,,,,,,,,,,	Saliblication		B. STONE	
1994 - 95	J. BELL	T. OWENS	M. MITCHELL	M. BENSEMANN
1995 - 96	A. LAWSON	A. LAWSON	M. McDERMOTT	M. MITCHELL
1996 - 97	P. WATKINS	S. PERKS	J. DOWLING	J. DOWLING
1997 - 98	C. DALEY	K. COLLINS	M. WOOD	M. WOOD
1998 - 99	R. LOPEZ	R. LOPEZ	M. McDERMOTT	C. O'NEILL
1999 - 00	S. ATTARD	F. NEWMAN	M. McDERMOTT	J. IVASTINOVIC
2000 - 01	N. RUGLESS	R. BARBON	M. McDERMOTT	M. POTTER
2001 - 02	D. ARTHUR	C. O'NEILL	M. MITCHELL	C. DALEY
2002 - 03 2003 - 04 2004 - 05	C. WATSON C. WATSON M. COLLISON	C. WATSON T. ROSS M. COLLISON	P. SULLIVAN P. SULLIVAN D. WOOD	P. SULLIVAN K. WICKS M. SHIELDS

Qualifications to win the above trophies are :

BATTING AVERAGE / AGGREGATE : BOWLING AVERAGE / AGGREGATE :

8 Innings & 250 Runs 20 Wickets & 6 Matches



	PREVIOUS CLU	B AWARD	WINNERS
GEORG	E PARRY PLAYER OF THE	YEAR AWARD	(Established 1963)
1963 - 64	N. MATTHEWS	1985 - 86	W. MARSHALL
1964 - 65	R. HALL	1985 - 80	W. MARSHALL W. MARSHALL
1965 - 66	G. PARRY	1987 - 88	G. KASSIS
1966 - 67	K. WILLIAMS	1,01,00	M. COTTER
1967 - 68	T. SUCHY	1988 - 89	T. BURTON
1968 - 69	A. RUDGELEY	1989 - 90	G. KASSIS
1969 - 70	L.WEBSTER	1990 - 91	T. WOOD
1970 - 71	R. JOHNSON	1991 - 92	T. WOOD
1971 - 72	F. MOLSKI	1992 - 93	M. WOOD
1972 - 73	R. JOHNSON	1993 - 94	G. MITCHELL
1973 - 74	F. MOLSKI	1994 - 95	M. BENSEMANN
1974 - 75 1975 - 76	A. SMEE	1995 - 96	M. McDERMOTT
1975 - 76 1976 - 77	R. JOHNSON I. JOHNSON	1996 - 97	J. DOWLING K. WICKS
1977 - 78	R. JOHNSON	1997 - 98	J. DOWLING
1978 - 79	I. JOHNSON	1998 - 99	R. LOPEZ
1979 - 80	I. JOHNSON	1999 - 00	S. ATTARD
1980 - 81	D. HARVEY	2000 - 01	R. BARBON
1981 - 82	G. WADE	2001 - 02	D. ARTHUR
1982 - 83	B. TRIBOLET	2002 - 03	P. SULLIVAN
1983 - 84	P. McDERMID	2003 - 04	P. SULLIVAN
1984 - 85	B. COUPAR		C. WATSON
	W. SHEPHERD	2004 - 05	M. COLLISON
THE L	INDSAY REES FIELDING	AWARD (Established 1970)
1970 - 71	P. MOONEY	1986 - 87	D. GAY
1970 - 71	D. TRIBOLET	1987 - 88	V. ZUBAK
1972 - 73	J. ROSS	1988 - 89	D. DIAS
1973 - 74	J. FINDLAY	1,00 0)	J. MAGUIRE
1974 - 75	T. SUCHY	1989 - 90	D. SCLAVOS
1975 - 76	P. JACKYMIN	1990 - 91	T. ROSS
	D. STANFORD	1991 - 92	B. TARLINTON
1976 - 77	J. FINDLAY	1992 - 93	C. WILKINSON
	L. REES	1993 - 94	M. PURDON
	A. SMEE	1994 - 95	J. CLARK
1977 - 78	D. TRIBOLET	1995 - 96	C. CLUNAS
1978 - 79	J. FINDLAY	1996 - 97	B. TARLINTON
1979 - 80	P. PERCEY A. SMEE	1997 - 98 1998 - 99	S. MOBBS / D. DIAS A. LOVERIDGE
1980 - 81	I. JOHNSON	1998 - 99 1999 - 00	A. LOVERIDGE N. GEALE
1700 - 01	L. REES	2000 - 01	N. GEALE N. GEALE
1981 - 82	K. FARLEY	2000 - 01	B. TRELOAR
1982 - 83	K. FARLEY	2002 - 03	B. TRELOAR
1983 - 84	J. ROSS	2003 - 04	J. WEILEY
1984 - 85	G. BIRD	2004 - 05	B. TRELOAR
1985 - 86	J. MITRI		J. NOVOSEL
	PRESIDENT'S TRO	DPHV	
1979 - 80	A. SMEE	1992 - 93	M. WOOD
1980 - 81	I. JOHNSON	1993 - 94	R. HADLEY
1981 - 82	A. SMEE	1994 - 95 1995 - 96	T. SUCHY
1982 - 83 1983 - 84	A. SMEE K. COLLINS	1995 - 96 1996 - 97	P. BUCHOLTZ M. WOOD
1985 - 84 1984 - 85	K. COLLINS K. COLLINS	1990 - 97 1997 - 98	T. WARD
1985 - 86	J. ROSS	1998 - 99	M. POTTER
1986 - 87	W. MARSHALL	1999 - 00	M. POTTER
1987 - 88	K. COLLINS	2000 - 01	P. ABBOUD
1988 - 89	S. BLOMFIELD	2001 - 02	N. NOVOSEL & C. TRELOAR
1989 - 90	R. HADLEY	2002 - 03	N. NOVOSEL
1990 - 91	V. CONNOR	2003 - 04	N. NOVOSEL
1991 - 92	M. WOOD	2004 - 05	
	<u>THE BEST SPIN BO</u>		
1983 - 84	K. FARLEY (21 Wkts)	1995 - 96	S. ROY (39 Wkts)
1984 - 85	B. KINSELLA (24 Wkts)		{ M. WOOD (22 Wkts)
1985 - 86	L. PENDREIGH (30 Wkts	/	{ D. BETTIOL (22 Wkts)
1986 - 87	J. WALSH (29 Wkts)	1997 - 98	M. WOOD (42 Wkts)
1987 - 88	B. DAVINO (32 Wkts)	1998 - 99	R. LOPEZ (29 Wkts)
1988 - 89	T. WOOD (25 Wkts)	1999 - 00 2000 - 01	S. FREEBURN (29 Wkts)
1989 - 90 1990 - 91	A. DOWNTON (35 Wkts) T. WOOD (69 Wkts)	2000 - 01	{ D. WOOD (21 Wkts) { B. STONE (21 Wkts)
1990 - 91 1991 - 92	T. WOOD (69 WKts) T. WOOD (37 Wkts)	2001 - 02	{ B. STONE (21 WKts) C. DALEY (35 Wkts)
1991 - 92 1992 - 93	B. STONE (19 Wkts)	2001 - 02 2002 - 03	C. WATSON (27 Wkts)
1993 - 94	B. STONE (17 WKB) B. STONE (27 Wkb)	2002 - 03	A. BAKER (27 Wkts)
1994 - 95	M.BENSEMANN (20 Wkt		D. WOOD (34 Wkts)
-	×		· · · · · · · · · · · · · · · · · · ·

SPECIAL MEDALLION ACHIEVEMENT AWARDS FOR 2004 - 05

Achievement awards are earned by players who attain the following milestones in their career with Auburn District Cricket Club :

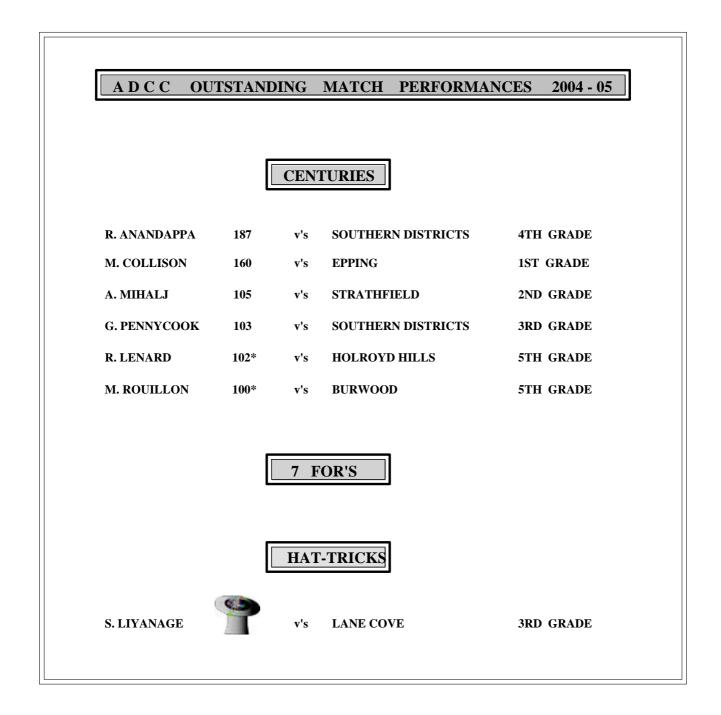
BRONZE MEDALLION	50 matches or 100 wickets or 1000 runs
SILVER MEDALLION	100 matches or 200 wickets or 2000 runs
GOLD MEDALLION	150 matches or 300 wickets or 3000 runs

The committee can provide a further award for any advancement beyond the gold medallion. For example : 200, 250, 350 matches, or 4000, 5000, 6000 runs, or 400, 500, 600 wickets.

Whenever an "ADVANCED ACHIEVEMENT" is reached it is listed in this section of the Annual Report each season. The Committee in office prior to the AGM decides on the recipients, if any, for this award.

The Following Players Achieved These Milestones During The 2004 - 05 Season:

J. DOWLING	SILVER MEDALLION	100 MATCHES
P. COSTIN	SILVER MEDALLION	2000 RUNS
S. FREEBURN	SILVER MEDALLION	2000 RUNS
C. WATSON	SILVER MEDALLION	2000 RUNS
M. TRELOAR	BRONZE MEDALLION	50 MATCHES
S. LIYANAGE	BRONZE MEDALLION	50 MATCHES
B. FRANKSON	BRONZE MEDALLION	50 MATCHES
A. BAKER	BRONZE MEDALLION	50 MATCHES
C. WATSON	BRONZE MEDALLION	50 MATCHES
P. COSTIN	BRONZE MEDALLION	100 WICKETS
D. BURTON	BRONZE MEDALLION	1000 RUNS
C. NOVOSEL	BRONZE MEDALLION	1000 RUNS
M. COLLISON	BRONZE MEDALLION	1000 RUNS
M. TRELOAR	BRONZE MEDALLION	1000 RUNS



1ST GRADE TEAM SCORES AND RESULTS 2004 - 05

ROUND	<u>OPPONENT</u>	<u>SCORES</u>		RESULT
1	LANE COVE	AUBURN LANE COVE	10/239 5/26	DRAW
2	MACQUARIE UNI	AUBURN MACQUARIE UNI	6/338 dec 10/188 & 6/146	Won First Innings
3	HOLROYD HILLS	AUBURN HOLROYD HILLS	-	WASH OUT
4	PENNANT HILLS	AUBURN PENNANT HILLS	10/210 10/227	Lost First Innings
5	BURWOOD	AUBURN BURWOOD	10/265 7/326	Lost First Innings
6	EPPING	AUBURN EPPING	8/376 dec 10/233	Won First Innings
7	SOUTHERN DISTRICT	S AUBURN SOUTHERN DISTRICTS	9/228 dec 10/99 & 6/50	Won First Innings
8	WARRINGAH	AUBURN WARRINGAH	10/104 5/107	Lost First Innings
9	ROSEVILLE	AUBURN ROSEVILLE	8/158 dec & 1/43 10/92 & 10/105	Won Outright
10	LINDFIELD	AUBURN LINDFIELD	10/345 10/208	Won First Innings
11	SOUTH SYDNEY	AUBURN SOUTH SYDNEY	10/161 & 10/180 10/91 & 2/7	Won First Innings
12	STRATHFIELD	AUBURN STRATHFIELD	10/157 9/257 dec	Lost First Innings
13	HOLROYD HILLS	AUBURN HOLROYD HILLS	4/107 10/105	Won First Innings
QUARTER FINAL	SOUTH SYDNEY	AUBURN SOUTH SYDNEY	10/89 & N/A 10/133 & 10/66	Won Outright
SEMI FINAL	PENNANT HILLS	AUBURN PENNANT HILLS	10/285 10/288	Lost First Innings

FIRST GRADE CAPTAIN'S REPORT

On behalf of all members of our 1st Grade team I would like to congratulate Marc Rouillon's 5th Grade on winning the Premiership. A fantastic effort which we are all proud of & most importantly featuring some young players whom I am sure will be the Eagle stars of the future.

At the beginning of the season 1st Grade set ourselves two main objectives :

- 1. qualify for the semi-finals
- 2. play & win the final

The records will show that we were successful in achieving our first objective & fell painfully short of the second. Over the past three seasons we have consistently placed ourselves in the top few of the 1^{st} Grade competition through the combination of personal performance & most importantly a wonderful team/club spirit.

It is fair to say that whilst we did not have our usual start to the season with a couple of 'rusty' performances coupled with wet weather finishing off some great chances of victory, we still displayed some great cricket. Comprehensive victories were recorded over Macquarie Uni by 150 runs, Epping by 140 runs, Southern Districts (nearly outright in one day), Roseville outright by nine wickets, Lindfield by 137 runs & Holroyd-Hills by 6 wickets in a one dayer .

Perhaps the best example of our tremendous team spirit was seen in our Quarter Final outright victory over South Sydney after trailing on first innings – one of those matches that will stay with you as a player forever.

During this season 17 players took the field as part of our 1st XI, each & every one of these guys played their part in the success we achieved. We welcomed some new members to our club, Brett Collison (509 runs@ 33.93) whose power & aggression gave a new dimension to the top of our order & Mick Shields (25 wickets @ just over 10 & 236 runs) who did not start till round 7 but returned some wonderful performances with both ball & bat. Our batting was led by Mark Collision (617 runs @ 41.13), Cam Watson (543 @ 38.78 runs), Brett Collison & Ben Donaldson (355 @ 32.27). The bowling honours were well spread with Cam Watson returning the most wickets (27) followed by Jason Dowling (26), Mick Shields (25) & Paul Sullivan (23). In the field Ben Treloar was again outstanding & behind the stumps Mark Collision completed 31 catches & 3 stumpings.

We are all very lucky to play at such wonderful facilities, with the best support base in the competition. 1st Grade would like to acknowledge the contributions & support of the following :

- * All sponsors
- * The Auburn Council
- * Our team of groundsmen Graham/Brian/Glen
- * Our families
- * All supporters & helpers
- * John Aitken inspirational (particularly during finals)
- * Peter Abboud always helping, always giving unselfishly & a greta 12th man in the finals
- * Ned Novosel (& his kitchen) a true club man in every sense !

* Our fantastic Committee – A club is only as good as it's 'front office' & we are lucky to be administered by the best .To Peter , Mick & their team we appreciate you all.

I am proud to Captain the 1st XI of a such a great club filled with quality people & equally proud to lead such a tremendous group of guys.

In closing it seems that some valued Eagles are looking at taking a break & stepping down from familiar roles. Whilst I could write a volume on each person, I would like to take this opportunity to recognise & thank these men for their efforts – to Kevin Wicks , Jason Dowling , Peter Philipson & Cliff Treloar you have all made significant contributions in making Auburn DCC such a respected & successful club – please don't stay away too long !

Scott Philipson

Captain

FIRST GRADE PLAYERS

Brett Collison

The BIG little brother of Mark . The 'Fridge' played a significant role at the top of the order compiling 509 runs , finishing 3^{rd} on our run scoring list . Pure power devastated some attacks this season with a top score of 99 , four scores over 50 with one in the 90's & two in the 80's . Looking to convert these to 3 figures next season & some more time with the ball in hand.

Cameron Watson

A tremendous all round season from Cam, leading the wickets taken & 2^{nd} most runs scored. A top score of 97 & 5/51 v Lindfield, but most pleasingly Womble led from the front opening our innings with the bat in the final series top scoring in both matches !

Michael Shields

Mick finally succumbed to JD & joined our team in rd 7 & instantly showed his class with 55 & 3 wkts . From that first game Micka stood up & led by example with skill & determination. His return of 25 wkts at a competition best av of 10.48 coupled with 236 runs in just over half a season shows what a force Mick will be next year.

Mark Collison

In last season's report I commented that we needed a bigger season from Mark , with him converting more starts. Well a return of 617 runs @ 41.13 & a highest score of 160 added with scores of 49,94,48,44 & 53 showed his true potential. Collo was our leading bat with both highest aggregate & average , as well as snaring 34 dismissals behind the stumps. A wonderful effort culminating in being awarded the George Parry Player of the Year.

Ben Donaldson

Rowdy compiled over 350 runs this season with a high of 87 in rd 2 followed by scores of 75, 54 & 57 in the semi . One of the few young players who can individually turn a game with both bat & ball . I still believe we are yet to see the best of Dono & look forward to a big 500 run / 25 wkt return next season .

Chris O'Neill

It was great to see Chris return home this year where he played half the season in firsts. He unselfishly put his hand up to bat where ever needed, which mostly meant at opener or 3. Whilst we didn't see the big scores this season Slug's performances with the bat featured double figure in 5 of his 7 innings & through his determination at the crease often gave us a launching pad for

our innings. With a little luck & shot selection the bigger scores are sure to follow next season. Unlucky to miss the fielding award !

Ben Treloar

After checking out the grade scene Benny returned to the Eagles & played all but 2 matches in the top grade. Although not returning the figures expected, I have no doubt Chook can deliver & become an integral member of our firsts for years to come. Next season is the time to take the next step, set your goals, apply yourself & enjoy the rewards. Inspirational in the field.

Kevin Wicks

This season Kev scored 247 runs & claimed 13 wkts. In rd 3 nearly won the match on his own with 93 not out, a wonderful effort. Always gave 100% with his full support to all team mates & a major contributor to our unique team spirit. May be taking a break next season (if we can't talk him out of it). Mate, you should be proud of your achievements & the impact you have had on our team & club. I am proud to have you as a team mate & a friend.

Jason Dowling

JD was pipped for the bowling aggregate by 1 & always gave a whole hearted effort with the pill. Returned with wickets on nearly every outing with a best of 3-24. The big fella was outstanding in our quarter final victory ripping through South's middle order in typical Poochie fashion. Another possible omission from next season's line up, it won't be the same without the trademark front foot defence & that menacing follow through . Jase you are also a great team mate , who has been integral in our rise – a true Eagle & true friend.

Paul Sullivan

For the third consecutive season Sull was right amongst the top fast bowlers in the comp . While not recording a big haul, Paul consistently broke through with a best of 3- 23 & a total of 23 wkts. Always giving maximum effort , the Grey Fox led by example & will be primed for a successful 05/06.

The Supporting Cast The following players all played their part in our success this past season:

Brett Davison - played 4 games , 127 runs @ 63.5 but lent support whenever in Sydney- what could have been .

Gavin Chapman – in recent seasons an integral member of the 1^{st} 's played the first half of the season until injury & golf took over.

Craig Wildman – a popular member of the team who played 5 matches a always gave 100%. Showed his ability with 33 n/o v Macquarie Uni

Sean Freeburn – took an opportunity to play in rd 12 & scored an entertaining 30 against the eventual Premiers & stayed through the finals campaign & gave his all. Should benefit from the experience.

Chris Boyd – Arrived at the club mid season & played 2 matches in 1^{st} 's. Whilst not returning the figures he is used too, proved he is a good guy to have in the team & will be looking up the ante next season.

Iain Cowan – only played one match but highly rated with a future in the top grade not far away.

FIRST GRADE AVERAGES

2004 - 05

<u>BATTING</u>

	NAME	RUNS	INNS	NO	<u>50</u>	<u>100</u>	HS	CTCH	<u>ST</u>	AVE	MTCH
 M.	COLLISON	617	17	2	2	1	160	31	3	41.13	14
C.	WATSON	543	17	3	3	0	97	5		38.79	14
B.	COLLISON	511	15	0	4	0	99	2		34.07	12
В.	DONALDSON	355	12	1	4	0	87	6		32.27	12
K.	WICKS	247	15	4	1	0	93 x	2		22.45	13
М.	SHIELDS	236	11	1	1	0	55	5		23.60	9
В.	DAVISON	127	4	2	1	0	82 x	0		63.50	4
В.	TRELOAR	107	12	0	0	0	27	11		8.92	12
C.	O'NEILL	89	7	0	0	0	19	3		12.71	7
Р.	SULLIVAN	87	12	3	0	0	26	4		9.67	13
G.	CHAPMAN	85	7	0	0	0	29	5		12.14	7
S.	PHILIPSON	81	11	3	0	0	19 x	2		10.13	14
C.	WILDMAN	42	5	1	0	0	33 x	6		10.50	5
S.	FREEBURN	35	3	0	0	0	30	3		11.67	4
J.	DOWLING	24	11	4	0	0	10	0		3.43	12
I.	COWAN	9	1	0	0	0	9	1		9.00	1
C.	BOYD	7	3	0	0	0	4	0		2.33	2

							• • • • •	~ =	1	
	FIRST	GRAD	E A	VER	RAGES		2004	- 05		
	BOWLING									
	<u>NAME</u>	<u>WICK</u>	<u>0</u>	M	RUN	BEST	5FOR	AVE	MTCH	
C.	WATSON	27	127	29	363	5/51	1	13.44	14	
J.	DOWLING	26	123	13	448	3/24		17.23	12	
М.	SHIELDS	25	116	28	262	5/25	1	10.48	9	
s.	PHILIPSON	23	127.1	30	357	4/28		15.52	14	
P.	SULLIVAN	23	199.1	49	487	3/23		21.17	13	
К.	WICKS	13	95	16	329	3/67		25.31	13	
В.	TRELOAR	8	35.1	8	130	4/59		16.25	12	
В.	DONALDSON	5	23	8	52	2/4		10.40	12	
B.	COLLISON	5	51	11	147	2/18		29.40	12	
C.	WILDMAN	0	2	0	13	0/13		-	5	
C.	O'NEILL	0	1	0	13	0/13		-	7	

1ST GRADE OUTSTANDING PERFORMANCES 2004-05

BATTING

M. COLLISON	160	V'S	EPPING	C. WATSON	52	V'S	EPPING
M. COLLISON	94	V'S	MACQUARIE UNI	K. WICKS	93*	V'S	PENNANT HILLS
M. COLLISON	53	V'S	LINDFIELD	B. DONALDSON	87	V'S	MACQUARIE UNI
B. COLLISON	99	V'S	BURWOOD	B. DONALDSON	75	V'S	LINDFIELD
B. COLLISON	87	V'S	SOUTH SYDNEY	B. DONALDSON	57	V'S	PENNANT HILLS
B. COLLISON	84	V'S	MACQUARIE UNI	B. DONALDSON	54	V'S	SOUTH SYDNEY
B. COLLISON	66	V'S	LANE COVE	B. DAVISON	82*	V'S	EPPING
C. WATSON	97	V'S	LINDFIELD	M. SHIELDS	55	V'S	SOUTHERN DIST.
C. WATSON	83	V'S	PENNANT HILLS				

BOWLING

C. WATSON	5 / 21	V'S	LINDFIELD				
C. WATSON	4 / 33	V'S	SOUTH SYDNEY	S. PHILIPSON	4 / 28	V'S	PENNANT HILLS
M. SHIELDS	5 / 25	V'S	ROSEVILLE	B. TRELOAR	4 / 59	V'S	BURWOOD
M. SHIELDS	4 / 27	V'S	SOUTH SYDNEY				

IST GRADE 50+ PARTNERSHIPS 2004-05

		_	
199	M. COLLISON / B. DAVISON / P. SULLIVA	5TH	v's EPPING
150	M. COLLISON & B. DONALDSON	5TH	v's MACQUARIE UNI
104	C. WATSON & M. SHIELD	2ND	v's PENNANT HILLS
97	C. WATSON & M. COLLISON	4TH	v's EPPING
83	C. WATSON & B. DONALDSON	5TH	v's SOUTH SYDNEY
80	B. DONALDSON & SB. TRELOAR	6TH	v's PENNANT HILLS
79	C. WATSON & M. SHIELDS	3RD	v's LINDFIELD
78	B. COLLISON & C. WATSON	3RD	v's BURWOOD
74	C. WATSON & M. COLLISON	4TH	v's LINDFIELD
70	B. COLLISON & C. WATSON	1ST	v's PENNANT HILLS
67	C. WATSON & M. COLLISON	4TH	v's SOUTH SYDNEY
67	B. DONALDSON & S. PHILIPSON	9TH	v's LINDFIELD
66	B. COLLISON & C. WATSON	1ST	v's LINDFIELD
62	M. SHIELDS & K. WICKS	7 TH	v's SOUTHERN DISTRICTS
58	M. SHIELDS & S. PHILIPSON	8TH	v's ROSEVILLE
57	C. WATSON & B. COLLISON	1ST	v's LANE COVE
57	G. CHAPMAN & B. COLLISON	3RD	v's MACQUARIE UNI
55	C. WATSON & M. COLLISON	4TH	v's SOUTHERN DISTRICTS
55	C. O'NEILL & M. COLLISON	4TH	v's LANE COVE
53	C. O'NEILL & B. COLLISON	2ND	v's MACQUARIE UNI
52	B. COLLISON & M. SHIELDS	3RD	v's SOUTH SYDNEY
52	B. COLLISON & B. DONALDSON	5 TH	v's SOUTH SYDNEY

					-
	1ST GRA	DE STATISTIC	S FRO	OM 1951 - 52	
<u>CENTUI</u>	RIES IN 1ST GR	ADE: (55)			_
	G. PARRY	6 T. BRISCOE	1	D. STANFORD	1
	D. PERKINS	5 L. HOWARD	1	S. ABERCROMBIE	1
	R. HALL	4 B. RAE	1	T. OWENS	1
	T. SUCHY	3 M. COTTER	1	M. TROY	1
	G. KASSIS	3 K. FARLEY	1	G. SMALL	1
	C. WATSON	4 D. CORBETT	1	R. LOPEZ	1
	T. ROSS	2 R. CASSELL	1	G. DIMERY	1
	N. MATTHEWS	2 M. PARRY	1	R. YOUNAN	1
	M. COLLISON	3 P. WOOD	1	D. ALDERTON	1
	L. MARKS	1 W. BALFOUR	1	B. DONALDSON	1
	K. LEE	1 M. BOWEN	1		
MOST F	RUNS IN A SEAS	SON :	794	C. WATSON	2002 - 03
MOST V	WICKETS IN A	<u>SEASON :</u>	69	T. WOOD	1990 - 91
<u>BEST B</u>	ATTING AVERA	<u>GE :</u>	56.4	G. PARRY	1959 - 60
BEST B	OWLING AVERA	<u>AGE :</u>	7.0	M. BLACK	1955 - 56
MOST C	CATCHES IN A	<u>SEASON :</u>	34	M. COLLISON (Wkt-I	KF 2002 - 03
			23	D. HARVEY (Fielder)	1983 - 84
MOST I	DISMISSALS IN	A SEASON :	38	M. COLLISON (Wkt-I (34 ct, 4 st)	KF 2002 - 03
HIGHES	T INDIVIDUAL	SCORE :	201*	C. WATSON	2002 - 03
MOST V	VICKETS IN AN	I INNINGS :	9/40	G. PARRY	1956 - 57
		TEAM SCORE	S		
HIGHEST :	FOR:4AGAINST:8		GEORGE OLROYI	CS RIVER)	2002 - 03 1996 - 97
LOWEST :			TWORTI WOOD (1983 - 84 1961 - 62
	BEST PARTN	NERSHIP FOR E	ACH V	VICKET	
WKT SCORE	PARTNERSHIP			<u>OPPONENT</u>	<u>SEASON</u>
1 ST 170**		OOD / B.TARLINTON		BEXLEY	1994 - 95
1 ST 153 2ND 181	G. PARRY G. KASSIS	& D. PERKINS & C.WHITE		ROSEVILLE STRATHFIELD	1953 - 54 1989 - 90
3RD 229	G. PARRY	& C.WHITE & B. RAE		LANE COVE	1989 - 90 1959 - 60
4TH 182	C. WATSON	& M. COLLISON		GEORGES RIVER	2002 - 03
5TH 199 6TH 179	M.COLLISON/B. DA G. PARRY	AVISON/P. SULLIVAN & W. BALFOUR		EPPING RYDE	2004 - 05 1957 - 58
7TH 160	G. PAKKY B. DONALDSON			PENNANT HILLS	1957 - 58 2003 - 04
8TH 141	R. HALL	& C. SMITHERS	v's	SUTHERLAND	1962 - 63
9TH 98 10TH 125	R. HALL M. WARD	& L. HOWARD & M. KOSZEK		CANTERBURY STRATHFIELD	1964 - 65 1996 - 97
101H 125					1770 • 7/
**	w. wood retire	ed hurt and 1st wicket	tell at 170	1	

1ST GRADE MATCH STATISTICS SINCE 1967 - 68 WIN / LOSS RATIO AGAINST ALL OPPONENTS

AULKHAM HILLS }} ULLS SHIRE EXLEY }} CANTERBURY-BEXLEY LACKTOWN	PLAYED 13 4 31 5	WIN 5 2	LOSS 4	WIN 0	LOSS		
IILLS SHIRE EXLEY }} ANTERBURY-BEXLEY	4 31	2		Δ			
IILLS SHIRE EXLEY }} ANTERBURY-BEXLEY	4 31	2		U	0	4	0
ANTERBURY-BEXLEY		20	1	Ő	ů 0	1	Õ
ANTERBURY-BEXLEY	5	20	7	0	0	4	0
LACKTOWN		1	2	1	1	0	0
	7	4	1	0	2	0	0
URWOOD	43	8	22	1	5	5	2
ANTERBURY **	27	11	9	1	2	3	1
PPING	42	15	17	0	0	10	0
ANE COVE	40	14	16	2	2	6	0
INDFIELD	43	15	20	1	2	5	0
IACQUARIE UNI	32	12	14	1	0	5	0
ENNANT HILLS	41	15	16	3	2	5	0
OSEVILLE	40	19	11	5	2	3	0
OUTH SYDNEY }}	14	2	7	2	2	1	0
OUTHERN DISTRICTS	3	3	0	0	0	0	0
TRATHFIELD	22	8	10	0	4	0	0
VARRINGAH	28	7	15	1	0	5	0
VENTWORTHVILLE }]	} 35	7	15	2	5	6	0
OLROYD HILLS *	11	4	0	0	4	3	0
EORGES RIVER	3	0	0	2	0	1	0
NI NSW **	8	1	5	0	2	0	0
YDE **	12	6	2	• 1	1	2	0
UTHERLAND **	4	2	1	0	0	1	0
OTALS	508	181	195	23	36	70	3
UMMARY :	TOTAL PI	LAYED	508				
	TOTAL W	ON	204	(40.2%)	
	TOTAL LO	OST	231	(45.5%)	
	DRAWN / 7	FIED	73	(14.4%)	
<u>UARTER FINALS</u>	PLAYED	3	WON WINNING			1 SING DRAV	V O
EMI FINALS	PLAYED	13	WON		LOST		V U
			WINNING	G DRAW	0 LOS	SING DRAV	V 1
INALS	PLAYED	3	WON WINNING		LOST	2 SING DRAV	V 0
N.B. A winning / losing draw is determined by a team's position on the competition table in the event of a semi or final being drawn or tied.							

Wentworthville changed their name to Holroyd in 1993 - 94.
Baulkham Hills changed their name to Hills Shire in 1996 - 97.
Bexley changed their name to Canterbury-Bexley in 1997 - 98.
Holroyd changed their name to Holroyd Hills in 2000 - 01.

	2ND GRADE	TEAM SCOPES	AND RESULTS 2004	1 - 05
Ľ	ZND GRADE		AND RESOLTS 200-	
ROUND	<u>OPPONENT</u>	<u>SCORES</u>		<u>RESULT</u>
1	LANE COVE	AUBURN LANE COVE	1/12 10/206	DRAW
2	MACQUARIE UNI	AUBURN MACQUARIE UNI	10/148 & 1/14 10/149	Loss First Innings
3	GEORGES RIVER	AUBURN GEORGES RIVER		WASHOUT
4	PENNANT HILLS	AUBURN PENNANT HILLS	10/155 & 2/53 10/255	Loss First Innings
5	BURWOOD	AUBURN BURWOOD	10/103 & 10/22 7/236 dec	Lost Outright
6	EPPING	AUBURN EPPING	10/162 10/220	Loss First Innings
7	SOUTHERN DISTRICT	SOUTHERN DISTRICTS	8/264 dec 10/53 & 10/118	Won OUTRIGHT
8	WARRINGAH	AUBURN WARRINGAH	10/110 9/180	Loss First Innings
9	ROSEVILLE	AUBURN ROSEVILLE	5/152 dec & 3/77 10/111 & 8/216 dec	Won 1st Innings
10	LINDFIELD	AUBURN LINDFIELD	7/267 10/263	Won 1st Innings
11	SOUTH SYDNEY	AUBURN SOUTH SYDNEY	6/178 10/264	DRAW
12	STRATHFIELD	AUBURN STRATHFIELD	9/350 dec 6/265	DRAW
13	HOLROYD HILLS	AUBURN HOLROYD HILLS	10/152 9/253	Loss First Innings

-SECOND GRADE CAPTAIN'S REPORT-

First of all congratulations to Marc Rouillon and his 5th grade side for winning the premiership after leading the competition for most of the season. Well done on such a successful year. 1st grade also deserve mention for another great year and were unlucky not to have made the grand final after playing in two great finals matches, hopefully next year will be the year.

2004/05 proved to be a season of two distinct halves for 2nd grade with another very poor start to the year making our job after xmas very difficult. Having so many players unavailable up until the break took a massive toll on the side and resulted in us losing a few matches we would normally have won, the most telling was having 9 players unavailable in round 2 and losing the game by ONE run. Giving all the other clubs such a head start was a task to large to overcome.

The season began to turn around with the injection of some experienced players around xmas and the results changed accordingly, losing only 2 matches for the remainder of the year, both being 1 day games. At one point we played 4 of the top 5 sides in a row only losing one of these to the eventual premiers and dominated the other 3 sides. This just proves that had we made the finals we could have made an impression.

The fact that the side was able to fight back so well after such a poor start shows great spirit and augers well for next season should we be able to keep everyone together. If we are able to do this and strengthen the side in only a couple of key roles then there is no reason why 2^{nd} grade can't make the finals next year and make a serious charge to the grand final.

Finally I would like to thank all the people who assisted me this year and made by job of captaining the side so much easier. Firstly the players throughout the entire club who make playing for this great club so much fun, Mike Wood, Peter & Scott Philipson, Paul Sullivan, Ned Novosel, Don Rose, Mike Potter, Peter Abboud for all his work with the covers, the great ground staff, the other captains and all the parents and partners that came and supported the side on Saturdays.

Regards,

Raoul Barbon. Captain

-THE SECOND GRADE PLAYERS-

Daniel Bettiol

DB once again had a solid season continuing his form from the past couple of years, he continues to remain our rock at the top of the order. Still yet to add flair to his game, his ability to occupy the crease week after week more than compensates. Solid efforts against Epping and Lindfield were highlights showing great determination and patience. DB's body is definately NOT a temple and injuries hampered him throughout the season, most notably a mysterious back injury sustained whilst holidaying in Malaysia.

Mathew Treloar

Matty once again opened the batting all year and had a fairly up and down year by his standards never going on and getting the big scores the side needs from him. He always looks solid and I'm sure regular big scores aren't too far away. His bowling was always of a high standard when given the opportunity and he proved to be under bowled. Developed a new technique when diving for the ball that had us all in stitches.

Nandana Dissanyake

Muppet proved to be our most consistent batsman in the 1st half of the season which was unfortunately cut short due to having to leave for Sri Lanka after the Tsunami disaster. Although never getting a big score he was always batting under pressure and held the side together on many occasions. Looking forward to seeing him continue this form next season.

Chris Boyd

Boydy joined the club from grade just before xmas and made an impact straight away. His experience and skill was just what the side needed. A handy allrounder who murders the ball at the top of the order and often got the opposition on the back foot early. Also bowls tight off spin with the ability to tie an end down. Will never die wondering why any decision is given not out. An important member of the side who I hope backs up again next year.

Craig Wildman

After starting most of the season in 1st grade Whack came back to the side and provided just what we were looking for. Has the ability to turn starts into 50's on a regular basis and was also involved in many crucial partnerships allowing the team the bat for long periods of time. A quality fieldsman who backed up as keeper on a few occasions when required. A great team man and a pleasure to play alongside.

Christian O'Neill

Another player who played the 1^{st} half of the season in the top grade and made an impact straight away in 2^{nd} grade. Slugger is a quality allrounder at this level and provided stability in the top order and gave us options with the ball. A very solid batman who likes to graft away, his innings against Strathfield provided the foundation for the team to build such a large total. Moves the ball in both directions and can bowl long spells. Another experienced player and great team man.

Iain Cowan

Icey proved this year that he is a genuine 2^{nd} grader with both bat and ball. Ended the season as our opening bowler and often got the early breakthrough we needed. Had a much more consistant season with

the bat and got starts on almost every occasion, needs to work on turning them into big scores to push for 1^{st} grade. He is an absolute pleasure to captain and play alongside. A very talented all round sportsman who missed the last game as he was required to play 1^{st} grade rugby union. Tends to bob his head a lot after getting a wicket.

Nathan Deery

Deewahz came up from 3^{rd} grade in the latter stages of the year and contributed with consistant performances in the middle order. The highlight was his 45 against the strong Lindfield side, proved that he can score runs at this level against the good teams. Can make batting look too easy which can also be his downfall, once he learns to spend a lot of time at the crease will surprise everyone with the big scores he is capable of.

Max LeBroy

Max only played 3 games this year due to injury and work commitments but his impact was immeasurable. An extremely talented cricketer of vast experience, he proved that had he played a full season he would definitely have played 1st grade at some stage. Max bowls deceptive left arm orthodox with plenty of variation, his spell against Mac Uni almost won us the game. A very solid batsman who has a lot to offer and an excellent fieldsman. Hopefully he will get a full season in next year as he has the ability at this level to take 40 wickets and score 400 runs He is that good.

Shawn Freeburn

Package had an outstanding season working his way up from 3's and eventually forcing his way into 1st grade. Package is as effective as he is unconventional and often came in at crucial stages down the order and turned the game our way. His clean hitting won us the game against Lindfield and swung the tide our way against Souths. Is also our wicket keeper who mastered the art of the one handed stop. Congratulations on a consistent season and thoroughly deserved the 2nd grade player of the year.

Shan Rana

This was Showtime's 1st season at the Eagle after spending time at the successful Burwood club in the lower grades. Showtime illustrated straight away why he was wasting his time in 4th grade with great performances in the first 3 rounds taking 12 wickets including 5/50 against Pennant Hills. As our opening bowler he unfortunately couldn't maintain this form all year but came back at the end of the season with some good spells without much luck. This year would have been a steep learning curve and I'm sure we will see the results next season. A very handy lower order batsman and great fielder with a very strong arm.

Andrew Baker

This was Friar Tucks first full season in 2nd grade and showed how his bowling has improved over the last few years. He bowled really well in the middle part of the season taking wickets at regular intervals, greater consistency next season will result in plenty more wickets. Bakes has good variety for such a young legspinner and can turn games. Took the catch of the season in the slips in round 2 and made 1st slip his own. Highlight of the season was seeing him move up the batting order.

SECOND GRADE AVERAGES

2004 - 05

BATTING

	NAME	<u>RUNS</u>	INNS	NO	<u>50</u>	<u>100</u>	HS	CTCH	<u>ST</u>	AVE	MTCH
C.	WILDMAN	247	7	0	3	0	64	7		35.29	7
D.	BETTIOL	234	9	1	1	0	63	1		29.25	8
S.	FREEBURN	213	8	2	1	0	59 x	14	1	35.50	7
М.	TRELOAR	168	12	1	0	0	34	2		15.27	10
I.	COWAN	151	7	0	0	0	34	5		21.57	9
C.	BOYD	146	6	1	1	0	53 x	3		29.20	5
N.	DISSANAYAKE	123	10	3	0	0	39	5		17.57	7
N.	DEERY	111	7	2	0	0	45	3		22.20	6
A.	MIHALJ	110	2	0	0	1	105	4		55.00	2
S.	RANA	104	10	1	0	0	37 x	2		11.56	11
C.	O'NEILL	90	4	0	1	0	56	1		22.50	4
J.	NOVOSEL	85	6	0	0	0	36	2	2	14.17	5
B.	TRELOAR	54	2	1	0	0	38 x	0		54.00	1
М.	LEBROY	45	4	1	0	0	19 x	2		15.00	4
R.	BARBON	45	9	3	0	0	12	4		7.50	12
A.	BAKER	39	9	5	0	0	12 x	10		9.75	12
B.	DOWLING	34	2	1	0	0	25 x	0		34.00	3
G.	PENNYCOOK	28	4	1	0	0	24	11		9.33	4
J.	RAFFERTY	13	4	1	0	0	6	0		4.33	3
B.	FRANKSON	10	5	1	0	0	5 x	6		2.50	3
N.	JONES	10	5	0	0	0	4	0		2.00	3
J.	AFFLECK	9	1	0	0	0	9	0		9.00	1
Р.	BASTOW	3	2	0	0	0	3	0		1.50	1
М.	WHITE	1	1	0	0	0	1	0		1.00	2
D.	BURTON	0	0	0	0	0	0	2		-	2

	SECOND	GRAI	DE .	AVE	RAGE	S	2004	4 - 05	
			BOW	LING	<u></u>				
	NAME	<u>WICK</u>	<u>0</u>	M	RUN	BEST	<u>5FOR</u>	AVE	<u>MTCH</u>
R.	BARBON	21	119	20	377	4/33		17.95	12
A.	BAKER	17	113	20.33	442	3/13		26.00	12
S.	RANA	16	127	26	420	5/50	1	26.25	11
I.	COWAN	13	122.2	24	413	4/63		31.77	9
C.	O'NEILL	10	42	8	189	4/74		18.90	4
М.	TRELOAR	9	46.5	12	164	2/2		18.22	10
B.	DOWLING	8	46	12	133	3/37		16.63	3
М.	LEBROY	6	38.5	11	111	4/17		18.50	4
D.	BURTON	5	31	7	86	2/23		17.20	2
J.	RAFFERTY	4	27	3	97	3/42		24.25	3
В.	TRELOAR	3	8	1	21	3/21		7.00	1
М.	WHITE	3	19	3	81	2/45		27.00	2
C.	BOYD	2	28	5	92	1/19		46.00	5
C.	WILDMAN	1	6.2	0	25	1/25		25.00	7
N.	JONES	0	3	1	9	0/9		-	3
P.	BASTOW	0	3	0	29	0/29		-	1
D.	BETTIOL	0	2	0	12	0/12		-	8
N.	DEERY	0	2	0	10	0/10		-	6

	BATTING	<u> </u>	
A. MIHALJ	105	V'S	STRATHFIELD
C. WILDMAN	64	V'S	SOUTHERN DISTRICT
	64	V'S	SOUTH SYDNEY
	52	V'S	ROSEVILLE
D. BETTIOL	63	V'S	LINDFIELD
S. FREEBURN	59*	V'S	LINDFIELD
C. O'NEILL	56	V'S	STRATHFIELD
C. BOYD	53*	V'S	ROSEVILLE
	BOWLIN	<u>G</u>	
S. RANA	5/5	V'S	PENNANT HILLS
	4 / 30	V'S	LANE COVE
M. LEBROY	4 / 17	V'S	MACQUARIE UNI
R. BARBON	4/33	V'S	ROSEVILLE
I. COWAN	4 / 63	V'S	SOUTH SYDNEY
C. O'NEILL	4 / 74	V'S	HOLROYD HILLS

89	A. MIHALJ & S. RANA	9TH	v's STRATHFIELD
79	C. O'NEILL & A. MIHALJ	7 TH	v's STRATHFIELD
68	D. BETTIOL & N. DISSANAYAKE	3RD	v's EPPING
67	D. BETTIOL, M. TRELOAR, C. BOYD	1ST	v's ROSEVILLE
66	D. BETTIOL & I. COWAN	4TH	v's LINDFIELD
61	C. WILDMAN & I. COWAN	5 TH	v's SOUTHERN DISTRICTS
60	N. DEERY & S. FREEBURN	7 TH	v's LINDFIELD
56	C. WILDMAN & S. FREEBURN	6TH	v's SOUTHERN DISTRICTS
53	C. WILDMAN & B. DOWLING	7 TH	v's SOUTHERN DISTRICTS
51	C. WILDMAN & D. BETTIOL	2ND	v's LINDFIELD
50	D. BETTIOL & M. TRELOAR	1ST	v's SOUTHERN DISTRICTS

					ONE 1054 55	
	2ND (FRADE	STATISTI	CS FR	OM 1954 - 55	
<u>CENTU</u>	RIES IN 2ND	GRADE :	(31)			_
	D. NOYES	2	P. WOOD	1	N. DAY	1
	G. KENNY	2	T.MATTHYSZ	1	D. HUDSON	1
	G. KASSIS	2	N. LEWIS	- 1	L. FRY	-
	T. SUCHY	- 1	R. HADLEY	1	M. COTTER	2
	P. PERCEY	1	K.GRIFFITHS	1	B. COUPAR	1
	T. ROSS	1	J. LIDDLE	1	S. ABERCROMBIE	_
	G. BRAZIER	1	P. MOONEY	1	N. HOPPER	1
	P. GANE	1	P. PERKINS	1	N. RUGLESS	1
	D. SCLAVOS	1	D. HARVEY	1	A. MIHALJ	1
	D. SCLAVOS	1	D. HAKVEY	1	A. MIHALJ	1
MOST F	RUNS IN A S	EASON :		617	K. GRIFFITHS	1964 - 65
<u>MOST V</u>	VICKETS IN	A SEASC	<u> </u>	67	A. RUDGELEY	1965 - 66
BEST B	ATTING AVE	CRAGE :		64.2	J. SCORGIE	1965 - 66
<u>BEST</u> B	OWLING AV	ERAGE :		6.45	S. GUTHRIE	1985 - 86
MOST C	CATCHES IN	A SEASC	<u>)N :</u>	28	A. MIHALJ (Wkt-Kpr	·) 2002 - 03
				16	D. TRIBOLET(Fielder) 1968 - 69
<u>MOST I</u>	DISMISSALS	IN A SEA	<u>SON :</u>	28	A. MIHALJ (Wkt-Kpr (28 ct , 0 st)	•) 2002 - 03
HIGHES	T INDIVIDUA	AL SCOR	<u>E :</u>	144	G. KASSIS (Final)	1985 - 86
MOST V	VICKETS IN	<u>AN INNI</u>	<u>NGS :</u>	8/21 8/51	B. MEREDITH M. McDERMOTT	1960 - 61 1998 - 99
		<u>TEA</u>	M SCORES	5		
<u>HIGHEST :</u>	FOR : AGAINST :	6/406 dec 397	v's LANE v's BEXI	COVE LEY		1964 - 65 1994 - 95
LOWEST :	FOR : AGAINST :	18 24		VOOD (S EVILLE	emi)	1982 - 83 1965 - 66
	BEST PAR	RTNERS	HIP FOR EA	ACH W	ICKET	
<u>WKT</u> <u>SCORE</u>	PARTNERSH	<u>HIP</u>			<u>OPPONENT</u>	<u>SEASON</u>
1ST 178	P. PERKINS	&	D. NOYES	v's	EPPING	1968 - 69
2ND 141	D. HUDSON	&	G. KENNY	v's	MACQUARIE UNI	1983 - 84
3RD 124	S. POLITI	&	T. SUCHY	v's	BAULKHAM HILLS	1987 - 88
4TH 158	S.Abercromb	oie &	A. PICO	v's	WARRINGAH	1991 - 92
5TH 144	P. McDERMI	D &	T. SUCHY	v's	WENTWORTHVILLE	1983 - 84
6TH 153	P. PERCEY	&	R. HOLMES	v's	BEXLEY	1966 - 67
7TH 117	L. PENDREIG	GH &	A. DOWNTON	v's	PENNANT HILLS	1989 - 90
8TH 148	M. COTTER	&	D. BETTIOL	v's	ROSEVILLE	2000 - 01
9TH 108	N. DAY	&	K. GOUGH	v's	SUTHERLAND	1964 - 65
10TH 92	N. DAY	&	A.RUDGELEY	v's	SUTHERLAND	1964 - 65

2ND GRADE MATCH STATISTICS SINCE 1967 - 68

WIN / LOSS RATIO AGAINST ALL OPPONENTS

OPPONENT	GAMES	FIRST	INNS	OUTH	RIGHT	DRAW	TIE
	PLAYED	WIN	LOSS	WIN	LOSS		
BAULKHAM HILLS }}	12	1	5	0	0	6	0
HILLS SHIRE	4	1	2	0	0	1	0
BEXLEY }}	30	14	8	2	0	6	0
CANTERBURY-BEXLEY	5	3	0	0	1	1	0
BLACKTOWN	8	3	5	0	0	0	0
BURWOOD	40	7	23	1	4	5	0
CANTERBURY **	33	13	9	2	1	7	1
EPPING	41	16	17	0	2	6	0
LANE COVE	38	18	9	3	2	6	0
LINDFIELD	40	22	11	2	2	3	0
MACQUARIE UNI	33	11	9	$\frac{1}{2}$	$\frac{1}{2}$	9	Õ
PENNANT HILLS	38	15	18	3	0	1	1
ROSEVILLE	30 42	13 19	16	3 1	2	4	0
SOUTH SYDNEY }}	4 2 11	2	5	0	1	3	0
SOUTHERN DISTRICTS	3	0	5 1	0	0	3 1	0
STRATHFIELD	3 22	9	8	3	0 1	1	0
WARRINGAH	33	9 10	8 18	3 2	1	1 2	0
			-		_		ů,
WENTWORTHVILLE }}	28	7	13	0	0	8	0
HOLROYD HILLS *	11	2	6	0	0	3	0
GEORGES RIVER	3	0	1	1	0	1	0
UNI NSW **	10	2	6	0	1	1	0
RYDE **	9	2 6	0	0 1	0	1 2	0
SUTHERLAND **	3	1	1	1	0	0	0
SUITIERLAND	5	I	1	I	U	U	U
TOTALS	497	182	191	25	20	77	2
SUMMARY :	TOTAL PI	AVED	497				
<u>SOMMARI.</u>	TOTAL W		207	(41.6%)	
				·)	
	TOTAL LO		211		42.5%		
	DRAWN / '	1 IED	79	(15.9%)	
OUARTER FINALS	PLAYED	1	WON	1	LOST	0	
VOINTEN FILME		Ŧ				o SING DRAV	V O
			VV IININIINO	J DRAW	U LUS	DING DRAV	V U
<u>SEMI FINALS</u>	PLAYED	10	WON	3	LOST	6	
<u></u>						SING DRAV	V O
<u>FINALS</u>	PLAYED	4	WON	1	LOST	1	
					0 LOS	SING DRAV	V 2
N.B. A winning / losi	ng draw is o	determined	by a tean	n's positi	ion on th	e competiti	on
table in the e	event of a se	emi or fir	al being o	arawn of	r tied.		
** Teams with this							
}} Wentworthville (changed their	r name to	Holroyd	in 1993	- 94.		
<pre>}} Baulkham Hills (}} Bexley changed</pre>							
<pre>}} Bexley changed * Holroyd changed</pre>	their name	to Holrov	d Hills in	2000 - ()].		

3RD GRADE TEAM SCORES AND RESULTS 2004 - 05	
---	--

ROUND	<u>OPPONENT</u>	<u>SCORES</u>			<u>RESULT</u>
1	LANE COVE	AUBURN LANE COVE	5/200 10/95		Won First Innings
2	MACQUARIE UNI	AUBURN MACQUARIE UNI	10/235 7/336		Loss First Innings
3	GEORGES RIVER	AUBURN GEORGES RIVER			WASHOUT
4	PENNANT HILLS	AUBURN PENNANT HILLS	4/246 10/81	& 10/158	Won Outright
5	BURWOOD	AUBURN BURWOOD	10/288 8/292		Loss First Innings
6	EPPING	AUBURN EPPING	10/175 10/224		Loss First Innings
7	SOUTHERN DISTRICT	SAUBURN SOUTHERN DISTRICTS	3/221 10/95	& 10/36	Won Outright
8	WARRINGAH	AUBURN WARRINGAH	6/144 10/141		Won First Innings
9	ROSEVILLE	AUBURN ROSEVILLE	10/131 10/227		Loss First Innings
10	LINDFIELD	AUBURN LINDFIELD	3/224 10/202		Won First Innings
11	SOUTH SYDNEY	AUBURN SOUTH SYDNEY	4/144 10/262		DRAW
12	STRATHFIELD	AUBURN STRATHFIELD	10/162 10/182		Loss First Innings
13	HOLROYD HILLS	AUBURN HOLROYD HILLS	10/172 7/191		Loss First Innings

-THIRD GRADE CAPTAIN'S REPORT-

Another big season was expected from 3rd grade, after being so close last year and retaining the majority of the squad, confidence was high. All went to plan in round lagainst Lane Cove which resulted in a resounding victory highlighted by a "that's tops" hatrick by one Mr Liyanage.

Round 2 saw the team bowl and field very poorly and fail to chase a modest target against a depleted bowling attack on a batsman friendly wicket. Although we picked ourselves up for round 3 with the inclusion of Messrs Bettiol and Treloar the loss in round 2 really set the scene for our season.

We were competitive against each and every side but managed to lose every close game we played which included a tight affair against the undefeated Premiers Burwood where we lost due to a 70 run last wicket partnership.

Come round 12 we had hovered around $5^{\text{th}}/6^{\text{th}}$ position all season and now came up against 7th placed Strathfield where a win would have assured us of a semi Final spot. However once again we failed to deliver under pressure and fell 20 runs short of the target of 180, losing our last 5 wickets for only 28 runs after Byron set us up early with a good innings of 65.

Going into the last round we needed to beat near to bottom Holroyd-Hills and have Souths beat Strathfield to secure 6th spot but again failed and Strathfield secured the last Semi Final spot.


A difficult and frustrating season wasn't helped by a number of injuries which saw the side use 29 players and until round 11 not field the same side for a consecutive game, we just couldn't get on any sort of roll or find the required consistency.

As has been noted this is only the second season that third grade has failed to make the playoffs in around 8 years, it was a year where we failed to live up to expectations due to our inability to win the tight matches.

I'd like to thank Suresh for standing in as captain whilst I was out injured and all the guys who played a role in 3^{rd} grade this year, although we disappointed it was again a pleasure to captain the side and I hope to see you back next year to put things right and give the 3^{rd} grade title a real shake.

Costo's

Paul Costin Captain



-THE THIRD GRADE PLAYERS-

Daniel Burton

What can be said about 'Burto', the only man who can go out all night, walk a kilometre or so to the ground with his kit over his shoulder and still play good cricket. Burto started off a little slow this year but by round 4 was back to his menacing best. Burto finished as the leading wicket taker with 24 and also hit a well made 69 v Burwood. Enjoyed a strong season and I hope to see you next year.

Suresh Liyanage

Suresh started his first full season of 3rd grade this year and quickly established himself with a much talked about hat-trick in round 1. Come round 4 Suresh found himself as captain for the first time which brought about a well deserved victory. Suresh was promoted in the batting order in round 11 against South Sydney and justified his elevation with a gritty 43 against South Sydney. Suresh was a model of consistency and maturity and was the only player to play in every match. Well done mate great season and thanks for your help throughout the year, much appreciated.

Neil Jones

Neil came across from England as an opening batsman and hit a 50 in round 2. By round 8 we found he could actually bowl as well and he was one of our most potent bowlers with his gripping finger spinners. Neil ended the season hitting 2x 50's in a good cameo for the Eagles and kept the club entertained and sometimes shocked by his off-field adventures.

Roshan Annandappa

Roshan had a mixed season, has been in and out of 3^{rd} grade for a few seasons but had his biggest impact this year. Upon hitting 190 odd in 4^{th} grade Roshan rejoined the team with some confidence which showed with him getting off the mark with a 6 in two of our final matches. Roshan has a lot of talent and is more than capable of playing at least 3^{rd} grade regularly next year. Keep up the hard work for a bumper season next year.

Jason Novosel

Whenever Jay played 3rd grade this year the side seemed to have that added edge. Jay has always been one of the best fieldsman in the club but this year was very consistent with the bat hitting 45*, 65 and 33 in his 3 digs. Almost steered the side to victory in our final match of the season with an excellent 65. Pleasure to have you in the side (however short) well done.

Romann Hassain

Romann's first season with the club was memorable, he joined the team in round 2 and hit 87 in his 3rd grade debut, which in the context of the match was possibly the best innings all season. Romann could have gone on to score his maiden Eagle hundred but chose the team first and unselfishly attempted to pull off an unlikely win. Romann was our leading run scorer and our

stabilising influence at no 3. Also picked up some excellent wickets towards the end of the season including 4 against Strathfield. Congratulations on a great first season, hope to see you next year.

Peter Bastow

Pete returned to the nest after a couple of seasons in the Shires wilderness. Unfortunately Pete missed most of the pre-season with a broken foot and missed the first few rounds. Pete quickly found his form with 3 and 4 wickets in rounds 4 and 5, however his form with the bat was a bit disappointing having been one of the most prolific run scorers in 2^{nd} grade in his last season with the club. Pete remains a good fieldsman and great competitor and I'm sure will bounce back with a load of runs next season.

Byron Frankson

Started the year in second grade following his outstanding form last year, but found himself back with us in round 5 and a bit out of touch. After a short spell in 4th grade Byron was back with vengeance and hit a smart 65 in what should have been a match winning performance. Look forward to seeing you at your best next season.

Jason Jewiss

As always Jason showed a will to win attitude that if the whole team had adopted would have taken us a lot further in the competition. Jason was supposed to play his cricket up the coast this year but found the lure of the Eagle too strong and was back by round 5. Jason had another good year which is almost expected these days and finished the season with 16 wickets in his last 8 games.

Glenn Pennycook

Glenn also started in 2nd grade and joined us in round 7 where he decided to despatch the poor Southern districts bowlers to all parts of Auburn hitting 103 in only 31 scoring shots! Including one Mercedes. Glenn teamed up with J Novosel to almost snatch victory with a determined and typically aggressive 44 v Holroyd. Glenn kept his usual high standards with the gloves and was an important senior player throughout the year.

THIRD GRADE AVERAGES

2004 - 05

<u>BATTING</u>

	NAME	<u>RUNS</u>	INNS	NO	<u>50</u>	<u>100</u>	<u>HS</u>	СТСН	<u>ST</u>	AVE	MTCH
R.	HASSAIN	305	11	1	2	0	87	2		30.50	12
N.	JONES	213	9	0	2	0	69	5		23.67	9
J.	NOVOSEL	184	5	2	1	0	65	1		61.33	6
S.	LIYANAGE	182	9	2	1	0	50	10		26.00	12
G.	PENNYCOOK	161	4	0	0	1	103	6	3	40.25	6
S.	FREEBURN	154	3	2	2	0	69	7		154.00	3
B.	FRANKSTON	142	6	0	1	0	65	2		23.67	6
R.	ANANDAPPA	106	8	2	0	0	31 x	5		17.67	8
D.	BURTON	101	5	0	1	0	69	7		20.20	10
М.	SHAW	93	3	0	1	0	50	1		31.00	3
М.	TRELOAR	86	2	0	1	0	78	0		43.00	2
Р.	COSTIN	78	5	3	0	0	33	5		39.00	8
D.	BETTIOL	72	1	0	1	0	72	1		72.00	1
J.	JEWISS	66	5	0	0	0	29	1		13.20	9
N.	DEERY	62	4	0	0	0	29	4		15.50	4
М.	COSTIN	36	1	0	0	0	36	0		36.00	2
J.	WEILEY	26	1	0	0	0	26	0		26.00	1
Р.	BASTOW	26	5	0	0	0	19	5		5.20	9
G.	RYAN	18	4	1	0	0	11	0		6.00	4
C.	NOVOSEL	10	2	0	0	0	10	2		5.00	2
J.	BELL	8	1	0	0	0	8	1		8.00	1
D.	WOOD	5	1	0	0	0	5	0		5.00	1
А.	FOWLER	4	1	0	0	0	4	1		4.00	1
А.	MIHALJ	3	1	0	0	0	3	2		3.00	2
М.	POTTER	1	3	3	0	0	1 x	2		-	5
G.	SANDERS	0	1	0	0	0	0	0		0.00	1
К.	BARRETT	0	1	1	0	0	0 x	0		-	2
J.	RAFFERTY	0	0	0	0	0	0	0		-	1
S.	RANA	0	0	0	0	0	0	0		-	1

THIRD	GRAI	DE A	AVE	RAGE	S	2004	- 05	
		BOWI	_					
				-				
<u>NAME</u>	<u>WICK</u>	<u>0</u>	M	<u>RUN</u>	<u>BEST</u>	<u>5FOR</u>	AVE	<u>MTCH</u>
D. BURTON	24	136.1	28	376	5/11	1	15.67	10
P. BASTOW	17	98	10	336	4/36		19.76	9
J. JEWISS	16	127	38	324	5/43	1	20.25	9
P. COSTIN	14	82	21	207	4/46		14.79	8
S. LIYANAGE	12	93.4	14	778	3/15		64.83	12
N. JONES	10	88.2	18	273	4/82		27.30	9
R. HASSAIN	7	51	14	118	4/27		16.86	12
M. POTTER	7	62	13	214	3/8		30.57	5
M. TRELOAR	5	21	2	77	3/29		15.40	2
J. RAFFERTY	3	8	1	18	3/18		6.00	1
K. BARRETT	2	20	3	64	2/33		32.00	2
J. NOVOSEL	1	1	0	9	1/9		9.00	6
C. NOVOSEL	1	13	1	35	1/11		35.00	2
D. WOOD	1	11	1	40	1/40		40.00	1
S. RANA	0	14	1	26	0/26		-	1
M. COSTIN	0	3	0	18	0/18		-	2
N. DEERY	0	3	0	22	0/22		-	4
	 							

3R	D GRADE OUTST	TANDING PI	ERFORM	ANCES	2004 - 05
		BATTING			
	G. PENNYCOOK	103	V'S	SOUTHE	RN DISTRICTS
	R. HASSAIN	87	V'S	MACQUA	ARIE UNI
		81	V'S	LINDFIEI	
	M. TRELOAR	78	V'S	PENNAN	T HILLS
	D. BETTIOL	72	V'S	PENNAN	T HILLS
	S. FREEBURN	69	V'S	BURWOO	
	5. I KLEDOKI (63*	V'S	LANE CC	
	N. JONES	69	V'S	WARRIN	
	IN. JUINES	09 57	v s V'S		
	D. DUDTON			MACQUA	
	D. BURTON	69	V'S	BURWOO	
	J. NOVOSEL	65	V'S	HOLROY	D HILLS
	B. FRANKSTON	65	V'S	STRATH	FIELD
	M. SHAW	50	V'S	LINDFIEI	LD
	S. LIYANAGE	50	V'S	BURWOO)D
		BOWLING			
	D BUDTON	5/11	VIC	SOUTUE	RN DISTRICT
	D. BURTON	5 / 11 4 / 54	V'S V'S	EPPING	KIN DISTRICT
	J. JEWISS	5/43	V'S	ROSEVII	
	R. HASSAIN	4 / 27	V'S	STRATH	
	P. BASTOW	4 / 2/	V'S	PENNAN	
	1. DASIOW	4 / 36	v S V'S	LINDFIEI	
	P. COSTIN	4 / 46	V'S	MACQUA	
[3RD GRADE 5	0+ PARTNE	ERSHIPS	2004 - 0)5
28	D. BETTIOL & M. TREL	OAR	1ST	v's PE	NNANT HILLS
)3	M. SHAW & R. HASSAIN		2ND		NDFIELD
	B. FRANKSTON & G. PE		2ND		UTHERN DIST
	S. LIYANAGE & J. NOVO		4TH		UTH SYDNEY
	R. HASSAIN & M. COST		5TH		ACQUARIE UN
5	S. FREEBURN & S. LIYA		6TH		RWOOD
, ,	N. JONES & R. HASSAIN		3RD		ACQUARIE UN
	G. PENNECOOK & R. HA		3RD		UTHERN DIST
	N. JONES & R. HASSAIN		2ND		ARRINGAH
	J. JEWISS & D. BURTON	N	9TH		RWOOD
	M. SHAW & N. JONES		1ST		NDFIELD
	M. TRELOAR & R. HASS	SAIN	3RD	v's PE	NNANT HILLS
57 51	R. HASSAIN & R. ANAN	DAPPA	3RD		NDFIELD

5TH

v's ROSEVILLE

51

M. SHAW & P. COSTIN

3RD GRADE STATISTICS FROM 1964-65

CENTURIES IN 3RD GRADE: (26)

W. MARSHALL	3	G. CLARKE	1	S. SATHIAH	1		
G. RYAN	3	T. ROSS	1	C. WILKINSON	1		
R. LOPEZ	2	N. YOUNIS	1	S. FREEBURN	1		
P. PERKINS	1	C. CLUNAS	1	G. PENNYCOOK 2		**	
R. GENTLES	1 A. LAWSON		1	B. FRANKSTON	1		
C. RYAN	1	G. GUTHRIE	1	N. DEERY	1		
S. LAING	1	C. ZAMMITT	1				
MOST RUNS IN A SEAS	SON:		769	R. LOPEZ		1998 - 99	
MOST WICKETS IN A S	SEAS(<u>ON :</u>	80	K. WILLIAMS		1966 - 67	
BEST BATTING AVERA	GE •		64.08	R. LOPEZ		1998 - 99	
DEST DITING IN LAIN	<u>. u</u>		04.00	K. LOI LL		1770 - 77	
BEST BOWLING AVERA	GE :		6.4	R. JOHNSON		1976 - 77	
MOST CATCHES IN A S	SEAS	<u>ON :</u>	25	T. ROSS (Wkt-Kpr)		2001 - 02	
			22	D. TRIBOLET (Fielde	er)	1966 - 67	
MOST DISMISSALS IN A	A CE		30)	1995 - 96	
MOST DISMISSALS IN A	A SEA	ASUN:	30	C. CLUNAS (Wkt-K (18 ct, 12 st)	(pr	1995 - 90	
				(10 ct, 12 st)			
HIGHEST INDIVIDUAL	SCOF	<u>RE :</u>	170*	R. LOPEZ		1998 - 99	
MOST WICKETS IN AN INNINGS :				K. WILLIAMS		1966 - 67	

TEAM SCORES

<u>HIGHEST :</u>	FOR : AGAINST : AGAINST :		v's v's v's	MACQUARIE UNI EPPING BURWOOD	1998 - 99 1980 - 81 2002 - 03
LOWEST :	FOR :	23	v's	HOLROYD HILLS	2002 - 03
	AGAINST :	19	v's	MOSMAN	1965 - 66

BEST PARTNERSHIP FOR EACH WICKET

WKT SCORE PARTNERSHIP

OPPONENT

SEASON

1ST	151	J. KHALIFEH	&	P. LEACY	v's	CANTERBURY	1971 - 72
2ND	145	W. MARSHALL	&	C. ZAMMITT	v's	STRATHFIELD	1985 - 86
3RD	124	M. COTTER	&	S. LAING	v's	LINDFIELD	1982 - 83
4TH	164	T. BYRNES	&	G. KENNY	v's	BURWOOD	1986 - 87
5 TH	134	D. TRIBOLET	&	K. JAMES	v's	UNI OF NSW	1964 - 65
6TH	149	A. LAWSON	&	G. KENNY	v's	BLACKTOWN	1995 - 96
7 TH	101	A. MIHALJ	&	J. D'SILVA	v's	HOLROYD	1998 - 99
8TH	142	R. LOPEZ	&	M. WOOD	v's	MACQUARIE	1998 - 99
9TH	93*	T. PAGANO	&	R. JOHNSON	v's	EPPING (SEMI)	1986 - 87
10TH	81	S. LAING	&	S. GUTHRIE	v's	EPPING II	1980 - 81

3RD GRADE MATCH STATISTICS SINCE 1967 - 68

WIN / LOSS RATIO AGAINST ALL OPPONENTS

OPPONENT	GAMES	FIRST	INNS	OUTH	RIGHT	DRAW	TIE
	PLAYED	WIN	LOSS	WIN	LOSS		
BAULKHAM HILLS }}	12	6	1	0	1	4	0
HILLS SHIRE	4	1	1	1	0	1	Õ
BEXLEY }}	12	5	2	3	1	1	Õ
CANTERBURY-BEXLEY	5	2	0	1	0	2	Ő
BLACKTOWN	7	3	3	1	Ŏ	0	0 0
BURWOOD	48	18	13	2	3	10	2
CANTERBURY **	34	10	10	23	1	5	0
EPPING	61	18	22	4	3	13	1
LANE COVE	44	18	7	8	3 2	9	0
LINDFIELD	38	16	12	5	0	4	1
MACQUARIE UNI	38 34	10	12	3 2	3	4	0
PENNANT HILLS	34 36	13	10	2 3	0	4 5	1
ROSEVILLE	30 23	13	14 7	3	0	3 1	1
	23 11	4	4	3 0	0 1	1 2	1 0
SOUTH SYDNEY }}		-	-	0	-		
SOUTHERN DISTRICTS	3	1	0		0	0	0
STRATHFIELD	23	10	9	1	1	2	0
WARRINGAH	31	18	7	1	0	5	0
WENTWORTHVILLE }}	32	13	11	3	2	3	0
HOLROYD HILLS *	12	5	4	1	1	1	0
GEORGES RIVER	3	1	0	1	0	1	0
UNI NSW **	16	6	3	2	2	3	0
CUMBERLAND **	4	0	1	0	2	1	0
ST. GEORGE **	4	0	1	0	1	2	0
OTHERS **	9	2	3	1	1	2	0
TOTALS	506	200	146	48	25	81	6
SUMMARY :	TOTAL PL	AYED	506				
	TOTAL WO	DN	248	(49.0%)	
	TOTAL LO	ST	171	(33.8%)	
	DRAWN / T	'IED	87	(17.2%)	
QUARTER FINALS	PLAYED	5	WON WINNIN(LOST 0 LO	2 SING DRA	AW 1
<u>SEMI FINALS</u>	PLAYED	14	WON	11	LOST	2	
						SING DR A	AW 1
FINALS	PLAYED	11	WON	3	LOST	5	
						SING DRA	W 2
N.B. A winning / losi table in the e	ng draw is devent of a set	etermined mi or fina	by a team	's positic	on on the		
 ** Teams with this } Wentworthville } Baulkham Hills } Bexley changed * Holroyd changed 	symbol are r changed their changed their their name to	no longer name to name to c Canterbu	in the con Holroyd i Hills Shiro ury-Bexley	mpetition n 1993 - e in 199 7 in 1997	94. 6 - 97. 7 - 98.		

4TH GRADE TEAM SCORES AND RESULTS	2004 - 05
-----------------------------------	-----------

	4TH GRAI	DE TEAM SCORES	AND RESULTS 200	04 - 05
<u>ROUND</u>	<u>OPPONENT</u>	<u>SCORES</u>		<u>RESULT</u>
1	LANE COVE	AUBURN LANE COVE	1/54 10/233	DRAWN
2	MACQUARIE UNI	AUBURN MACQUARIE UNI	7/238 10/231	Won First Innings
3	GEORGES RIVER	AUBURN GEORGES RIVER		WASH OUT
4	PENNANT HILLS	AUBURN PENNANT HILLS	10/178 10/260	Loss First Innings
5	BURWOOD	AUBURN BURWOOD	10/207 10/157	Won First Innings
6	EPPING	AUBURN EPPING	10/257 10/161 & 0/40	Won First Innings
7	SOUTHERN DISTRIC	TS AUBURN SOUTHERN DISTRICTS	5/309 8/318	Loss First Innings
8	WARRINGAH	AUBURN WARRINGAH	10/70 10/182	Loss First Innings
9	ROSEVILLE	AUBURN ROSEVILLE	10/261 10/246	Won First Innings
10	LINDFIELD	AUBURN LINDFIELD	5/150 dec 10/102 & 8/136	Won First Innings
11	SOUTH SYDNEY	AUBURN SOUTH SYDNEY	4/116 10/231	DRAWN
12	STRATHFIELD	AUBURN STRATHFIELD	3/209 10/199	Won First Innings
13	HOLROYD HILLS	AUBURN HOLROYD HILLS	9/156 10/226	Loss First Innings

-FOURTH GRADE CAPTAIN'S REPORT-

It has been an excellent season where the improvement in the overall standard of the competition was evident. There were eight teams with the ability to finish as Premiers.

Congratulations to the Premiers, South Sydney and Runners-up Holroyd Hills who were also Minor Premiers. In the premiership matches we:

Won	6	1 st innings
Drew	3	Rain
Lost	4	1 st innings

We just missed out on the Finals by two points. Our side had a good balance between youth and experience but struggled hard for points early in the season. By the end of the season we had developed into a quality unit, having to win the last match against Holroyd Hills to make the Final series. Unfortunately we lost that match despite some quality performances by:

- * Kevin Barratt's 5-54
- * An opening partnership of 52 between Jason Bell and Matt Shaw
- * 6 dismissals including 4 catches, 2 stumpings, and no Byes by outstanding young keeper Aaron Fowler.

SEASON HIGHLIGHTS

* Excellent team spirit and attitude

* Roshan Anandappa's brilliant new 4^{th} grade Club Record, 187 vs. Southern Districts which included 25-Fours, and 5-Sixes

* Peter Abboud leading the wicket taking with 27 wickets including 4-43 in 20 overs vs. South Sydney.

- * Aaron Fowler's 26 dismissals including 6 in one innings vs. Holroyd Hills
- * Jason Bell as leading run scorer with 294 including 93 vs. Strathfield
- * Chris Novosel's amazing consistency which was vital to the team's success
- * Kevin Barrett 5-54 vs. Holroyd Hills
- * Matt Shaw 91 vs. Epping
- * Gavin Cowan's quality all-round performance vs. Roseville with 57 and 4-46

* Victory against Roseville which included a valuable 68 last wicket partnership between Robert Lenard and John Aitken

* The outstanding opening partnership of 74 between Aaron Fowler and James Rafferty vs. eventual Premiers, South Sydney

* And saving the best for last, the great win over Burwood in which Jason Bell scored 70 and Matt Shaw took 4-36

I extend my personal thanks to our off field support group and congratulations to our administrators for introducing quality young players into the club to ensure a successful future.

A super result for the Marc Rouillon-led 5th grade team when they won the Metropolitan Shield Premiership. Despite the overall quality of the cricket played by our Auburn lads, they would have been disappointed to lose both the Frank Gray Shield and the 1st grade Semi Finals by such close margins.

Next season looms as an exciting challenge to win the 1st grade Premiership PLUS the Club Championship AND the Frank Gray Shield.

Best of luck ... PLAN AND PREPARE John Aitken

-THE FOURTH GRADE PLAYERS-

Peter Abboud

Peter continues to improve in all aspects of his game. He was the leading wicket taker with 27 wickets including best performances of: 4-43 off 20 overs, against South Sydney who were the Premiers; 4-23 off 21 overs vs. Lindfield; and 5-76 vs. Southern Districts. He was given increased batting opportunities to ensure his development into a quality all-rounder.

Roshan Anandappa

244 runs in 3 innings!! His 187 vs. Southern Districts was outstanding and is the highest individual score and a new Club Record for 4th grade. His performances resulted in promotion to 3rd grade.

Kevin Barratt

This was Kevin's first year with Auburn and he showed he is an outstanding pace bowler with 21 wickets. Injury-free, 40 wickets are achievable target next season. His best performance was against quality opposition with 5-45 against Holroyd Hills and 4-47 vs. Burwood. Kevin is an excellent team player.

Jason Bell

Jason is an excellent team player and opening batsman. He was our leading run-getter with 294 in 9 innings. Jason's best score was 93 vs. Strathfield. His 70 vs. Burwood enabled us to post a match-winning total. He made an extraordinary outfield catch against Roseville.

Gavin Cowan

Gavin is an outstanding sportsman. He only played in two games and against Roseville, his 57 quality runs and 4-46 were both vital in securing victory giving us an excellent opportunity to win a position in the Qualifying Finals.

Aaron Fowler

What an outstanding young, enthusiastic keeper he was in his first season on turf. He had 26 dismissals including 4 stumpings. Aaron had a great game against Holroyd-Hills with nil Byes and 6 dismissals. He showed some glimpses of his batting ability when he scored 34 vs. South Sydney and shared in an opening partnership of 74. He has great opportunities, challenges and an exciting future ahead of him.

Robert Lenard

Robert is a promising young all-rounder with leadership potential. He scored an excellent attacking 46 vs. Roseville which included 5-fours and 2-sixes. The last wicket partnership of 68 assisted the side to a fine win. Next season, watch his progress.

Chris Novosel

Chris had a great season with 8 innings of which 2 were not out. His highest score was 50 with an average of 40 which shows he batted smartly and with skill. He valued his wicket to ensure that there were no batting collapses. Chris is incredible value in the field and makes handy contributions with the ball on occasions when the bowling attack was under pressure. A captain's delight and a must for promotion!

Michael Potter

Michael came to us in round 9 after a long stint in a strong 3^{rd} grade side. Mike's bowling improves with every match and despite his short spell with us finished with 13 wickets. His best performance was 4-28 off 17 overs vs. Strathfield and 4-47 off 17 overs vs. Lindfield. Michael is an asset in any side.

James Rafferty

This lad has excellent hand-eye coordination and outstanding all-round talent. His best performance was 56 vs. South Sydney who were the Premiers. James has the ability to reach the highest levels if he applies himself. Quality thinking is the main requirement. Best of luck!

Nathan Ross

Nathan has a sound batting technique. Next year we will see an improvement in the number of runs scored. He is a quality fieldsman. It was his leg spin bowling that stood out. Quality practice during the off-season will ensure rapid progress in his cricket career.

Tony Ross

Tony, as we all know is a reliable, competitive all-round player. Always created problems for the opposition and is an asset to any team. His best performance was the 57 runs vs. Macquarie Uni. where he gave a demonstration of how to run between the wickets for quick singles and to turn twos into threes.

Matt Shaw

Desire - Determination - Ability – Left-hander = all the necessary factors required to progress further. Matt's best performances were 4-43 against Burwood and 91 vs. Epping. He can be a quality fielder. It would be nice to have seen him injury free.

Aaron Vella

Aaron is a talented player and superb slips fieldsman. He created a great impression with ability, energy and enthusiasm. Good value.

Jonathan Weiley

Jonathan is hard to dismiss and his bowling is always improving. He is great value in the field. Enthusiasm plus—100% every time! Jono has leadership skills and improves any side in which he plays.

JA John Aitkin Captain

	FOURTH GRADE AVERAGES 2004 - 05										
BATTING										1	
	<u>NAME</u>	<u>RUNS</u>	INNS	<u>NO</u>	<u>50</u>	<u>100</u>	HS	CTCH	<u>ST</u>	<u>AVE</u>	MTCH
					<u> </u>						
J.	BELL	294	9	0	2	0	93	4		32.67	9
R.	ANANDAPPA	244	3	0	0	1	187	1		81.33	3
C.	NOVOSEL	240	8	2	1	0	50	7		40.00	9
M.	SHAW	236	7	0	2	0	91	3		33.71	8
J.	RAFFERTY	161	6	0	1	0	56	5		26.83	6
A.	FOWLER	118	9	0	0	0	34	21		13.11	11
J.	WEILEY	117	6	3	0	0	29	4		39.00	6
Р.	ABBOUD	103	7	0	0	0	22	1		14.71	12
N.	ROSS	102	9	1	0	0	24	2		12.75	11
R.	LENARD	85	6	1	0	0	46	2		17.00	9
T.	ROSS	83	3	0	1	0	57	2		27.67	3
G.	COWAN	65	2	0	1	0	57	1		32.50	2
К.	BARRETT	34	5	0	0	0	18	0		6.80	8
J.	AITKEN	34	6	6	0	0	19 x	5		-	12
G.	RYAN	22	1	1	0	0	22 x	0		-	1
G.	SANDERS	16	3	0	0	0	14	0		5.33	3
J.	FRENDO	15	3	0	0	0	11	0		5.00	3
R.	HASSAIN	13	1	1	0	0	13 x	0		-	1
B.	FRANKSTON	11	1	0	0	0	11	0		11.00	1
M.	POTTER	1	2	1	0	0	1	2		1.00	5
A.	VELLA(Aaron)	1	1	0	0	0	1	6		1.00	3
D.	WOOD	0	1	0	0	0	0	1		0.00	1
C.	RICHARDSON	0	1	0	0	0	0	0		0.00	2
J.	AFFLECK	0	0	0	0	0	0	0		-	1
D.	COSTIN	0	0	0	0	0	0	0		-	1
T.	AFFLECK	0	0	0	0	0	0	0		-	1

-

FOURTH GRADE AVERAGES

2004-05

BOWLING

<u>NAME</u>	<u>WICK</u>	<u>0</u>	M	RUN	BEST	<u>5FOR</u>	AVE	MTCH
P. ABBOUD	27	233.4	55	616	5/76	1	22.81	12
K. BARRETT	21	92	33	358	5/54	1	17.05	8
M. POTTER	13	105.5	23	278	4/28		21.38	5
C. NOVOSEL	10	78	9	294	3/40		29.40	9
M. SHAW	8	56	10	185	4/34		23.13	8
N. ROSS	7	73.4	19	188	2/13		26.86	11
G. COWAN	6	25	3	75	4/46		12.50	2
J. WEILEY	5	58.5	14	151	2/18		30.20	6
J. RAFFERTY	4	23	3	63	2/2		15.75	6
R. LENARD	4	45	6	143	2/57		35.75	9
J. AITKEN	3	14.1	1	37	2/10		12.33	12
T. ROSS	3	20.1	3	46	2/25		15.33	3
C. RICHARDSON	3	21	3	55	2/44		18.33	2
T. AFFLECK	2	4	0	21	2/21		10.50	1
D. WOOD	2	15	7	34	2/34		17.00	1
R. HASSAIN	1	10	3	27	1/27		27.00	1
G. SANDERS	0	8	1	17	0/17		-	3
D. COSTIN	0	4	0	18	0/18		-	1
B. FRANKSTON	0	2	0	6	0/6		-	1

4TH GRADE OUTSTANDING PERFORMANCES 2004-05

BATTING

R. ANANDAPPA	187	V'S	SOUTHERN DISTRICTS
J. BELL	93	V'S	STRATHFIELD
	70	V'S	BURWOOD
M. SHAW	91	V'S	EPPING
	50	V'S	MACQUARIE UNI
G. COWAN	57	V'S	ROSEVILLE
T. ROSS	57	V'S	MACQUARIE UNI
J. RAFFERTY	56	V'S	SOUTH SYDNEY
C. NOVOSEL	50	V'S	SOUTHERN DISTRICTS

BOWLING

K. BARRETT	5 / 54	V'S	HOLROYD HILLS
	4 / 33	V'S	EPPING
	4 / 47	V'S	BURWOOD
P. ABBOUD	5 / 76	V'S	SOUTHERN DISTRICTS
	4 / 23	V'S	LINDFIELD
	4 / 43	V'S	SOUTH SYDNEY
M. SHAW	4 / 34	V'S	BURWOOD
M. POTTER	4 / 28	V'S	STRATHFIELD
	4 / 47	V'S	LINDFIELD
G. COWAN	4 / 46	V'S	ROSEVILLE

4TH GRADE 50+ PARTNERSHIPS 2004-05

1 - 0		400		
178	R. ANANDAPPA & C. NOVOSEL	3RD	v's	SOUTHERN DISTRICTS
98	J. BELL & M. SHAW	1ST	v's	STRATHFIELD
89	J. BELL & R. ANANDAPPA	2ND	v's	BURWOOD
77	M. SHAW & C. NOVOSEL	3RD	v's	MACQUARIE UNI
75	R. ANANDAPPA & J. WEILEY	4TH	v's	SOUTHERN DISTRICTS
74	A. FOWLER & J. RAFFERTY	1ST	v's	SOUTH SYDNEY
70	M. SHAW & C. NOVOSEL	4TH	v's	PENNANT HILLS
75	R. ANANDAPPA & J. WEILEY	4TH	v's	SOUTHERN DISTRICTS
74	A. FOWLER & J. RAFFERTY	1ST	v's	SOUTH SYDNEY
70	M. SHAW & C. NOVOSEL	4TH	v's	PENNANT HILLS
64	C. NOVOSEL & N. ROSS	3RD	v's	LINDFIELD
57	J. BELL & J. RAFFERTY	2ND	v's	STRATHFIELD
53	M. SHAW & T. ROSS	4TH	v's	MACQUARIE UNI
53	M. SHAW & T. ROSS	4TH	v's	MACQUARIE UNI

4TH GRADE STATISTICS FROM 1982-83

CENTURIES IN 4th GRADE: (29)

<u>CENTU</u>	RIES IN 4th GRA	DE :	(29)					
	T. SANDERSON	2	G. RYAN	1	G	. WESTERBERG	1	
	J. BELL	3	C. RYAN	1		. BETTIOL	1	
	A. FARLEY	1	D. HARVEY	1	Т	. ROSS	1	
	M. COTTER	1	C. ZAMMITT	1	В	. BERGAN	1	
	T. RICHARDS	1	D. FISHER	1	R	. HAKIM	1	
	W. SHEARGOLD	1	J. COOK	1	Ν	. DEERY	1	
	S. BLOMFIELD	1	R. PALAMINO	1	В	. EDWARDS	1	
	I. COWAN	1	W. SAUNDERS	1	R	. ANANDAPPA	1	**
	A. DOWNTON	1	D. METCALFE	1				
MOST	RUNS IN A SEAS	<u>ON :</u>		480		J. BELL		1998 - 99
MOST	WICKETS IN A S	EAS	<u>ON :</u>	38		A. JULIEN		1988 - 89
<u>BEST H</u>	BATTING AVERAG	<u> </u>		49.60		T.ROSS		1999 - 00
<u>BEST I</u>	BOWLING AVERA	<u>GE :</u>		6.54		R. JOHNSON		1985 - 86
MOST	<u>CATCHES IN A S</u>	EAS	<u>ON :</u>	24 14		I. BELL (Wkt-Kpi I. BELL (Fielder)	r)	2000 - 01 1997 - 98
<u>MOST</u>	MOST DISMISSALS IN A SEASON :					J. BELL (Wkt-Kpr (24 ct, 4 st)	r)	2000 - 01
HIGHE	HIGHEST INDIVIDUAL SCORE :					R. ANANDAPPA	**	2004 - 05
MOST	WICKETS IN AN	INN	INGS :	8/34	I. ZUBAK			1985 - 86
		,	TEAM SCORES	<u>5</u>				
<u>HIGHEST :</u>	FOR : 350 AGAINST : 7/42		v's LANE C v's SOUTH S		nal)			1984 - 85 1997 - 98
LOWEST :	FOR: 19 AGAINST: 30		v's BURWO v's EPPING	OD				1995 - 96 1988 - 89
	BEST PARTN	ERS	HIP FOR EACH	H WICI	KET			
<u>WKT</u> <u>SCORE</u>	PARTNERSHIP				0	PPONENT		<u>SEASON</u>
1ST 152	S. BLOMFIELD	&	W. SHEARGOLD		v's	STRATHFIELD		1986 - 87
2ND 278*	T. SANDERSON	&	G. RYAN		v's	STRATHFIELD		1986 - 87
3RD 182	G. WADE	&	G.WESTERBERG		v's	PENNANT HILLS	5	1982 - 83
4TH 139	T. RICHARDS	&	W. SHEPHERD		v's	LINDFIELD		1984 - 85
5TH 168	N. DEERY	&	I. COWAN		v's	WARRINGAH		2001 - 02
6TH 117	B. EDWARDS	&	M. HOLMES		v's	HOLROYD HILLS	5	2003 - 04
7TH 87	J.BELL	&	D. BETTIOL		v's	MACQUARIE UN	I	1995 - 96
8TH 87*	B. EDWARDS	&	T. SHAD		v's	ROSEVILLE		2003 - 04
9TH 90	D. DAWSON	&	S. BOWLES		v's	EPPING		2000 - 01
	J. AITKEN		P. ABBOUD			BURWOOD		2002 - 03

4TH GRADI	E MATC	CH ST	ATIST	ICS	SINCE	1967	- 68	
<u>WIN / LOSS RATIO AGAINST ALL OPPONENTS</u>								
OPPONENT	GAMES	FIRST	INNS	OUTI	RIGHT	DRAW	TIE	
	PLAYED	WIN	LOSS	WIN	LOSS			
BAULKHAM HILLS }}	13	6	3	1	0	2	1	
HILLS SHIRE	4	2	1	0	1	0	0	
BEXLEY }}	10	2	4	1	2	1	0	
CANTERBURY-BEXLEY	5	0	3	1	0	1	0	
BLACKTOWN	8	4	4	0	0	0	0	
BURWOOD	19	6	7	0	1	5	0	
CANTERBURY **	12	6	1	2	2	1	0	
EPPING	35	14	10	3	1	7	0	
LANE COVE	23	8	6	4	0	5	0	
LINDFIELD	24	7	11	1	1	4	0	
MACQUARIE UNI	20	6	6	1	1	6	0	
PENNANT HILLS	23	14	6	2	0	1	0	
ROSEVILLE	20	10	6	2	1	1	0	
SOUTH SYDNEY }}	15	1	10	0	1	3	0	
SOUTHERN DISTRICTS	3	0	1	1	0	1	0	
STRATHFIELD	23	12	7	2	0	2	0	
WARRINGAH	31	11	13	3	0	4	0	
WENTWORTHVILLE }}	10	2	3	3	1	1	0	
HOLROYD HILLS *	12	2	5	2	1	2	0	
GEORGES RIVER	3	1	0	1	0	1	0	
UNI NSW **	3	2	1	0	0	0	0	
SYDNEY UNI **	3	0	2	0	0	1	0	
CUMBERLAND **	2	1	1	0	0	0	0	
TOTALS	321	117	111	30	13	49	1	
SUMMARY :	TOTAL PL	AYED	321					
<u> </u>	TOTAL W		147	(45.8%)		
	TOTAL LC		124		38.6%)		
	DRAWN / T	'IED	50		15.6%)		
OLIADTED EINALS	PLAYED	4	WON	2	LOST	n		
QUARTER FINALS	FLAIED	4			V 0 LOS		AW 0	
SEMI FINALS	PLAYED	7	WON	1	LOST	5		
					VO LOS		W 1	
FINALS	PLAYED	1	WON	1	LOST	0		
		-			V 0 LOS		W O	
N.B. A winning / losi			by a team'	's positio	on on the			
table in the e			Ū.					
realits with this								
<pre>}} Wentworthville }} Baulkham Hills</pre>								
<pre>}} Bexley changed</pre>								
* Holroyd changed								

	5TH GRA	DE TEAM SCORES	S AND RESU	JLTS 2004	i - 05
ROUND	<u>OPPONENT</u>	<u>SCORES</u>			<u>RESULT</u>
1	BURWOOD	AUBURN BURWOOD	10/221 2/41		DRAW
2	HOLROYD HILLS	AUBURN HOLROYD HILLS	6/307 & 10/177 &	1/61 10/190	Won Outright
3	MACQUARIE UNI	AUBURN MACQUARIE UNI	WASH OU1		DRAW
4	BYE	AUBURN BYE	BYE		BYE
5	GEORGES RIVER	AUBURN GEORGES RIVER	10/308 10/118 &	10/128	Won Outright
6	BURWOOD	AUBURN BURWOOD	9/240 10/103 &	10/91	Won Outright
7	HOLROYD HILLS	AUBURN HOLROYD HILLS	5/229 10/102 &	10/125	Won Outright
8	LINDFIELD	AUBURN LINDFIELD	8/228 9/229		Loss First Innings
9	SOUTH SYDNEY	AUBURN South Sydney	10/92 10/298		Loss First Innings
10	MACQUARIE UNI	AUBURN MACQUARIE UNI	10/249 10/181		Won First Innings
11	BYE	AUBURN BYE	BYE		BYE
12	LINDFIELD	AUBURN LINDFIELD	10/188 5/197		Loss First Innings
13	GEORGES RIVER	AUBURN GEORGES RIVER	10/239 8/241		Loss First Innings
14	SOUTH SYDNEY	AUBURN SOUTH SYDNEY	WASH OU1		DRAW
SEMI	LINDFIELD	AUBURN LINDFIELD	10/328 10/150		Won First Innings
FINAL	MACQUARIE UNI	AUBURN MACQUARIE UNI	10/259 10/156		Won First Innings

-FIFTH GRADE CAPTAIN'S REPORT-

Mission accomplished! That is probably the best way to describe the Auburn 5th Grade team's 2004/05 season. We began with the goal of winning our competition and achieved this with a combination of dominating cricket in the first half of the season followed by a frustrating second half.

On reflection the season was very much like a Shakespearean play, with an opening act, followed by the middle and then the close. Fortunately for the team, there was to be no tragedy at the finish. By Christmas we were clear leaders having gone undefeated including maximum points in four games. However, it is now apparent that we took some time to get over our New Year 'hangover', only managing one victory on the run into the semi-finals. Oddly enough this was against the eventual minor premiers and Grand Finalists, Macquarie Uni.

We then puckered up for the finals series, where the team managed to play the sort of cricket I knew we were capable of playing but had been looking for all season. The youngest teams in the 5th Grade competition belied their age and were ruthless in the semi-final against Lindfield, crushing the opposition by 178 runs. After winning the toss and putting the opposition into bat we were in a spot of bother with Lindfield at 1/95, before that man David 'Eminem' Wood stole the microphone and almost the show with 6/36 off 12.2 overs as Lindfield were eventually dismissed for 150 runs. He was well supported by the team who fielded well and backed up by his fellow bowlers, in particular the very enthusiastic Joey Jindra who picked up 3/22 off 9 overs.

In reply our openers, Grant 'the Colonel' Sanders and John 'Mini-Me' Frendo got us a way to a comfortable start with a 55 run partnership. In came Dave 'Shakespeare' Costin, who after a promising start to the season was facing his own tragic ending. However, instead of taking pen to paper to rewrite the script, Dave took bat to ball making his season (and Auburn career) high 85. Along the way Dave was ably supported by David Wood (60), Aaron Vella (30) and Rob Lenard (30) as Auburn amassed a 5th Grade record innings total of 328 runs.

On a personal note, this was probably the sweetest victory of the season for me given my close friendship with the Lindfield team and having failed to win either match against them during the regular season. Revenge is sweet!

The GF - this is what the fans have come to see, Rouillo's young pups putting it all on the line in a winner take all contest. Having finished second in the preliminary competition and playing against the Minor Premiers it was up to Auburn to make the running of the game. My plan was to put the opposition in and roll them for a paltry total, then bat until Anzac Day! That plan went to hell when I lost the toss and the shrewd Macquarie Uni captain sent us in to bat first despite what looked a good batting track.

Our openers, Sanders and Frendo again got us off to a solid start making a 57 run opening partnership before Johno was the first to go for a well compiled 29. In came MOM from the semi-final Dave Costin, who walked out shortly after for 4. When we lost Grant for 28 we were 3/77 of 31 overs and teetering on the edge of long hard struggle. Step in that man again, David Wood (51), who was joined by his partner in crime Aaron 'the Ordinary Bloke' Vella (51), as the pair amassed a wonderful (and captain reviving) 103 run partnership. The dismissal of David sparked a collapse of sorts as we lost 6/43 and again found ourselves on the edge and 9/223.

Last man to the crease to join young first season recruit Michael 'the hair' Croucher was Joe Jindra - based on previous form during the season 223 was to be our final score. However, the pair (and in particular Joe) surprised all with an entertaining and vital 36 run last wicket stand. Michael was the last wicket to fall for 35 with Joe making a season high 14 not out as we finished on 259.

We had 5 overs left to conclude day 1, a wicket or two before stumps would give us the points psychologically. Young Croucher step up to the plate and delivered that all important blow as Macquarie Uni finished the day on 1/11.

Day 2 and Croucher picked up were he left off picking up two more early wickets with easily his best (and fastest) bowling spell of the season. Much credit for this must go to the Colonel who took 2 awesome catches at first slip. At 3/11 things were looking good but the Macquarie Uni batsmen fought back putting on a 4th wicket 52 run partnership before Woody made the vital breakthrough (4/66).

The fate of the match rested with the bat of the Macquarie Uni No. 5 bat, Cooke, who was causing me as much heartache as was our fielding and bowling. We lost our way a bit and with Cooke on fire I new it was going to take something special to tip the scales our way. I through the ball to young Croucher for his second spell of the day. This was quite possibly quicker than his first, and my prayers were answered as he picked up two more wickets.

Rob Lenard then chimed in with a wicket leaving Macquarie Uni 7/114, however, as long as Cooke was at the crease we were unable to relax. Another blow, this time in favour of Macquarie Uni as young Croucher was unable to contain his enthusiasm and was asked by the umpires to have a spell from bowling for the rest of the day. Michael finished with the figures of 5/20 off 10.1 overs. I decided to step up an finish the over and on the final ball delivery an unplayable jaffa that the Macquarie Uni skipper could only sky of the leading edge to the 'safe as a bank' Josef Jindra. That man Woody then did it again with a mesmerising delivery that got around the danger man's legs and went onto the wood work. An amazing delivery! Cooke made a dangerous 75 runs and Macquarie Uni were 9/125. Some big hitting from their No. 10 batsmen (Bird)

caused some minor palpitations but the end was inevitable as Joe picked up the last wicket and Macquarie Uni were dismissed for 156, giving Auburn victory by 103 runs.

It was a great way to finish off what was a times a frustrating, at other times depressing but ultimately rewarding season. I am very proud of what the team achieved, as well as seeing all everyone contribute at some point with an stand-out individual performance or effort. Some of the highlights include:

- *Rob Lenard 102 n/o and 3/14 and 3/13 against Holroyd Hills
- *Micheal Croucher 52 and 42 n/o (on debut) against Holroyd Hills.
- *Craig Richardson 54 against Georges River.
- *Ashley Vella 65 (on debut) against Georges River.
- ***Paul Costin -** 66 against Georges River.
- *Josef Jindra 4/34 off 12 overs against Georges River.
- *Paul Costin 5/21 off 8 overs against Burwood.
- ***Yours Truly -** 100 n/o against Burwood.
- *Rouillo's 47 and 4/5 off 3.4 overs against Holroyd Hills.
- *Captain Cranky 58 off 37 balls against Lindfield.
- *Grant Sanders 4/55 of 18 overs (straight) against South Sydney.
- *John Frendo 51 against Macquarie Uni.
- *Grant Sanders 68 against Georges River.

Two individuals have not been mentioned in the list of notable highlights for a couple of reasons, one, they are both ordinary blokes and two, because their performances across the entire season warrant a special mention.

The first is Aaron Vella. He scored 320 runs from 10 innings (1 n/o) at an average of 35.56 including 4 half-centuries. He also contributed behind the stumps not only with the gloves but his enthusiasm, commitment and competitive nature. Unfortunately he lost points because dropped a catch off my bowling against Georges River!

The second individual who deserves special mention is David Wood. David rejoined the club after a short period away from the game, during a difficult period in his personal life. David's potential and brilliance is known by all but this has also created a burden on him and at times he has struggled to deal with the expectations placed upon him. I was grateful when he accepted my offer to come back to Auburn and just enjoy himself with no strings attached.

This formula obviously worked well for David as he proceeded to dominate with both bat and ball. David's individual stats standout from his fellow team mates - 373 runs from 9 innings (1 n/o) at an average of 46.63 with a highest score of 75. David's last 7 innings in fact produced 6 half-centuries. David was also the leading wicket taker in 5th Grade with 31 wickets at an average of 13.48. I believe that having two consistent performers in David at No. 4 and Aaron at No. 5/6 was a big part of 5th Grade's success this season, and also helped many of their team mates excel at various stages throughout the season.

In closing, I would like to acknowledge and thank several people for their support of both me individually and the team during the season.

1. J.A. for his assistance his tortuous warm-up drills during the Grand Final and his words of advice to me personally throughout the season.

2. To Paul Sullivan, Jason Dowling, Scott Philipson and the other 1st Graders who came down to support us at various stages during the Grand Final - I know that it meant a lot to the team and to me in particular.

- 3. To Mr. & Mrs. Croucher, Mr. & Mrs. Vella and Mr. Starc for their help and support during the season.
- 4. Tony Jordan for his encouragement and wisdom, and for being a true team man.
- 5. Michael Wood for inspiring me to become a 'Captain Cranky'.
- 6. To all the Auburn team Captain's for making my job as Chairmen of Selectors so easy.
- 7. To my long-suffering partner, Tatiana, for her patience.
- 8. To No. 11 Mirwais Waseeq, for not getting out when I was on 99 in my maiden Century innings!
- 9. To the Holroyd Hills team for proving that I can bowl!

And finally to all the players who contributed to success of the 5th Grade team during the season, you are truly the most ordinary bunch of blokes I have ever had the misfortune to play with but I thank you for making this season my most rewarding and enjoyable ever.

Regards, Marc Rouillon 5th Grade Captain (aka Captain Cranky / Rouillo)

5th Grade Player Profiles

John 'Mini Me' Frendo (174 runs @ 17.4, HS - 51)

Johno's season was a mixed bag, punctuated by some poor early season form. However, things started to turn around for young Johno when he made the wise decision to model himself on his inspirational captain! On a serious note, I believe he is capable of moving up the Grades although this will require commitment and training.

Grant 'The Colonel' Sanders (229 runs @ 32.71, HS - 68 / 5 wickets @ 34.60)

After many seasons with the Club Grant finally has a premiership under his belt. This is just reward for a good Clubman and a good bloke. In a very young team Grant's age and experience was invaluable although under-utilised by his captain.

David 'Shakespeare' Costin (206 runs @ 20.60, HS - 85 / 10 wickets @ 20.50)

In his first full season with the Club baby Costo's had his ups and downs. Dave is very much a confidence player who is capable of delivering some of the best leg-spin bowling I have seen. Dave's dicky shoulder really affected his performances with the ball, which I think flowed onto his batting. David was one of the better fieldsmen in the team whose commitment could not be questioned. With a bit more self-belief and backing his own ability Dave will continue to be a valuable asset to the Club.

David 'Eminem' Wood (373 runs @ 46.63, H.S. - 75 / 31 wickets @ 13.48)

Forming one half of the middle order foundation there was almost always guaranteed excitement when David came to the crease. Although he is an exceptional stroke-maker, his most impressive innings for mine was against Macquarie Uni where he showed great patience and tenacity against some tight bowling on a slow and difficult wicket. Another very committed and passionate player, I encourage David to ignore the expectations of those around, enjoy himself and accept that sometimes things don't always work to plan.

P.S. The plumbers from Ron Routely Oval at Burwood would like to thank David for the overtime!

Aaron Vella (320 runs @ 35.56, H.S. - 54)

The other half of the middle order foundation, Aaron is not the most naturally gifted cricket player but he has a big heart and a determination to do his very best. He is rarely satisfied with his personal performances and always strives for improvement. With this sort of drive and passion I am sure that he will continue to do well both on and off the cricket field.

Ashley Vella (131 runs @ 23.60, H.S. - 65 / 8 wickets @ 13.50)

Vella Jr. was a welcome fill-in who became a valuable member of the team. Was at times fearless with the bat but at other times he showed seemed to lack confidence. His debut against Georges River was match winning effort but it set a very high standard that he sometimes failed to maintain. With more opportunities and experience will gain the confidence and consistency needed to develop into a valuable asset for the Club.

Michael "The Hair" Croucher (212 runs @ 26.50, H.S. - 52 / 14 wickets @ 17.14)

One of the unluckiest opening bowlers I have ever seen, Michael started his Auburn career as a fill-in opening bat, showing his passion for the leg-side shots while scoring 52 and 42 n/o against Holroyd Hills. Michael has a great deal of potential, which at times seemed to be wasted on his 5th grade opponents. Was

justly reward in the GF taking 5/20 before getting the coat-hanger from the umpire. I am looking forward to watching Michael develop into a potent and attacking opening bowler in the future.

Josef "I Can Bat" Jindra (45 runs @ 6.43, H.S. – 14 / 19 wickets @ 17.63)

Joey played the comedy relief role in the team. Problem was most of the time we were laughing at the poor fella. He spent most of the season trying to convince me he could bat but waited until the GF to show me a tiny glimpse. Joe has the ability to deliver the unplayable delivery but his lack of inconsistency is what is currently holding him back from playing at a higher level.

Mirwais Waseeq (11 runs @ 2.20, H.S. – 5 / 9 wickets @ 30.33)

Mirwais' statistics belie his contribution to the team. He is an enigma who I still haven't quite figured out. What I do know is that he gives 150%, runs like a hare across the outfield and most importantly is one of the most polite and respectful kids I have ever seen! I enjoyed having Mirwais in my team and would encourage him to maintain his commitment, which I am sure will reap him many rewards.

Rob Lenard (195 runs @ 65.00, H.S. – 102 n/o / 9 wickets @ 12.89)

Robbie took his chances when they came to him both at the beginning and end of the season. After scoring 102 n/o early in round 2 spent most of the season in 4th Grade. Was given an opportunity to play in the Semi Final due to unavailability of other players and proved to be a valuable asset during the finals. Rob is a very intelligent cricketer for someone of his age and I believe his cricketing career is only limited by his desire and commitment.

Tony Jordon (38 runs @ 6.33, H.S. - 17)

Tony would probably describe his season as frustrating. Had limited opportunities to show his worth and was hampered by injury mid-way through the season. Although this was Tony's first season with the Club his experience and cool head were invaluable to me, especially with such a young team. I admired Tony's team spirit and would like to thank him for his support and help throughout the season.

Craig "Richo" Richardson (107 runs @ 21.40, H.S. – 54 / 4 wickets @ 26.25)

Craig's season was unfortunately cut short by an injury during soccer practice, as I understand it. Craig's performances were a bit of a mixed bag but it is clear that he has a lot of potential. At times he suffered from a lack of confidence, particularly with his bowling, which I believe was at least partly caused by his inability to get to training. If Craig can rearrange his schedule and get to training then he will no doubt enjoy much more success.

Mitchell Starc (51 runs @ 25.50, H.S. – 28 / 5 wickets @ 17.80)

I cannot speak highly enough of Mitchell, both as a cricketer and as person. He is a terrific young man with more potential than I could imagine. Circumstances conspired against me and I was unable to find a spot for him in the finals but he took this extremely well and gave the team his full support during the finals. My pick as a star of the future, my only concern is that we will lose him to Grade before too long.

Mark Cotter (34 runs @ 11.33, H.S. - 15)

The stats really do not tell the whole story for Mark. Despite my initial doubts his contribution and support were exemplary and my only wish is that he had managed to play more games. His experience and knowledge were of great benefit and were indeed highly valued. Thanks Mark.

FIFTH GRADE AVERAGES

2004 - 05

<u>BATTING</u>

	NAME	<u>RUNS</u>	INNS	NO	<u>50</u>	<u>100</u>	HS	CTCH	ST	AVE	MTCH
D.	WOOD	373	9	1	6	0	75	3		46.63	9
А.	VELLA(Aaron)	320	10	1	4	0	54	5	2	35.56	10
М.	ROUILLON	314	10	1	1	1	100 x	5		34.89	11
G.	SANDERS	229	7	0	1	0	68	5		32.71	7
М.	CROUCHER	213	9	1	1	0	52	1		26.62	8
R.	LENARD	210	6	3	0	1	102 x	0		70.00	5
D.	COSTIN	206	10	0	1	0	85	4		20.60	10
J.	FRENDO	174	10	0	1	0	51	4		17.40	10
А.	VELLA(Ashley)	131	7	2	1	0	65	0		26.20	8
C.	RICHARDSON	107	5	0	1	0	54	2		21.40	5
Р.	COSTIN	106	2	1	0	0	66 x	1		106.00	2
N.	ROSS	68	1	0	1	0	68	0		68.00	1
D.	GAUCI	53	6	0	0	0	18	0		8.83	6
М.	STARC	51	3	1	0	0	28 x	0		25.50	3
J.	JINDRA	45	10	3	0	0	15	2		6.43	10
T.	JORDAN	38	6	0	0	0	17	2		6.33	7
М.	COTTER	34	4	1	0	0	15 x	2		11.33	4
М.	DENHAM	29	1	0	0	0	29	0		29.00	1
М.	WASEEQ	11	7	3	0	0	5	0		2.75	11
T.	AFFLECK	6	1	1	0	0	6 x	0		-	1
R.	HASSAIN	5	1	0	0	0	5	0		5.00	1
T.	ROSS	1	1	0	0	0	1	0		1.00	1
А.	MIHALJ	1	1	0	0	0	1	0		1.00	1

Γ	FIFTH	GRADE		VER	AGES		2004 -	05]	
	BOWLING									
	NAME	<u>WICK</u>	<u>0</u>	M	RUN	BEST	<u>5FOR</u>	AVE	MTCH	
D.	WOOD	31	129	13	418	6/36	2	13.48	9	
J.	JINDRA	20	111.3	17	335	4/34		16.75	10	
М.	CROUCHER	14	83.1	17	240	5/20	1	17.14	8	
P.	COSTIN	11	33	10	86	5/21	1	7.82	2	
R.	LENARD	9	38	5	116	3/13		12.89	5	
D.	COSTIN	9	44.5	5	205	3/9		22.78	10	
A.	VELLA(Ashley)	8	39	6	108	2/9		13.50	8	
М.	WASEEQ	8	85	13	273	2/12		34.13	11	
М.	ROUILLON	5	13.4	4	51	4/5		10.20	11	
T.	AFFLECK	5	9.5	1	58	3/45		11.60	1	
М.	STARC	5	28	4	89	2/21		17.80	3	
G.	SANDERS	5	45	7	158	4/55		31.60	7	
C.	RICHARDSON	4	30	6	105	2/14		26.25	5	
D.	GAUCI	2	33	8	97	1/5		48.50	6	
J.	FRENDO	0	5	0	15	0/15		-	10	
A.	VELLA(Aaron)	0	4	0	17	0/17		-	10	
R.	HASSAIN	0	2	0	16	0/16		-	1	
N.	ROSS	0	1	1	0	-		-	1	

	BATTING			
R. LENARD	102*	V'S	HOLROYD-HILLS	
M. ROUILLON	100*	V'S	BURWOOD	
M. ROUILLON	58	V'S	LINDFIELD	
D. COSTIN	85	V'S	LINDFIELD	
D. WOOD	75	V'S	LINDFIELD	
D. WOOD	60	V'S	LINDFIELD	
D. WOOD	52	V'S	LINDFIELD	
D. WOOD	51*	V'S	HOLROYD-HILLS	
D. WOOD	51	V'S	MACQUARIE UNI	
D. WOOD	51	V'S	MACQUARIE UNI	
G. SANDERS	68	V'S	GEORGES RIVER	
N. ROSS	68	V'S	BURWOOD	
P. COSTIN	66*	V'S	GEORGES RIVER	
A. VELLA (Ashley)	65	V'S	GEORGES RIVER	
C. RICHARDSON	54	V'S	GEORGES RIVER	
A. VELLA (Aaron)	54	V'S	LINDFIELD	
A. VELLA (Aaron)	52	V'S	HOLROYD-HILLS	
A. VELLA (Aaron)	51	V'S	MACQUARIE UNI	
A. VELLA (Aaron)	50	V'S	BURWOOD	
	BOWLING			
D. WOOD	6 / 36	V'S	LINDFIELD	
D. WOOD	5 / 19	V'S	BURWOOD	
D. WOOD	4 / 30	V'S	GEORGES RIVER	
D. WOOD	4 / 50	V'S	MACQUARIE UNI	
M. CROUCHER	5 / 20	V'S	MACQUARIE UNI	
P. COSTIN	5 / 21	V'S	BURWOOD	
P. COSTIN	4 / 35	V'S	GEORGES RIVER	
M. ROUILLON	4 / 05	V'S	HOLROYD-HILLS	
G. SANDERS	4 / 55	V'S	SOUTH SYDNEY	
J. JINDRA	4 / 30	V'S	GEORGES RIVER	

5TH GRADE 50+ PARTNERSHIPS 2004-05

131	P. COSTIN & Ashley VELLA	9TH v	's GEORGES RIVER
109	D. WOOD & D. COSTIN	3RD v	's LINDFIELD
106	G. SANDERS & M. CROUCHER	1ST v	's GEORGES RIVER
103	D. WOOD & Aaron VELLA	4TH v	's MACQUARIE UNI
102	R. LENARD &	4TH v	's HOLROYD HILLS
98	J. FRENDO & G. SANDERS	1ST v	's MACQUARIE UNI
86	M. ROUILLON & D. WOOD	3RD v	's MACQUARIE UNI
81	M. DENHAM & M. CROUCHER	1ST v	's HOLROYD HILLS
80*	D. WOOD & Aaron VELLA	6TH v	's HOLROYD HILLS
77	M. ROUILLON & Ashley VELLA	6TH v	's LINDFIELD
70	D. COSTIN & Aaron VELLA	4TH v	's LINDFIELD
68	D. COSTIN & N. ROSS	3RD v	's BURWOOD
66	D. COSTIN & C. RICHARDSON	3RD v	's GEORGES RIVER
66	D. WOOD & M. COTTER	4TH v	's LINDFIELD
61	M. CROUCHER & R. LENARD	2ND v	's HOLROYD HILLS
61	Aaron. VELLA & P. COSTIN	6TH v	's BURWOOD
57	J. FRENDO & G. SANDERS	1ST v	's MACQUARIE UNI
55	J. FRENDO & G. SANDERS	1ST v	's LINDFIELD
54	M. ROUILLON & G. SANDERS	1ST v	's HOLROYD HILLS

5TH GRADE STATISTICS FROM 1998-99

CENTURIES IN 5th GRADE: (12)

		<u> </u>			
	D. ARTHUR	2	J. BE	LL 1	
	T. ROSS	2	G. RY		
	B. FRANKSTON	2 1		CHOLES 1	
	J. AFFLECK	1	**** R. LE		
	N. WILLOUGHB	1	**** M. RO	DUILLON 1	
MC	OST RUNS IN A SEAS	<u>ON :</u>	558	D. ARTHUR	2001 - 02
MO	<u>DST WICKETS IN A S</u>	EASON :	31	D. WOOD	**** 2004 - 05
	<u>ST BATTING AVERAC</u> IIN 8 INNINGS)	<u> </u>	83.50	J. AFFLECK	2001 - 02
BE	ST BOWLING AVERA	<u>GE :</u>	11.74	M. POTTER	2000 - 01
MC	<u>DST CATCHES IN A S</u>	EASON :	32	D. ARTHUR (Wkt-K	or) 2001 - 02
<u>MC</u>	<u>DST DISMISSALS IN A</u>	<u>SEASON :</u>	36	D. ARTHUR (Wkt-K _F (32 ct , 4 st)	or) 2001 - 02
HIC	<u>GHEST INDIVIDUAL S</u>	SCORE :	170*	T. ROSS	2002 - 03
<u>MC</u>	<u>OST WICKETS IN AN</u>	<u>INNINGS :</u>	7 / 35	J. KING James)	2001 - 02
	r 	FEAM SC	<u>ORES</u>		
HIGHEST	T: FOR: 10 /2	328 v's	LINDFIELD		**** 2004 - 05
	$\frac{1}{\text{AGAINST}} = 372$		LINDFIELD		2003 - 04
			LINDFIELD		2003 - 04
LOWEST	: FOR: 50	0 v's	NORTH SYDNE	V	1998 - 99
	AGAINST : 18	8 v's	PENNANT HILL	3	1999 - 00
	BEST PARTN	<u>ERSHIP_F(</u>	OR EACH WIG	<u>CKET</u>	
<u>wkt</u> <u>sc</u>	ORE PARTNERSHIP			<u>OPPONENT</u>	<u>SEASON</u>
1ST 1	51 D. ARTHUR	& W. SAUN	DERS v's	ROSEVILLE-GORDON	2001 - 02
	202 T. ROSS	& S. MORT		LINDFIELD	2002 - 03
	.09 D. WOOD	& D. COSTI		LINDFIELD	**** 2004 - 05
	36 S. STEPHENS	& T. ROSS	v's	SOUTH SYDNEY	2002 - 03
	25 J. AFFLECK	& J. KING (MACCABI	2001 - 02
6TH 1	44 N. DEERY	& S. DESIL	VA v's	CANT-BEXLEY	1999 - 00
7TH 1	50 M. SCHOLES	& G. LANG	FORD v's	MACQUARIE UNI	2003 - 04
8TH 7	76 M. ROUILLON	& M. TREM	IAINE v's	MACQUARIE UNI	1999 - 00
1					

 9TH
 131
 P. COSTIN
 & ASHLEY VELLA
 v's
 GEORGES RIVER

 2004 - 05

 10TH
 66
 M. COTTER
 & Q. HUSSEIN
 v's
 SOUTH SYDNEY
 2003 - 04

10TH

5TH GRADE MATCH STATISTICS SINCE 1998-99

WIN / LOSS RATIO AGAINST ALL OPPONENTS

OPPONENT	GAMES					DRAW	T]
	PLAYED	WIN	LOSS	WIN	LOSS		
BALMAIN	2	2					
BURWOOD	4	1		1	1	1	
CANTERBURY-BEXLEY	3	1	1		1	-	
EASTERN SUBURBS	3	1	1		-	1	
LINDFIELD	8	4	4			1	
MACCABI	7	1	3		2	1	
MACQUARIE UNI	7	4	5 1		-	2	
NORTH SYDNEY	2	•	1		1	-	
PENNANT HILLS	5	1	1	2	1		
PETERSHAM	3	•	1	-	-	2	
RANDWICK	3		1		1	1	
ROSEVILLE	3	2	1		1	1	
SOUTH SYDNEY	7	1	5			1	
SOUTH SYDNEY 2	1	1	5			1	
SOUTHERN DISTRICTS	0					FORFEIT	
SYDNEY UNI	1		1			FURTERI	
UNI NSW	2		2				
BLACKTOWN(1)	8	1	4		1	2	
HOLROYD	3	1	-	2	T	4	
EPPING	3 2	1	1	4			
STRATHFIELD	2 1	1	1				
LINDAELO	1	1					
ROSEVILLE GORDON	3	1		1		1	
BLACKTOWN(2)	3 2	1	0	0	1	1	0
GEORGES RIVER	6	0 3	0	1	0	1	(
UTS BALMAIN 1	0 2	3 0	1	0	0	1	C C
UTS BALMAIN 2	2 1	1	0	0	0	0	(
UIS DALMAIN Z	1	1	U	U	U	U	U
TOTALS	90	28	30	7	9	16	0
SUMMARY :	TOTAL P						
	TOTAL W	ON	35	(38.9%)	
	TOTAL L	OST	39	(43.3%)	
	DRAWN /	TIED	16	(17.8%)	
SEMI FINALS AND FINAL	LS						
QUARTER FINALS	PLAYED	0					
<u>SEMI FINALS</u>	PLAYED 2 WON 1 LOST 1 WINNING DRAW 0 LOSIN						N 0
FINALS	PLAYED	1	WON	1	LOST	0	
INDICATES TEAMS ENTERED INDICATES TEAMS ENTERED		-					

	U/24 GRADE	(FRANK GRAY	SHIELD) RESUL	TS 2004 - 05
<u>ROUND</u>	<u>OPPONENT</u>		<u>SCORES</u>	<u>RESULT</u>
1	STRATHFIELD	AUBURN STRATHFIELD	10/187 5/222	Lost First Innings
2	SOUTHERN DISTRIC	TS AUBURN SOUTHERN DISTRIC	9/230 CTS 10/124	WON IST INNINGS
3	SOUTH SYDNEY	AUBURN SOUTH SYDNEY	7/281 10/179	WON IST INNINGS
4	WARRINGAH	AUBURN WARRINGAH	10/168 10/203	Lost First Innings
5	ROSEVILLE	AUBURN ROSEVILLE	7/220 7/217	WON IST INNINGS
6	LINDFIELD	AUBURN LINDFIELD	4/165 10/162	WON IST INNINGS
7	GEORGES RIVER	AUBURN GEORGES RIVER	1/155 10/154	WON IST INNINGS
SEMI FINAL	WARRINGAH	AUBURN WARRINGAH	10/194 10/195	Lost First Innings

-U24 GRADE CAPTAIN'S REPORT-

HEY EAGLES!!!!!!!!! And there we have it, the end to yet another under 24's season; a year of fun, enjoyment success and disappointment. The squad for 2004-2005 was as strong as ever and had aspirations of taking out the crown as this year's Under 24's champions, but once again it wasn't to be. The penultimate game was once again the hurdle causing our downfall for the third year in succession. The green and gold of Auburn was seen as a serious threat to take out the competition by other clubs at the season's beginning, and we proved this by finishing third after the preliminary rounds.

The season started off on the wrong foot with a first game loss to Strathfield. The boys hit back with a strong win against Southern Districts. Round 3 saw us travel to South Sydney to face test cricketer, Travis Friend. Not knowing what to expect, the side was nervous yet excited at the chance to play against a player of such status. Ben Donaldson made no friends when he decided to win the toss and bat, throwing Byron Frankson and Matty Treloar in the firing line. To their credit they started well until Byron edged a ball off Travis. Did he wait for the umpire's decision?? No. Did he walk?? No. Byron ran faster off that ground than Collo chasing a Mr Whippy van. Matty wore the scars of battle but got his own back by claiming his first test scalp. Neil was relieved that he didn't have to face him and J No was glad he got the chance but was disappointed when he didn't actually see a delivery.

We finished the innings on a winning score of 6-281, beating our Auburn Club record of 4-267 set against Epping last year. Donaldson scoring 139 not out, also breaking his own highest score and the Auburn Club record of 122 set last year against Southern Districts.

Round 4 took us to Weldon Oval to play an undefeated Warringah. Set 203 to win the Eagles were on target for victory but fell short, losing our last 6 for 22. In round 5 Ben Treloar bought up his first century for the club scoring an unbeaten 121 from 132 deliveries vs Roseville. Moving to the top of the order, Ben steered the team towards a much needed victory with an innings of maturity and patience in a must win game. Shan 'Showtime' Rana with 49 showed great support in a partnership of 118, a new record for the sixth wicket in U24's.

Convincing victories against Lindfield and Georges River placed us in third position coming into the finals series. With a washout in the quarter final we drew Warringah in the semi at Weldon Oval.

Losing yet another toss and having to field, Auburn had Warringah 6/95 and on the ropes. Iain Cowan and Shan were the pick of the bowlers, Andrew 'Dugong' Baker also bowled well but without luck. Cowan finished with figures of 4/36 and after rounds of dress rehearsals, Showtime finally put on his best performance when it counted taking 5/22. Unfortunately the rest of the bowling was quite ordinary, letting the Greenies off the hook, allowing them to post a score of 195.

We started the chase solidly but rather slowly being 1/55 off 20. The loss of a few of the top order batsman saw Ben 'Chook' Treloar and Shaun Freeburn needing 100 runs to win with 6 wickets in hand and the run rate climbing above 6. A sensational partnership of shot making and running between the wickets was bought to an end when Shaun was dismissed for 42. Chooky followed soon after for 78, leaving it up to the tail to wag and get us into the final. The wickets of Deery, Rana and Frankson all fell cheaply leaving Neil and Dugong needing just 9 to win off 3 overs. With just 2 to win off 5 balls Neil was run out and the chances of reaching the final had slipped through our fingers, our last 6 wickets fell for just 28. Another devastating loss yet of the best games of cricket you could wish to see.

Of the three games that we lost during the season, two of them were to Warringah. On both

occasions we batted second and were in the box seat and should have won, but losing 6/22 and 6/28 in each game, it must be said that we didn't deserve to. Warringah went on to win and be the well deserved champions of the U24's competition for this year.

Ben Donaldson and Ben Treloar were the pick of the batsmen this year followed by Shaun Freeburn, Matty Treloar, Jason Novosel and Shan Rana who contributed well. In the bowling department, Iain Cowan was the pick of the medium pacers and Andrew Baker the best of the spinners. Cowan's 10 wickets at an average of 19 does not reflect how well he bowled throughout the series. He bowled without luck and created pressure with economical bowling early on in the innings. Baker was adamant he was going to break the 24's bowling record and was on target early in the season. Baker's 12 wickets at 15 were exceptional figures and well deserved, by far an under rated and under used bowler in the longer form of the game. It will be difficult to fill the spot that Bakes leaves in the team next year.

Shan saved his best til last and sneaked past Baker to take 13 wickets. Neil and Matty also supported these guys well. The team however lacked a genuine fast bowler and it was unfortunate that James Rafferty was unfit as he would have been an asset to this side.

Shaun once again broke his record for the most dismissals in a series. His 12 catches and 6 stumpings beat the record he set last year of 14 dismissals. Imagine how many he would have if he caught with two hands.....

Chris Novosel, Pete Abboud and Matty Shaw showed what type of a team spirit that the U24's has created. It would be a perfect sport if we could play as many players as possible, but unfortunately there are always players that have to miss out. With such a wealth of young talent available to choose from, leaving players of such potential out of any game is a selector's nightmare. The success of this team is due to us being exactly that, A TEAM. The attitude of these players is a benchmark for the rest of the side and the respect that they gain from their fellow team mates is an attribute that is hard to find.

On behalf of the team I would like to thank Raoul Barbon for his time and effort in managing the side and making things run smoothly on a Sunday morning. I'm sure his disappointment of our loss was short lived after the news that his CIRCLE OF FRIENDS at Warringah had taken the trophy. I would also like to thank his able assistant Glenn Pennycook, who helped out when he could.

We can't thank enough the parents and club people who make playing so easy. The Novosel, Treloar and Frankson families for their ongoing efforts again this year providing food and beverages at home and away games and treating us like royalty, we truly are spoilt. To Ron Eager, Dave Tribolet, Peter Philipson, Mike Wood and Don Rose for supporting our team, watching, scoring and doing what they can to help us, thank you.

Last of all I would like to thank the team for making it such a joy to turn up and play cricket every Sunday. Hopefully 2005-2006 is as enjoyable as this year. More fun, more jokes, more runs, more wickets, more pommies and hopefully more success with the same squad of guys. I look forward to sharing my Sunday's with you all again next year when hopefully we will Rise Up and take that trophy!!!

Ben Donaldson

U/24's Captain

	UNDER 24 CO	OMPETITI	ON A	VER	AGES	2004 -	05	
		BATTI	<u>NG</u>					
	PLAYER	<u>RUNS</u>	<u>INN</u>	<u>NO</u>	<u>HS</u>	AVE	<u>CTCHS</u>	<u>МТСН</u>
B.	DONALDSON	354	7	2	139*	70.80	4	7
М.	TRELOAR	228	7	1	78	38.00	2	7
B.	TRELOAR	202	7	1	121*	33.67	5	8
S.	FREEBURN	162	7	1	42	27.00	14(+5)	8
J.	NOVOSEL	117	6	2	30*	29.25	1	7
S.	RANA	112	6	3	49	37.33	2	8
B.	FRANKSTON	84	5	0	59	16.80	1	5
N.	DEERY	73	5	1	31	18.25	0	7
I.	COWAN	62	6	0	25	10.33	5	7
N.	JONES	16	4	0	15	4.00	0	6
A.	BAKER	15	4	1	9	5.00	3	8
C.	NOVOSEL	4	1	0	4	4.00	0	2
P.	ABBOUD	4	3	1	4*	2.00	3	5
М.	SHAW	3	3	0	2	1.00	1	3
		BOWL	ING					
	PLAYER	<u>WKTS</u>	<u>OVERS</u>	<u>M</u>	<u>RUNS</u>	AVE	<u>BEST</u>	MTCH
S.	RANA	15	63.1	7	254	16.93	5/22	8
A.	BAKER	11	52.1	7	166	15.09	4/44	8
I.	COWAN	10	60.1	8	179	17.90	4/19	7
M.	TRELOAR	8	56	9	192	24.00	2/20	7
N.	JONES	6	38	4	140	23.33	2/25	6
B.	TRELOAR	6	30.4	2	144	24.00	3/34	8
B .	DONALDSON	5	28.5	4	101	20.20	2/12	7
P.	ABBOUD	2	25	3	105	52.50	1/23	5
C.	NOVOSEL	1	9	0	36	36.00	1/17	2
	BEST BATTING	PERFORM	ANCES					_
	DONALDSON	139*	v's		SOUTH			
	DONALDSON	76	v's			ES RIVER		
	DONALDSON	45	v's		LINDFIE			
B.	TRELOAR	121*	v's		ROSEVI			
	TRELOAR	78	v's		WARRIN			
	TRELOAR	62*	v's			ES RIVER		
	TRELOAR	47	v's		LINDFIE			
	FRANKSON	59	v's		STRATH			
	RANA	49	v's		ROSEVI			
	RANA	42*	v's		STRATH			
S.	FREEBURN	42	v's		WARRIN	NGAH		
	BEST BOWLING	PERFORM	<u>IANCES</u>					
	RANA	5/22	v's		WARRIN	NGAH		
S.			v's		WARRIN			
S. I.	COWAN	4/19	v s		WANNE			
I.	COWAN BAKER	4/19 4/44	v s v's		WARRIN			

UNDER 24 COMPETITION STATISTICS FROM 1987 - 88

CENTURIES SCORED		5	
MOST RUNS IN A SERIES	B. DONALDSON	396	2003 - 04
MOST WICKETS IN A SERIES	B. DONALDSON	18	2002 - 03
BEST BATTING AVERAGE **	C. WHITE	98.5	1991 - 92
BEST BOWLING AVERAGE **	G. KASSIS	8.67	1987 - 88
MOST CATCHES IN A SERIES	S. FREEBURN	14	2004 - 05 **
MOST DISMISSALS IN A SERIES	S. FREEBURN	19	2004 - 05 **
HIGHEST INDIVIDUAL SCORE	B. DONALDSON	139x	2004 - 05 **
BEST BOWLING FIGURES	K. KASSIS	8 / 36	1989 - 90

***** Batting average qualification is 2 innings and 100 runs ***** Bowling average qualification is 25 overs and 6 wickets

TEAM SCORES

HIGHEST :	FOR 7/	281	v's	SOUTH SYDNEY	2004 - 05 **
	AGAINST	6 / 369	v's	BEXLEY	1996 - 97
LOWEST :	FOR :	60 v	v's	STRATHFIELD	1998 - 99
	AGAINST :	7 /45 all out	v's	EPPING	2001 - 02

BEST PARTNERSHIP FOR EACH WICKET

<u>WKT</u>	<u>SCORE</u>	<u>PARTNERSHIP</u>				<u>OPPONENT</u>	<u>SEASON</u>
1ST	91	G. SANDERS	&	M.BENSEMANN	v's	BURWOOD	1994 - 95
2ND	120	M. TRELOAR	&	B. DONALDSON	v's	GEORGES RIVER	2004 - 05**
3RD	150	I. COWAN	&	B. DONALDSON	v's	EPPING	2003 - 04
4 TH	127	B. DONALDSON	&	B. TRELOAR	v's	STHN DISTRICTS	2003 - 04
5 TH	151	G. WESTERBERG	&	G. KASSIS	v's	BAULKHAM HILLS	1988 - 89
6TH	118	B. TRELOAR	&	S. RANA	v's	ROSEVILLE	2004 - 05**
7 TH	85*	S. SARINA	&	C. WHITE	v's	BURWOOD	1991 - 92
8TH	62	S. FREEBURN	&	T. PALMER	v's	CANT-BEXLEY	1999 - 00
9TH	56	S. ROY	&	M. MITCHELL	v's	HILLS SHIRE.	1996 - 97
10TH	61	G. BIRT	&	J. NOVOSEL	v's	HILLS SHIRE.	1998 - 99

UNDER 24 COMPETITION STATISTICS FROM 1987-88

WIN / LOSS RATIO AGAINST ALL OPPONENTS

OPPONENT	GAMES	FIRST	INNS	DRAWN	TIED
	PLAYED	WIN	LOSS		
	_	2	2		0
BAULKHAM HILLS }}	7	3	3	1	0
HILLS SHIRE	3	1	2	0	0
BEXLEY }}		4	3	0	0
CANTERBURY-BEXLEY	3	1	1	1	0
BURWOOD	12	4	8	0	0
CANTERBURY }}	5	1	4	0	0
GEORGES RIVER	2	2	0	0	0
EPPING	2	2	0	0	0
LANE COVE	3	0	3	0	0
LINDFIELD	4	2	1	1	0
MACQUARIE UNI	4	2	2	0	0
PENNANT HILLS	4	3	1	0	0
ROSEVILLE	6	3	1	2	0
STRATHFIELD	13	4	7	2	0
VARRINGAH	6	1	4	1	0
VENTWORTHVILLE }}	4	3	1	0	0
IOLROYD HILLS	7	1	6	0	0
BLACKTOWN	5	1	4	0	0
SOUTH SYDNEY	5	2	3	0	0
SOUTHERN DISRTRICTS	4	4	0	0	0
TOTALS	106	44	54	8	0
SUMMARY :	TOTAL PLA	YED	106		
	TOTAL WO	N	44	41.5%	
	TOTAL LOS	5Т	54	50.9%	
	DRAWN / TI	ED	8	7.5%	
QUARTER FINALS	PLAYED	2			LOST DSING DRAW 0
SEMI FINALS	PLAYED	3	WON		LOST
				DRAW 0 LO	OSING DRAW 0
FINALS	PLAYED	0	WON WINNING 1	DRAW 0 LO	LOST DSING DRAW 0

[
	COMPET	ITION	FINAL	POINTS	TABLES	2004	- 05	
	FRANK GREY	SHIELD	(U/24)					
l							BAT	BOWL
	<u>CLUB</u>	W	Ŧ	<u>NR</u>	L	<u>PTS</u>	RUN RATE	
		<u>—</u>	≜		르	<u> </u>		
1ST	Lane Cove	7	0	0	0	42	4.52	3.13
2ND	Warringah	6	0	0	1	36	4.27	3.34
3RD	Auburn	5	0	0	2	30	4.38	3.60
4TH	Macquarie University	5	0	0	2	30	4.07	3.40
5TH	Pennant Hills	5	0	0	2	30	4.51	3.86
6TH	Burwood	4	0	0	3	24	4.01	2.68
7 TH	South Sydney	4	0	0	3	24	3.49	3.76
8TH	Roseville	3	0	0	4	18	3.47	4.14
9TH	Georges River	2	0	0	5	12	4.00	3.75
10TH	Strathfield	2	0	0	5	12	4.00	4.23
11TH	Southern Districts	2	0	0	5	12	3.09	4.18
12TH	Holroyd Hills	2	0	0	5	12	3.30	4.88
13TH	Epping	1	0	0	6	6	3.22	4.20
14TH	Lindfield	1	0	0	6	6	3.34	4.69

FRANK GREY (U/24) AVERAGES

	<u>CLUB</u>	<u>RUNS</u>	BATTING OVERS	RATE	<u>RUNS</u>	BOWLING OVERS	RATE
1ST	Lane Cove	1243	275.00	4.52	1097	350.00	3.13
2ND	Southern Districts	1315	307.83	4.27	1169	350.00	3.34
3RD	Georges River	1406	320.66	4.38	1261	350.00	3.60
4TH	Burwood	1228	301.50	4.07	1122	330.00	3.40
5TH	Auburn	1242	275.16	4.51	1337	346.33	3.86
6ТН	Epping	1184	295.33	4.01	887	330.83	2.68
7ТН 8ТН 9ТН	Roseville South Sydney Pennant Hills	1097 1088 1401	314.16 313.50 350.00	3.49 3.47 4.00	1131 1110 1187	301.00 268.00 316.83	3.76 4.14 3.75
10TH	Warringah	1399	350.00	4.00	1374	325.16	4.23
11TH	Lindfield	1065	344.50	3.09	1404	336.00	4.18
12TH	Macquarie University	1033	313.70	3.30	1205	247.00	4.88
13TH	Holroyd Hills	1112	345.67	3.22	1213	288.67	4.20
14TH	Strathfield	1163	348.50	3.34	1479	315.16	4.69

NAME	TOTAL	RUN	RUN	RUN	RUN	RUN	INN	NO	50	100	HS	СТСН	AVE	МТСН
		<u>1ST</u>	<u>2ND</u>	<u>3RD</u>	<u>4TH</u>	<u>5TH</u>					_			
M. COLLISON	617	617	-	-	-	-	17	2	2	1	160	34	41.13	14
C. WATSON	543	543	-	-	-	-	17	3	3	0	97	5	38.79	14
B. COLLISON	511	511	-	-	-	-	15	0	4	0	99	2	34.07	12
S. FREEBURN	402	35	213	154	-	-	14	4	3	0	69	25	40.20	14
D. WOOD	378	-	-	5	0	373	11	1	6	0	75	4	37.80	11
B. DONALDSON	355	355	-	-	-	-	12	1	4	0	87	6	32.27	12
R. ANANDAPPA	350	-	-	106	244	-	11	2	0	1	187	6	38.89	11
M. SHAW	329	-	-	93	236	-	10	0	3	0	91	4	32.90	11
R. HASSAIN	323	-	-	305	13	5	13	2	2	0	87	2	29.36	14
A. VELLA(Aaron)	321	-	-	-	1	320	11	1	4	0	54	13	32.10	13
M. ROUILLON	314	-	-	-	-	314	10	1	1	1	100×	5	34.89	11
D. BETTIOL	306	-	234	72	-	-	10	1	2	0	72	2	34.00	9
J. BELL	302	-	-	8	294	-	10	0	2	0	93	5	30.20	10
R. LENARD	295	-	-	-	85	210	12	4	0	1	102×	2	36.88	14
C. WILDMAN	289	42	247	-	-	-	12	1	3	0	64	13	26.27	12
J. NOVOSEL	269	-	85	184	-	-	11	2	1	0	65	5	29.89	11
M. TRELOAR	254	-	168	86	-	-	14	1	1	0	78	2	19.54	12
C. NOVOSEL	250	-	-	10	240	-	10	2	1	0	50	9	31.25	11
K. WICKS	247	247	-	-	-	-	15	4	1	0	93 ×	2	22.45	13
G. SANDERS	245	-	-	0	16	229	11	0	1	0	68	5	22.27	11
M. SHIELDS	236	236	-	-	-	-	11	1	1	0	55	5	23.60	9
N. JONES	223	-	10	213	-	-	14	0	2	0	69	5	15.93	12
M. CROUCHER	213	-	-	-	-	213	9	1	1	0	52	1	26.62	8
D. COSTIN	206	-	-	-	0	206	10	0	1	0	85	4	20.60	11
G. PENNYCOOK	189	-	28	161	-	-	8	1	0	1	103	20	27.00	10
J. FRENDO	189	-	-	-	15	174	13	0	1	0	51	4	14.54	13
P. COSTIN	184	-	-	78	-	106	7	4	0	0	66×	6	61.33	10
S. LIYANAGE	182	-	-	182	-	-	9	2	1	0	50	10	26.00	12
C. O'NEILL	179	89	90	-	-	-	11	0	1	0	56	4	16.27	11
J. RAFFERTY	174	-	13	0	161	-	10	1	1	0	56	5	19.33	10
N. DEERY	173	-	111	62	-	-	11	2	0	0	45	7	19.22	10
N. ROSS	170	-	-	-	102	68	10	1	1	0	68	2	18.89	12
B. FRANKSON	163	-	10	142	11	-	12	1	1	0	65	8	14.82	10
B. TRELOAR	161	107	54	-	-	-	14	1	0	0	38 ×	11	12.38	13
I. COWAN	160	9	151	-	-	-	8	0	0	0	34	6	20.00	10
C. BOYD	153	7	146	-	-	-	9	1	1	0	53×	3	19.12	7
J. WEILEY	143	-	-	26	117	-	7	3	0	0	29	4	35.75	7
A. VELLA(Ashley)	131	-	-	-	-	131	7	2	1	0	65	0	26.20	8
B. DAVISON	127	127	-	-	-	-	4	2	1	0	82 ×	0	63.50	4

BATTING

<u>BATTING</u>

NAME	TOTAL	RUN 1ST			RUN 4TH		INN	NO	<u>50</u>	<u>100</u>	<u>HS</u>	СТСН	AVE	MTCH
N. DISSANAYAKE	123	-	123	-	-	-	10	3	0	0	39	5	17.57	7
A. FOWLER	122	-	-	4	118	-	10	0	0	0	34	22	12.20	12
A. MIHALJ	114	-	110	3	-	1	4	0	0	1	105	6	28.50	5
C. RICHARDSON	107	-	-	-	0	107	6	0	1	0	54	2	17.83	7
S. RANA	104	-	104	0	-	-	10	1	0	0	37×	2	11.56	12
P. ABBOUD	103	-	-	-	103	-	7	0	0	0	22	1	14.71	12
D. BURTON	101	-	0	101	-	-	5	0	1	0	69	9	20.20	12
P. SULLIVAN	87	87	-	-	-	-	12	3	0	0	26	4	9.67	13
G. CHAPMAN	85	85	-	-	-	-	7	0	0	0	29	5	12.14	7
T. ROSS	84	-	-	-	83	1	4	0	1	0	57	2	21.00	4
S. PHILIPSON	81	81	-	-	-	-	11	3	0	0	19 ×	2	10.13	14
J. JEWISS	66	-	-	66	-	-	5	0	0	0	29	1	13.20	9
G. COWAN	65	-	-	-	65	-	2	0	1	0	57	1	32.50	2
D. GAUCI	53	-	-	-	-	53	6	0	0	0	18	0	8.83	6
M. STARC	51	-	-	-	-	51	3	1	0	0	28 ×	0	25.50	3
M. LEBROY	45	-	45	-	-	-	4	1	0	0	19 ×	2	15.00	4
R. BARBON	45	-	45	-	-	-	9	3	0	0	12	4	7.50	12
J. JINDRA	45	-	-	-	-	45	10	3	0	0	15	2	6.43	10
G. RYAN	40	-	-	18	22	-	5	2	0	0	22 ×	0	13.33	5
A. BAKER	39	-	39	-	-	-	9	5	0	0	12×	10	9.75	12
T. JORDAN	38	-	-	-	-	38	6	0	0	0	17	2	6.33	7
M. COSTIN	36	-	-	36	-	-	1	0	0	0	36	0	36.00	2
B. DOWLING	34	-	34	-	-	-	2	1	0	0	25×	0	34.00	3
M. COTTER	34	-	-	-	-	34	4	1	0	0	15×	2	11.33	4
K. BARRETT	34	-	-	0	34	-	6	1	0	0	18	0	6.80	10
J. AITKEN	34	-	-	-	34	-	6	6	0	0	19 ×	5	-	12
M. DENHAM	29	-	-	-	-	29	1	0	0	0	29	0	29.00	1
P. BASTOW	29	-	3	26	-	-	7	0	0	0	19	5	4.14	10
J. DOWLING	24	24	-	-	-	-	11	4	0	0	10	0	3.43	12
M. WASEEQ	11	-	-	-	-	11	7	3	0	0	5	0	2.75	11
J. AFFLECK	9	-	9	-	0	-	1	0	0	0	9	0	9.00	2
T. AFFLECK	6	-	-	-	0	6	1	1	0	0	6 ×	0	-	2
M. POTTER	2	-	-	1	1	-	5	4	0	0	$1 \times$	4	2.00	10
M. WHITE	1	-	1	-	-	-	1	0	0	0	1	0	1.00	2

BOWLING

NAME	TOTAL	WK 1ST	WK 2ND	WK 3RD	WK 4TH	WK 5TH	0	M	RUN	BEST	5FOR	AVE	МТСН
D. WOOD	34	-	-	1	2	31	155	21	492	6/36	2	14.47	11
D. BURTON	29	-	5	24	-	-	167.1	35	462	5/11	1	15.93	12
C. WATSON	27	27	-	-	-	-	127	29	363	5/51	1	13.44	14
P. ABBOUD	27	-	-	-	27	-	234	55	616	5/76	1	22.81	12
J. DOWLING	26	26	-	-	-	-	123	13	448	3/24	0	17.23	12
M. SHIELDS	25	25	-	-	-	-	116	28	262	5/25	1	10.48	9
P. COSTIN	25	-	-	14	-	11	115	31	293	5/21	1	11.72	10
S. PHILIPSON	23	23	-	-	-	-	127.1	30	357	4/28	0	15.52	14
K. BARRETT	23	-	-	2	21	-	112	36	422	5/54	1	18.35	10
P. SULLIVAN	23	23	-	-	-	-	199.1	49	487	3/23	0	21.17	13
R. BARBON	21	-	21	-	-	-	119	20	377	4/33	0	17.95	12
J. JINDRA	20	-	-	-	-	20	111.3	17	335	4/34	0	16.75	10
M. POTTER	20	-	-	7	13	-	167.3	36	492	4/28	0	24.60	10
P. BASTOW	17	-	0	17	-	-	101	10	365	4/36	0	21.47	10
A. BAKER	17	-	17	-	-	-	113	20.3	442	3/13	0	26.00	12
J. JEWISS	16	-	-	16	-	-	127	38	324	5/43	1	20.25	9
S. RANA	16	-	16	0	-	-	141	27	446	5/50	1	27.88	12
M. CROUCHER	14	-	-	-	-	14	83.1	17	240	5/20	1	17.14	8
M. TRELOAR	14	-	9	5	-	-	67.5	14	241	3/29	0	17.21	12
R. LENARD	13	-	-	-	4	9	83	11	259	3/13	0	19.92	14
K. WICKS	13	13	-	-	-	-	95	16	329	3/67	0	25.31	13
I. COWAN	13	0	13	-	-	-	122.2	24	413	4/63	0	31.77	10
S. LIYANAGE	12	-	-	12	-	-	93.4	14	778	3/15	0	64.83	12
B. TRELOAR	11	8	3	-	-	-	43.1	9	151	4/59	0	13.73	13
J. RAFFERTY	11	-	4	3	4	-	58	7	178	3/18	0	16.18	10
C. NOVOSEL	11	-	-	1	10	-	91	10	329	3/40	0	29.91	11
C. O'NEILL	10	0	10	-	-	-	43	8	202	4/74	0	20.20	11
N. JONES	10	-	0	10	-	-	91.2	19	282	4/82	0	28.20	12
D. COSTIN	9	-	-	-	0	9	48.5	5	223	3/9	0	24.78	11
A. VELLA(Ashley)	8	-	-	-	-	8	39	6	108	2/9	0	13.50	8

BOWLING

NAME	TOTAL	WK 1ST	WK 2ND	WK 3RD		WK 5TH	0	M	RUN	BEST	5FOR	AVE	мтсн
B. DOWLING	8	-	8	-	-	-	46	12	133	3/37	0	16.63	3
R. HASSAIN	8	-	-	7	1	0	63	17	161	4/27	0	20.13	14
M. SHAW	8	-	-	0	8	-	56	10	185	4/34	0	23.13	11
M. WASEEQ	8	-	-	-	-	8	85	13	273	2/12	0	34.13	11
T. AFFLECK	7	-	-	-	2	5	13.5	1	79	3/45	0	11.29	2
C. RICHARDSON	7	-	-	-	3	4	51	9	160	2/14	0	22.86	7
N. ROSS	7	-	-	-	7	0	74.4	20	188	2/13	0	26.86	12
G. COWAN	6	-	-	-	6	-	25	3	75	4/46	0	12.50	2
M. LEBROY	6	-	6	-	-	-	38.5	11	111	4/17	0	18.50	4
M. ROUILLON	5	-	-	-	-	5	13.4	4	51	4/5	0	10.20	11
B. DONALDSON	5	5	-	-	-	-	23	8	52	2/4	0	10.40	12
M. STARC	5	-	-	-	-	5	28	4	89	2/21	0	17.80	3
B. COLLISON	5	5	-	-	-	-	51	11	147	2/18	0	29.40	12
J. WEILEY	5	-	-	0	5	-	58.3	14	151	2/18	0	30.20	7
G. SANDERS	5	-	-	0	0	5	53	8	175	4/55	0	35.00	11
J. AITKEN	3	-	-	-	3	-	14.1	1	37	2/10	0	12.33	12
T. ROSS	3	-	-	-	3	0	20.1	3	46	2/25	0	15.33	4
M. WHITE	3	-	3	-	-	-	19	3	81	2/45	0	27.00	2
C. BOYD	2	0	2	-	-	-	28	5	92	1/19	0	46.00	7
D. GAUCI	2	-	-	-	-	2	33	8	97	1/5	0	48.50	6
J. NOVOSEL	1	-	0	1	-	-	1	0	9	1/9	0	9	11
C. WILDMAN	1	0	1	-	-	-	8.2	0	38	1/25	0	38	12
J. FRENDO	0	-	-	-	0	0	5	0	15	0/15	0	-	13
N. DEERY	0	-	0	0	-	-	5	0	32	0/10	0	-	10
A. VELLA(Aaron)	0	-	-	-	0	0	4	0	17	0/17	0	-	13
M. COSTIN	0	-	-	0	-	-	3	0	18	0/18	0	-	2
B. FRANKSON	0	-	0	0	0	-	2	0	6	0/6	0	-	10
D. BETTIOL	0	-	0	0	-	-	2	0	12	0/12	0	-	9

CAREER BATTING STATISTICS OF 2004-05 PLAYERS

	NAME	TOT	RUN 1ST	RUN 2ND	RUN 3RD	RUN 4TH	MET CUP	INN	NO	<u>50</u>	<u>100</u>	<u>HS</u>	AVE	<u>CTCH</u>	MTCH
P.	ABBOUD	413	0	2	0	280	131	65	14	0	0	34 x	8.10	19	80
J.	AFFLECK	365	0	31	0	0	334	10	4	2	0	100 x	60.83	3	9
Т.	AFFLECK	6	0	0	0	0	6	1	1	0	0	6 x	-	0	2
J.	AITKEN	686	298	78	0	244	66	47	21	2	0	56 x	26.38	21	71
R.	ANANDAPPA	924	0	0	160	712	52	37	5	3	1	187	28.88	17	36
А.	BAKER	380	0	40	200	125	15	44	13	0	0	45 x	12.26	20	50
R.	BARBON	2218	0	437	1553	223	5	109	19	12	0	89	24.64	59	112
K.	BARRETT	34	0	0	0	34	0	6	1	0	0	18	6.80	0	10
Р.	BASTOW	345	24	295	26	0	0	19	2	2	0	69 x	20.29	11	21
J.	BELL	3522	0	78	97	3207	140	162	13	12	4	118	23.64	163	146
D.	BETTIOL	2638	18	1268	765	587	0	149	12	7	1	107	19.26	50	130
C.	BOYD	153	7	146	0	0	0	9	1	1	0	53 x	19.12	3	7
D.	BURTON	1009	206	72	707	24	0	74	16	3	0	78	17.40	30	87
G.	CHAPMAN	734	734	0	0	0	0	35	1	4	0	97	21.59	18	35
B.	COLLISON	511	511	0	0	0	0	15	0	4	0	99	34.07	2	12
М.	COLLISON	1553	1553	0	0	0	0	47	5	8	3	160	36.98	92	42
D.	COSTIN	206	0	0	0	0	206	10	0	1	0	85	20.60	4	11
М.	COSTIN	36	0	0	36	0	0	1	0	0	0	36	36.00	0	2
Р.	COSTIN	2079	142	553	1048	230	106	143	12	5	0	78	15.87	56	129
М.	COTTER	5436	1062	2371	1413	489	101	266	22	30	4	108	22.28	104	242
G.	COWAN	65	0	0	0	65	0	2	0	1	0	57	32.50	1	2
I.	COWAN	846	37	256	261	226	66	48	5	1	1	147 x	19.67	15	48
и.	CROUCHER	213	0	0	0	0	213	9	1	1	0	52	26.62	1	8
		753	753	0	0	0	0	32		3	0	82	28.96	21	27
B.	DAVISON			-					6						
N.	DEERY	1426	0	116	453	435	422	82	11	3	2	104	20.08	34	80
М.	DENHAM	35	0	0	0	0	35	2	1	0	0	29	35.00	0	2
N.	DISSANAYAKE	855	0	756	76	23	0	49	4	2	0	61	19.00	11	42
В.	DONALDSON	1058	1001	57	0	0	0	40	3	6	1	143	28.59	16	41
В.	DOWLING	633	193	127	121	192	0	57	7	1	0	53	12.66	12	53
J.	DOWLING	492	440	9	43	0	0	92	36	0	0	31	8.79	22	110
А.	FOWLER	122	0	0	4	118	0	10	0	0	0	34	12.20	22	12
B.	FRANKSON	1198	0	55	823	170	150	55	6	7	1	138	24.45	22	50
S.	FREEBURN	2077	79	747	912	223	116	99	11	11	1	102 x	23.60	61	98
J.	FRENDO	351	0	0	0	15	336	22	0	1	0	51	15.95	12	23
D.	GAUCI	199	0	0	0	0	199	15	1	0	0	48	14.21	1	17
R.	HASSAIN	323	0	0	305	13	5	13	2	2	0	87	29.36	2	14
J.	JEWISS	296	0	19	277	0	0	24	6	1	0	57	16.44	16	37

CAREER BATTING STATISTICS OF 2004-05 PLAYERS

	NAME	TOT	RUN 1ST	RUN 2ND	RUN 3RD	RUN 4TH	MET CUP	INN	NO	<u>50</u>	<u>100</u>	<u>HS</u>	AVE	стсн	мтсн
J.	JINDRA	45	0	0	0	0	45	10	3	0	0	15	6.43	2	10
N.	JONES	223	0	10	213	0	0	15	0	2	0	69	14.87	5	13
т.	JORDAN	38	0	0	0	0	38	6	0	0	0	17	6.33	2	7
М.	LEBROY	45	0	45	0	0	0	4	1	0	0	19 x	15.00	2	4
R.	LENARD	295	0	0	0	85	210	12	4	0	1	102 x	36.88	2	14
S.	LIYANAGE	760	0	405	355	0	0	53	8	3	0	61	16.89	25	54
A.	MIHALJ	1832	134	1048	460	31	159	85	4	11	0	105	22.62	83	83
С.	NOVOSEL	1090	0	0	251	780	59	83	8	5	0	73	14.53	46	84
			5	595	405	398	77	90	8			73 65		40	85
J.	NOVOSEL	1480								5	0	-	18.05		
C.	O'NEILL	1510	165	1345	0	0	0	85	12	9	0	89	20.68	21	76
G.	PENNYCOOK	486	0	68	418	0	0	17	3	1	2	156 x	34.71	32	22
S.	PHILIPSON	425	425	0	0	0	0	62	17	0	0	24	9.44	22	77
M.	POTTER	414	0	18	23	239	134	73	28	0	0	38 x	9.20	31	98 10
J.	RAFFERTY	174	0	13	0	161	0	10	1	1	0	56 27 -	19.33	5	10 12
S. C.	RANA RICHARDSON	104 359	0 0	104 0	0	0	0 359	10 26	1 4	0 1	0 0	37 x 54	11.56 16.32	2 8	12 29
С. N.	ROSS	277	0	0	0	102	175	20 19	2	1	0	54 68	16.29	4	23 24
т.	ROSS	5429	2558	642	1129	468	632	215	21	25	8	170 x	27.98	213	213
м.	ROUILLON	1961	50	275	476	496	664	147	21	5	1	100 x	15.56	93	141
G.	RYAN	3803	169	1061	1763	660	150	208	21	12	5	150	20.34	69	181
G.	SANDERS	2316	0	4	269	870	1173	141	5	8	0	93	17.03	36	119
М.	SHAW	329	0	0	93	236	0	10	0	3	0	91	32.90	4	11
М.	SHIELDS	236	236	0	0	0	0	11	1	1	0	55	23.60	5	9
М.	STARC	51	0	0	0	0	51	3	1	0	0	28 x	25.50	0	3
Р.	SULLIVAN	346	346	0	0	0	0	33	15	0	0	37 x	19.22	15	42
B.	TRELOAR	1350	511	406	325	57	51	107	14	5	0	83 x	14.52	54	99
М.	TRELOAR	1221	0	401	197	292	331	68	5	3	0	82	19.38	17	61
А.	VELLA(Aaron)	321	0	0	0	1	320	11	1	4	0	54	32.10	13	13
А.	VELLA(Ashley)	131	0	0	0	0	131	7	2	1	0	65	26.20	0	8
М.	WASEEQ	11	0	0	0	0	11	7	3	0	0	5	2.75	0	11
C.	WATSON	2242	2242	0	0	0	0	62	9	9	4	201 x	42.30	24	53 49
J. M	WEILEY	692	0	0	575	117	0	45	10	1	0	51 x	19.77	27	48
М. К.	WHITE WICKS	1 2967	0 2539	1 134	0 92	0 202	0	1 160	0 14	0 12	0	1 96	1.00 20.32	0 54	2 142
к. С.	WILDMAN	2967	2539 42	134 247	92 0	0	0	100	14	12 3	0 0	96 64	20.32 26.27	54 13	142 12
С. D.	WOOD	742	42 170	1	0 19	98	454	46	6	7	0	75	18.55	13	43
2.				-											

CAREER BOWLING STATISTICS OF 2004 - 05 PLAYERS

NAME	TOT	<u> WKT</u> <u>1ST</u>	WKT 2ND	WKT 3RD	<u>wкт</u> <u>4тн</u>	<u>wкт</u> <u>5тн</u>	OVER	M	RUNS	BEST	<u>5</u> FOR	AVE	стсн	мтсн
P. ABBOUD	88	0	0	0	74	14	739	153	2038	8\38	4	23.16	19	76
J. AFFLECK	4	0	0	0	0	4	17	3	60	3\0		15.00	3	9
T. AFFLECK	7	0	0	0	2	5	14	1	79	3\45		11.29	0	2
J. AITKEN	106	73	8	0	10	15	403	69	1271	6\44	3	11.99	21	71
R. ANANDAPPA	0	0	0	0	0	0	2	0	7	0\7		-	17	36
A. BAKER	84	0	22	36	16	10	517	93.33	1883	5\23	2	22.42	20	50
R. BARBON	75	0	43	27	5	0	443	83	1295	4\33		17.27	59	112
K. BARRETT	23	0	0	2	21	0	112	36	422	5\54	1	18.35	0	10
P. BASTOW	32	4	11	17	0	0	223	34	820	6\61	1	25.63	11	21
J. BELL	39	0	0	0	39	0	256	52	840	6\50	1	21.54	163	146
D. BETTIOL	47	0	7	7	33	0	270	14	1153	6\71	1	24.53	50	130
C. BOYD	2	0	2	0	0	0	28	5	92	1\19		46.00	3	7
D. BURTON	172	37	15	119	1	0	1118	249	3058	7\51	5	17.78	30	87
G. CHAPMAN	2	2	0	0	0	0	8	0	48	2\24		24.00	18	35
B. COLLISON	5	5	0	0	0	0	51	11	147	2\18		29.40	2	12
M. COLLISON	0	0	0	0	0	0	0	0	0	0		-	92	42
D. COSTIN	9	0	0	0	0	9	48	5	223	3\9		24.78	4	11
M. COSTIN	0	0	0	0	0	0	3	0	18	0\18		-	0	2
P. COSTIN	115	0	19	74	11	11	749	194	2066	5\13	3	17.97	56	129
M. COTTER	10	1	1	2	6	0	82	12	304	3\14		30.40	104	242
G. COWAN	6	0	0	0	6	0	25	3	75	4\46		12.50	1	2
I. COWAN	73	0	35	22	14	2	400	96	1484	6\23	3	20.33	15	48
M. CROUCHER	14	0	0	0	0	14	83	17	240	5\20	1	17.14	1	8
B. DAVISON	3	3	0	0	0	0	14	2	62	3\39		20.67	21	27
N. DEERY	24	0	0	1	12	11	209	41	652	3\21		27.17	30	71
M. DENHAM	0	0	0	0	0	0	0	0	0	0		-	0	2
N. DISSANAYAKE	0	0	0	0	0	0	0	0	0	0		-	10	28
B. DONALDSON	5	5	0	0	0	0	23	8	52	2\4		10.40	16	41
B. DOWLING	84	24	22	21	17	0	548	108	1860	5\21	2	22.14	12	53
J. DOWLING	280	239	13	27	1	0	1536	315	4496	7\32	15	16.06	22	110
A. FOWLER	0	0	0	0	0	0	0	0	0	0		-	22	12
B. FRANKSON	2	0	0	0	0	2	23	2	73	1\14		36.50	22	50
S. FREEBURN	69	2	14	39	14	0	478	87	1661	4\16		24.07	59	95
J. FRENDO	0	0	0	0	0	0	5	0	15	0\15		-	12	23

CAREER BOWLING STATISTICS OF 2004 - 05 PLAYERS

NAME	тот	<u>wкт</u>	<u>wкт</u>	<u>wкт</u>	<u>wкт</u>	<u>wкт</u>	OVER	M	RUNS	BEST	<u>5</u>	AVE	стсн	мтсн
		<u>1ST</u>	<u>2ND</u>	<u>3RD</u>	<u>4TH</u>	<u>5TH</u>					FOR			
D. GAUCI	9	0	0	0	0	9	92	14	343	2\36		38.11	1	17
R. HASSAIN	8	0	0	7	1	0	63	17	161	4\27		20.13	2	14
J. JEWISS	71	0	15	50	6	0	532	140	1505	5\43	1	21.20	16	37
J. JINDRA	20	0	0	0	0	20	111	17	335	4\34		16.75	2	10
N. JONES	10	0	0	10	0	0	91	19	282	4\82		28.20	5	13
T. JORDAN	0	0	0	0	0	0	0	0	0	0		-	2	7
M. LEBROY	6	0	6	0	0	0	39	11	111	4\17		18.50	2	4
R. LENARD	13	0	0	0	4	9	83	11	259	3\13		19.92	2	14
S. LIYANAGE	49	0	23	26	0	0	393	82	1621	6\82	2	33.08	25	53
C. NOVOSEL	79	0	0	22	57	0	602	104	2024	5\8	3	25.62	45	82
J. NOVOSEL	6	0	2	1	3	0	35	4	160	1\9		26.67	47	83
C. O'NEILL	124	9	108	0	0	7	780	157	2354	5\27	3	18.98	21	76
G. PENNYCOOK	0	0	0	0	0	0	2	0	11	0\11		-	32	22
S. PHILIPSON	124	124	0	0	0	0	769	157	2341	6\50	3	18.88	13	61
M. POTTER	174	0	1	21	102	50	1110	264	2925	5\12	2	16.81	31	97
J. RAFFERTY	11	0	4	3	4	0	58	7	178	3\18		16.18	5	10
S. RANA	16	0	16	0	0	0	141	27	446	5\50	1	27.88	2	12
C. RICHARDSON	21	0	0	0	3	18	178	30	590	4\30		28.10	8	29
N. ROSS	9	0	0	0	7	2	104	21	328	2\13		36.44	4	24
T. ROSS	24	2	1	2	9	10	178	27	632	3\50		26.33	213	213
M. ROUILLON	11	0	0	1	0	10	101	11	429	4\5		39.00	93	141
G. RYAN	8	0	3	2	3	0	56	9	229	2\22		28.63	69	181
G. SANDERS	67	0	0	1	14	52	419	65	1434	5\18	1	21.40	34	109
M. SHAW	8	0	0	0	8	0	56	10	185	4\34		23.13	4	11
M. SHIELDS	25	25	0	0	0	0	116	28	262	5\25	1	10.48	5	9
M. STARC	5	0	0	0	0	5	28	4	89	2\21		17.80	0	3
P. SULLIVAN	127	127	0	0	0	0	732	211	1595	8\53	4	12.56	15	42
B. TRELOAR	59	13	23	21	1	1	430	86	1508	4\50		25.56	54	99
M. TRELOAR	34	0	10	7	7	10	254	45	866	3\29		25.47	17	61
A. VELLA(Aaron)	0	0	0	0	0	0	4	0	17	0\17		-	13	13
A. VELLA(Ashley)	8	0	0	0	0	8	39	6	108	2\9		13.50	0	8
M. WASEEQ	8	0	0	0	0	8	85	13	273	2\12		34.13	0	11
C. WATSON	91	91	0	0	0	0	528	136	1539	5\51	2	16.91	24	53
J. WEILEY	29	0	0	24	5	0	302	58	850	2\6		29.31	27	48
M. WHITE	3	0	3	0	0	0	19	3	81	2\45		27.00	0	2
K. WICKS	144	130	5	0	9	0	869	171	2842	6\53	4	19.74	54	142
C. WILDMAN	1	0	1	0	0	0	8	0	38	1\25		38.00	13	12
D. WOOD	89	15	2	11	22	39	459	62	1614	6\36	2	18.13	12	43

Ļ	CLUB	MATCH	STATIS	STICS	FO	R ALL	GRADES	
ALL	PLAYERS	WITH	<u>100 OR</u>	MORE	EN	IATCH	APPEARANC	ES
D.	TRIBOLET	358			D.	DIAS	137	
T.	SUCHY	340			R.	HADLEY	135	
W.	SHEPHERD	310			S.	HOLMES	135	
Р.	PERCEY	265				ADAMS	134	
	GENTLES	257				FINCH	130	
	COLLINS	253				PERKINS	130	
	COTTER	242	2004-05			DAY	130	
	TRIBOLET	219		**		BETTIOL	130	2004-05
	NOYES	215		**		COSTIN	129	2004-05
	ROSS	213	2004-05			CONNOR	127	
	ROSS	210				INGLEBY	125	
	PARRY	205				BURGIN	125	
	JOHNSON	187				KING	122	
	VEIGEL	186				GUTHRIE	121	
	BLOMFIELD					GRIFFITH		
	RYAN	181	2004-05	**		SANDERS	118	2004-05
	HARRISON	180				HOLMES	116	
	BALFOUR	175				WOOD	115	
	JOHNSON	171		d. d.		KASSIS	113	
	PERKINS	170		**		BARBON	112	2004-05
	TARLINTON					HARVEY	109	
	WOOD	158				RUGLESS		
	WALSH ""			alaala		SCLAVOS		
	HARRISON			**		DOWLING		2004-05
	PENDREIGH		2004.05			STANFOR		
	BELL	146	2004-05			McDERMO		
	MOORE	145				McSHANE		
	HOPPER	143				KLEIN		
	SMEE	142 140				JACKYMI		
	REES	140 140				KLEIN SIMMONS	101	
	MOONEY	140 140				SIMMONS		
	KENNY		2004 05			JACKYMI		
	ROUILLON WICKS		2004-05 2004-05			McSHANE SIMMONS		
			2004-03					
J.	SKINNER	137			L.	MARKS	100	

DISTINGUISHED INDIVIDUAL SEASON PERFORMANCES

BATSMEN SCORING MORE THAN 500 RUNS IN A SEASON

	TOTAL	1ST	2ND	3RD	4TH	5TH	SEASON
C. WATSON	794	794	-	-	-	-	2002-03
R. LOPEZ	769	-	-	769	-	-	1998-99
W. MARSHALL	663	-	-	663	-	-	1985-86
T. SUCHY	628	628	-	-	-	-	1967-68
N. MATTHEWS	623	623	-	-	-	-	1965-66
G. PARRY	620	620	-	-	-	-	1956-57
K. GRIFFITHS	617	12	605	-	-	-	1964-65
M. COLLISON	617	617	-	-	-	-	2004-05
N. MATTHEWS	615	615	-	-	-	-	1963-64
M. COLLISON	597	597	-	-	-	-	2002-03
G. PARRY	586	586	-	-	-	-	1958-59
D. STANFORD	568	568	-	_	_	-	1976-77
G. PARRY	564	564	-	- I	_	-	1959-60
G. PARRY	564	564	_	_	_	_	1957-58
D. ARTHUR	558		_	_	_	558	2001-02
D. PERKINS	549	549	-	_	_	550	1957-58
C. WATSON	543	543	-	-	-	-	2004-05
K. GRIFFITHS	543		227				
	-	314	227	-	-	-	1966-67
R. HALL	538	538 525	-	-	-	-	1964-65
K. LEE	535	535	-	-	-	-	1951-52
C. WATSON	533	533	-	-	-	-	2003-04
R. HALL	523	523	-	-	-	-	1966-67
P.PERKINS	522	-	522	-	-	-	1968-69
M. COTTER	514	64	193	151	106	-	1983-84
T. BYRNES	514	-	-	514	-	-	1986-87
W. MARSHALL	512	202	-	310	-	-	1986-87
B. COLLISON	511	511					2004-05
							1000 00
S. ATTARD	507 <u>507</u>					-	1999-00 SEASON
S. ATTARD	507	11	I	I	I	-	1999-00 SEASON
S. ATTARD <u>DWLERS TAKING M</u> K. WILLIAMS	507 <u>AORE THAN</u> TOTAL 87	N 50 W 1ST	ICKETS	IN A S	EASON	-	SEASON 1966-67
S. ATTARD <u>OWLERS TAKING M</u> K. WILLIAMS T. WOOD	507 <u>AORE THAN</u> TOTAL 87 69	N 50 W 1ST 69	<u>ICKETS</u> 2ND 7 -	<u>IN A S</u> 3RD 80 -	EASON	-	SEASON 1966-67 1990-91
S. ATTARD <u>OWLERS TAKING M</u> K. WILLIAMS T. WOOD A. RUDGELEY	507 <u>AORE THAN</u> <u>TOTAL</u> 87 69 67	N 50 W 1ST 69 -	ICKETS 2ND	IN A S 3RD	EASON	-	SEASON 1966-67 1990-91 1965-66
S. ATTARD DWLERS TAKING M K. WILLIAMS T. WOOD A. RUDGELEY G. PARRY	507 <u>AORE THAN</u> <u>TOTAL</u> 87 69 67 66	N 50 W 1ST 69 - 66	ICKETS 2ND 7 - 67 -	<u>IN A S</u> 3RD 80 -	EASON		SEASON 1966-67 1990-91 1965-66 1956-57
S. ATTARD DWLERS TAKING M K. WILLIAMS T. WOOD A. RUDGELEY G. PARRY P. SULLIVAN	507 <u>AORE THAN</u> <u>TOTAL</u> 87 69 67 66 65	N 50 W 1ST - 69 - 66 65	<u>ICKETS</u> 2ND 7 -	<u>IN A S</u> 3RD 80 -	EASON		SEASON 1966-67 1990-91 1965-66 1956-57 2002-03
S. ATTARD DWLERS TAKING M K. WILLIAMS T. WOOD A. RUDGELEY G. PARRY P. SULLIVAN W. BALFOUR	507 <u>AORE THAN</u> <u>TOTAL</u> 87 69 67 66 65 62	N 50 W 1ST 69 - 66	ICKETS 2ND 7 - 67 - - - -	<u>IN A S</u> 3RD 80 -	EASON	-	SEASON 1966-67 1990-91 1965-66 1956-57 2002-03 1957-58
S. ATTARD <u>OWLERS TAKING M</u> K. WILLIAMS T. WOOD A. RUDGELEY G. PARRY P. SULLIVAN W. BALFOUR N. DAY	507 <u>AORE THAN</u> <u>TOTAL</u> 87 69 67 66 65 62 59	N 50 W 1ST - 69 - 66 65	ICKETS 2ND 7 - 67 - - 59	IN A S 3RD 80 - - - - - - -	EASON	-	SEASON 1966-67 1990-91 1965-66 1956-57 2002-03 1957-58 1960-61
S. ATTARD <u>OWLERS TAKING N</u> K. WILLIAMS T. WOOD A. RUDGELEY G. PARRY P. SULLIVAN W. BALFOUR N. DAY K. CHEVELL	507 <u>AORE THAN</u> TOTAL 87 69 67 66 65 62 59 59	N 50 W 1ST - 69 - 66 65 62 - - -	ICKETS 2ND 7 - 67 - - 59 26	IN A S 3RD 80 - - - - 33	EASON	- - -	SEASON 1966-67 1990-91 1965-66 1956-57 2002-03 1957-58 1960-61 1966-67
S. ATTARD <u>OWLERS TAKING N</u> K. WILLIAMS T. WOOD A. RUDGELEY G. PARRY P. SULLIVAN W. BALFOUR N. DAY K. CHEVELL J. AITKEN	507 <u>AORE THAN</u> <u>TOTAL</u> 87 69 67 66 65 62 59 59 59 58	N 50 W 1ST - 69 - 66 65 62	ICKETS 2ND 7 - 67 - - 59	IN A S 3RD 80	EASON	- - -	SEASON 1966-67 1990-91 1965-66 1956-57 2002-03 1957-58 1960-61 1966-67 1957-58
S. ATTARD <u>OWLERS TAKING N</u> K. WILLIAMS T. WOOD A. RUDGELEY G. PARRY P. SULLIVAN W. BALFOUR N. DAY K. CHEVELL J. AITKEN K. WILLIAMS	507 <u>AORE THAN</u> TOTAL 87 69 67 66 65 62 59 59 59 58 57	N 50 W 1ST - 69 - 66 65 62 - 50 - 50 -	ICKETS 2ND 7 - 67 - - 59 26	IN A S 3RD 80 - - - - 33	EASON	- - -	SEASON 1966-67 1990-91 1965-66 1956-57 2002-03 1957-58 1960-61 1966-67 1957-58 1965-66
S. ATTARD <u>OWLERS TAKING N</u> K. WILLIAMS T. WOOD A. RUDGELEY G. PARRY P. SULLIVAN W. BALFOUR N. DAY K. CHEVELL J. AITKEN K. WILLIAMS G. PARRY	507 <u>AORE THAN</u> <u>TOTAL</u> 87 69 67 66 65 62 59 59 58 57 55	N 50 W 1ST - 69 - 66 65 62 - 50 - 55	ICKETS 2ND 7 - 67 - - 59 26	IN A S 3RD 80	EASON	- - -	SEASON 1966-67 1990-91 1965-66 1956-57 2002-03 1957-58 1960-61 1966-67 1957-58 1965-66 1953-54
S. ATTARD <u>OWLERS TAKING N</u> K. WILLIAMS T. WOOD A. RUDGELEY G. PARRY P. SULLIVAN W. BALFOUR N. DAY K. CHEVELL J. AITKEN K. WILLIAMS G. PARRY G. PARRY	507 <u>AORE THAN</u> <u>TOTAL</u> 87 69 67 66 65 62 59 59 59 58 57 55 55	N 50 W 1ST - 69 - 66 65 62 - 50 - 55 55	ICKETS 2ND 7 - 67 - - 59 26	IN A S 3RD 80	EASON	- - -	SEASON 1966-67 1990-91 1965-66 1956-57 2002-03 1957-58 1960-61 1966-67 1957-58 1965-66 1953-54 1957-58
S. ATTARD <u>OWLERS TAKING M</u> K. WILLIAMS T. WOOD A. RUDGELEY G. PARRY P. SULLIVAN W. BALFOUR N. DAY K. CHEVELL J. AITKEN K. WILLIAMS G. PARRY G. PARRY G. PARRY	507 <u>AORE THAN</u> TOTAL 87 69 67 66 65 62 59 59 58 57 55 55 54	N 50 W 1ST - 69 - 66 65 62 - 50 - 55 55 55 54	ICKETS 2ND 7 - 67 - 59 26 8 - - - 59 26 8 - - - - - - - - - - - - -	IN A S 3RD 80	EASON	- - -	SEASON 1966-67 1990-91 1965-66 1956-57 2002-03 1957-58 1960-61 1966-67 1957-58 1965-66 1953-54 1957-58 1958-59
S. ATTARD <u>DWLERS TAKING N</u> K. WILLIAMS T. WOOD A. RUDGELEY G. PARRY P. SULLIVAN W. BALFOUR N. DAY K. CHEVELL J. AITKEN K. WILLIAMS G. PARRY G. PARRY G. PARRY A. RUDGELEY	507 <u>AORE THAN</u> TOTAL 87 69 67 66 65 62 59 59 58 57 55 55 55 54 54	N 50 W 1ST - 69 - 66 65 62 - 50 - 55 55 54 48	ICKETS 2ND 7 - 67 - - 59 26	IN A S 3RD 80	EASON	- - -	SEASON 1966-67 1990-91 1965-66 1956-57 2002-03 1957-58 1960-61 1966-67 1957-58 1965-66 1953-54 1957-58 1958-59 1967-68
S. ATTARD <u>DWLERS TAKING N</u> K. WILLIAMS T. WOOD A. RUDGELEY G. PARRY P. SULLIVAN W. BALFOUR N. DAY K. CHEVELL J. AITKEN K. WILLIAMS G. PARRY G. PARRY G. PARRY A. RUDGELEY G. PARRY	507 <u>AORE THAN</u> <u>TOTAL</u> 87 69 67 66 65 62 59 59 58 57 55 55 54 54 54 54	N 50 W 1ST - 69 - 66 65 62 - 50 - 55 55 54 48 54	ICKETS 2ND 7 - 67 - 59 26 8 - - - 59 26 8 - - - - - - - - - - - - -	IN A S 3RD 80 - - - - - 33	EASON	- - -	SEASON 1966-67 1990-91 1965-66 1956-57 2002-03 1957-58 1960-61 1966-67 1957-58 1965-66 1953-54 1957-58 1958-59 1967-68 1965-66
S. ATTARD <u>DWLERS TAKING N</u> K. WILLIAMS T. WOOD A. RUDGELEY G. PARRY P. SULLIVAN W. BALFOUR N. DAY K. CHEVELL J. AITKEN K. WILLIAMS G. PARRY G. PARRY G. PARRY A. RUDGELEY G. PARRY R. HALL	507 <u>AORE THAN</u> <u>TOTAL</u> 87 69 67 66 65 62 59 59 58 57 55 55 54 54 54 54 54 54 54 53	N 50 W 1ST - 69 - 66 65 62 - 50 - 55 55 54 48 54 53	ICKETS 2ND 7 - 67 - 59 26 8 - - 59 26 8 - - 59 26 8 - - 59 26 8 - - - - - - - - - - - - -	IN A S 3RD 80 - - - - - - 33 - 57 - - - - -	EASON	- - - - - - - - - - - - - - - - - - -	SEASON 1966-67 1990-91 1965-66 1956-57 2002-03 1957-58 1960-61 1966-67 1957-58 1965-66 1953-54 1957-58 1958-59 1967-68 1965-66 1962-63
S. ATTARD <u>DWLERS TAKING N</u> K. WILLIAMS T. WOOD A. RUDGELEY G. PARRY P. SULLIVAN W. BALFOUR N. DAY K. CHEVELL J. AITKEN K. WILLIAMS G. PARRY G. PARRY G. PARRY G. PARRY A. RUDGELEY G. PARRY R. HALL R. HOLMES	507 <u>AORE THAN</u> <u>TOTAL</u> 87 69 67 66 65 62 59 59 58 57 55 55 54 54 54 54 54 54 53 53	N 50 W 1ST - 69 - 66 65 62 - 50 - 55 55 54 48 54 48 54 53 3	ICKETS 2ND 7 - 67 - 59 26 8 - - - 59 26 8 - - - - - - - - - - - - -	IN A S 3RD 80 - - - - - - 33 - 57 - - - - -	EASON	- - - - - - - - - - - - - - - - - - -	SEASON 1966-67 1990-91 1965-66 1956-57 2002-03 1957-58 1960-61 1966-67 1957-58 1965-66 1953-54 1957-58 1958-59 1967-68 1965-66 1962-63 1966-67
S. ATTARD <u>DWLERS TAKING N</u> K. WILLIAMS T. WOOD A. RUDGELEY G. PARRY P. SULLIVAN W. BALFOUR N. DAY K. CHEVELL J. AITKEN K. WILLIAMS G. PARRY G. PARRY G. PARRY G. PARRY A. RUDGELEY G. PARRY R. HALL R. HOLMES D. HARVEY	507 <u>AORE THAN</u> <u>TOTAL</u> 87 69 67 66 65 62 59 59 58 57 55 55 54 54 54 54 54 54 54 53 53 53	N 50 W 1ST - 69 - 66 65 62 - 50 - 55 55 54 48 54 48 54 53 3 53	ICKETS 2ND 7 - 67 - 59 26 8 - - 59 26 8 - - 59 26 8 - - 59 26 8 - - - - - - - - - - - - -	IN A S 3RD 80 - - - - - - 33 - 57 - - - - -	EASON	- - - - - - - - - - - - - - - - - - -	SEASON 1966-67 1990-91 1965-66 1956-57 2002-03 1957-58 1960-61 1966-67 1957-58 1965-66 1953-54 1957-58 1965-66 1965-66 1965-66 1962-63 1966-67 1980-81
S. ATTARD <u>DWLERS TAKING N</u> K. WILLIAMS T. WOOD A. RUDGELEY G. PARRY P. SULLIVAN W. BALFOUR N. DAY K. CHEVELL J. AITKEN K. WILLIAMS G. PARRY G. PARRY G. PARRY G. PARRY A. RUDGELEY G. PARRY R. HALL R. HOLMES D. HARVEY D. HARVEY	507 <u>AORE THAN</u> <u>TOTAL</u> 87 69 67 66 65 62 59 59 58 57 55 55 54 54 54 54 54 54 53 53 53	N 50 W 1ST - 69 - 66 65 62 - 50 - 55 55 54 48 54 48 54 53 3	ICKETS 2ND 7 - 67 - 59 26 8 - - 59 26 8 - - 59 26 8 - - 59 26 8 - - 59 26 8 - - 59 26 8 - - 59 26 8 - - 59 26 8 - - - 59 26 8 - - - 59 26 8 - - - - - - - - - - - - -	IN A S 3RD 80 - - - - - - - - - - - - -	EASON	- - - - - - - - - - - - - - - - - - -	SEASON 1966-67 1990-91 1965-66 1956-57 2002-03 1957-58 1960-61 1966-67 1957-58 1965-66 1953-54 1957-58 1965-66 1965-66 1962-63 1966-67 1980-81 1985-86
S. ATTARD <u>DWLERS TAKING N</u> K. WILLIAMS T. WOOD A. RUDGELEY G. PARRY P. SULLIVAN W. BALFOUR N. DAY K. CHEVELL J. AITKEN K. WILLIAMS G. PARRY G. PARRY G. PARRY G. PARRY A. RUDGELEY G. PARRY R. HALL R. HOLMES D. HARVEY	507 AORE THAN TOTAL 87 69 67 66 65 62 59 59 58 57 55 55 54 54 54 54 54 54 53 53 53 53 53 52	N 50 W 1ST - 69 - 66 65 62 - 50 - 55 55 54 48 54 48 54 53 3 53 53 19	ICKETS 2ND 7 - 67 - 59 26 8 - - 59 26 8 - - 59 26 8 - - 59 26 8 - - - - - - - - - - - - -	IN A S 3RD 80 - - - - - - - - - - - - -	EASON		SEASON 1966-67 1990-91 1965-66 1956-57 2002-03 1957-58 1960-61 1966-67 1957-58 1965-66 1953-54 1957-58 1965-66 1965-66 1965-66 1962-63 1966-67 1980-81
S. ATTARD <u>DWLERS TAKING N</u> K. WILLIAMS T. WOOD A. RUDGELEY G. PARRY P. SULLIVAN W. BALFOUR N. DAY K. CHEVELL J. AITKEN K. WILLIAMS G. PARRY G. PARRY G. PARRY G. PARRY A. RUDGELEY G. PARRY R. HALL R. HOLMES D. HARVEY D. HARVEY	507 AORE THAN TOTAL 87 69 67 66 65 62 59 59 58 57 55 55 54 54 54 54 54 54 54 53 53 53 53 52 52	N 50 W 1ST - 69 - 66 65 62 - 50 - 55 55 54 48 54 53 3 53 53	ICKETS 2ND 7 - 67 - 59 26 8 - - 59 26 8 - - 59 26 8 - - 59 26 8 - - 59 26 8 - - 59 26 8 - - 59 26 8 - - 59 26 8 - - - 59 26 8 - - - 59 26 8 - - - - - - - - - - - - -	IN A S 3RD 80 - - - - - - - - - - - - -	EASON		SEASON 1966-67 1990-91 1965-66 1956-57 2002-03 1957-58 1960-61 1966-67 1957-58 1965-66 1953-54 1957-58 1965-66 1965-66 1962-63 1966-67 1980-81 1985-86
S. ATTARD <u>DWLERS TAKING N</u> K. WILLIAMS T. WOOD A. RUDGELEY G. PARRY P. SULLIVAN W. BALFOUR N. DAY K. CHEVELL J. AITKEN K. WILLIAMS G. PARRY G. PARRY G. PARRY G. PARRY G. PARRY R. HULLAMS G. PARRY R. HALL R. HOLMES D. HARVEY S. GUTHRIE	507 AORE THAN TOTAL 87 69 67 66 65 62 59 59 58 57 55 55 54 54 54 54 54 54 53 53 53 53 53 52	N 50 W 1ST - 69 - 66 65 62 - 50 - 55 55 54 48 54 48 54 53 3 53 53 19	ICKETS 2ND 7 - 67 - 59 26 8 - - 59 26 8 - - 59 26 8 - - 59 26 8 - - 59 26 8 - - 59 26 8 - - - 26 26 26 26 26 26 26 26 26 26	IN A S 3RD 80 - - - - - - - - - - - - -	EASON		SEASON 1966-67 1990-91 1965-66 1956-57 2002-03 1957-58 1960-61 1966-67 1957-58 1965-66 1953-54 1957-58 1965-66 1965-66 1962-63 1966-67 1980-81 1985-86 1985-86
S. ATTARD <u>DWLERS TAKING N</u> K. WILLIAMS T. WOOD A. RUDGELEY G. PARRY P. SULLIVAN W. BALFOUR N. DAY K. CHEVELL J. AITKEN K. WILLIAMS G. PARRY G. PARRY G. PARRY G. PARRY A. RUDGELEY G. PARRY R. HALL R. HOLMES D. HARVEY D. HARVEY S. GUTHRIE M. PARRY	507 AORE THAN TOTAL 87 69 67 66 65 62 59 59 58 57 55 55 54 54 54 54 54 54 54 53 53 53 53 52 52	N 50 W 1ST - 69 - 66 65 62 - 50 - 55 55 54 48 54 48 54 53 3 53 53 19 52	ICKETS 2ND 7 - 67 - 59 26 8 - - 59 26 8 - - 59 26 8 - - 59 26 8 - - 59 26 8 - - 59 26 8 - - - 26 26 26 26 26 26 26 26 26 26	IN A S 3RD 80 - - - - - - - - - - - - -	EASON		SEASON 1966-67 1990-91 1965-66 1956-57 2002-03 1957-58 1960-61 1966-67 1957-58 1965-66 1953-54 1957-58 1965-66 1965-66 1962-63 1966-67 1980-81 1985-86 1985-86 1954-55
S. ATTARD <u>DWLERS TAKING N</u> K. WILLIAMS T. WOOD A. RUDGELEY G. PARRY P. SULLIVAN W. BALFOUR N. DAY K. CHEVELL J. AITKEN K. WILLIAMS G. PARRY G. PARRY G. PARRY G. PARRY A. RUDGELEY G. PARRY R. HALL R. HOLMES D. HARVEY D. HARVEY S. GUTHRIE M. PARRY S. MEIER	507 AORE THAN TOTAL 87 69 67 66 65 62 59 59 58 57 55 55 54 54 54 54 54 54 53 53 53 53 53 52 52 52	N 50 W 1ST - 69 - 66 65 62 - 50 - 55 55 54 48 54 48 54 53 3 53 53 19 52	ICKETS 2ND 7 - 67 - 59 26 8 - - 59 26 8 - - 59 26 8 - - 59 26 8 - - 59 26 8 - - 59 26 8 - - - 26 26 26 26 26 26 26 26 26 26	IN A S 3RD 80 - - - - - - - - - - - - -	EASON		SEASON 1966-67 1990-91 1965-66 1956-57 2002-03 1957-58 1960-61 1966-67 1957-58 1965-66 1953-54 1957-58 1965-66 1965-66 1962-63 1966-67 1980-81 1985-86 1985-86 1985-85 1951-52
S. ATTARD DWLERS TAKING M K. WILLIAMS T. WOOD A. RUDGELEY G. PARRY P. SULLIVAN W. BALFOUR N. DAY K. CHEVELL J. AITKEN K. WILLIAMS G. PARRY G. PARRY G. PARRY G. PARRY A. RUDGELEY G. PARRY R. HALL R. HOLMES D. HARVEY D. HARVEY S. GUTHRIE M. PARRY S. MEIER P. BAMBURY	507 AORE THAN TOTAL 87 69 67 66 65 62 59 59 58 57 55 55 54 54 54 54 54 54 53 53 53 53 53 52 52 52 52	N 50 W 1ST - 69 - 66 65 62 - 50 - 55 55 54 48 54 53 3 53 53 19 52	ICKETS 2ND 7 - 67 - 59 26 8 - 59 26 8 - 59 26 8 - 59 26 8 - 59 26 8 - - 59 26 8 - - 59 26 8 - - - 59 26 8 - - - - - - - - - - - - -	IN A S 3RD 80 - - - - - - - - - - - - -	EASON		SEASON 1966-67 1990-91 1965-66 1956-57 2002-03 1957-58 1960-61 1966-67 1957-58 1965-66 1953-54 1957-58 1965-66 1962-63 1966-67 1980-81 1985-86 1985-86 1985-86 1954-55 1951-52 1965-66
S. ATTARD DWLERS TAKING M K. WILLIAMS T. WOOD A. RUDGELEY G. PARRY P. SULLIVAN W. BALFOUR N. DAY K. CHEVELL J. AITKEN K. WILLIAMS G. PARRY G. PARRY G. PARRY G. PARRY A. RUDGELEY G. PARRY A. RUDGELEY G. PARRY R. HALL R. HOLMES D. HARVEY D. HARVEY S. GUTHRIE M. PARRY S. MEIER P. BAMBURY K. WOODCROFT F. MOLSKI	507 AORE THAN TOTAL 87 69 67 66 65 62 59 59 58 57 55 55 54 54 54 54 54 54 53 53 53 53 53 52 52 52 52 52	N 50 W 1ST - 69 - 66 65 62 - 50 - 55 55 54 48 54 53 3 53 53 19 52	ICKETS 2ND 7 - 67 - 59 26 8 - 50 26 8 - 50 26 8 - 50 26 8 - 50 26 8 - 50 26 8 - 50 26 8 - 50 26 8 - 50 26 8 - 50 26 8 - 50 26 8 - 50 - 50 26 8 - 50 26 8 - 50 26 8 - 50 - 50 - 50 26 8 - 50 - - - - - - - - - - - - -	IN A S 3RD 80 - - - - - - - - - - - - -	EASON		SEASON 1966-67 1990-91 1965-66 1956-57 2002-03 1957-58 1960-61 1966-67 1957-58 1965-66 1953-54 1957-58 1965-66 1962-63 1966-67 1980-81 1985-86 1985-86 1985-86 1954-55 1951-52 1965-66 1964-65
S. ATTARD DWLERS TAKING M K. WILLIAMS T. WOOD A. RUDGELEY G. PARRY P. SULLIVAN W. BALFOUR N. DAY K. CHEVELL J. AITKEN K. WILLIAMS G. PARRY G. PARRY G. PARRY G. PARRY G. PARRY A. RUDGELEY G. PARRY R. HALL R. HOLMES D. HARVEY D. HARVEY S. GUTHRIE M. PARRY S. MEIER P. BAMBURY K. WOODCROFT F. MOLSKI I. JOHNSON	507 AORE THAN TOTAL 87 69 67 66 65 62 59 59 58 57 55 55 54 54 54 54 54 54 54 53 53 53 53 53 53 52 52 52 52 51 51	N 50 W 1ST - 69 - 66 65 62 - 50 - 55 55 54 48 54 53 3 53 53 19 52 52 - - - - - - - - - - - - -	ICKETS 2ND 7 - 67 - 59 26 8 - 50 26 8 - 50 26 8 - 50 26 8 - 50 26 8 - 50 26 8 - 50 26 8 - 50 26 8 - 50 26 8 - 50 26 8 - 50 26 8 - 50 - 50 26 8 - 50 26 8 - 50 26 8 - 50 - 50 - 50 26 8 - 50 - - - - - - - - - - - - -	IN A S 3RD 80 - - - - - - - - - - - - -	EASON		SEASON 1966-67 1990-91 1965-66 1956-57 2002-03 1957-58 1960-61 1966-67 1957-58 1965-66 1953-54 1957-58 1965-66 1962-63 1966-67 1980-81 1985-86 1985-86 1985-86 1954-55 1951-52 1965-66 1964-65 1971-72 1979-80
S. ATTARD DWLERS TAKING M K. WILLIAMS T. WOOD A. RUDGELEY G. PARRY P. SULLIVAN W. BALFOUR N. DAY K. CHEVELL J. AITKEN K. WILLIAMS G. PARRY G. PARRY G. PARRY G. PARRY A. RUDGELEY G. PARRY A. RUDGELEY G. PARRY R. HALL R. HOLMES D. HARVEY D. HARVEY S. GUTHRIE M. PARRY S. MEIER P. BAMBURY K. WOODCROFT F. MOLSKI	507 AORE THAN TOTAL 87 69 67 66 65 62 59 59 58 57 55 55 54 54 54 54 54 54 54 53 53 53 53 53 53 52 52 52 52 52 51	N 50 W 1ST - 69 - 66 65 62 - 50 - 55 55 54 48 54 53 3 53 53 19 52 52 - 51	ICKETS 2ND 7 - 67 - 59 26 8 - 50 26 8 - 50 26 8 - 50 26 8 - 50 26 8 - 50 26 8 - 50 26 8 - 50 26 8 - 50 26 8 - 50 26 8 - 50 26 8 - 50 - 50 26 8 - 50 26 8 - 50 26 8 - 50 - 50 - 50 26 8 - 50 - - - - - - - - - - - - -	IN A S 3RD 80 - - - - - - - - - - - - -	EASON		SEASON 1966-67 1990-91 1965-66 1956-57 2002-03 1957-58 1960-61 1966-67 1957-58 1965-66 1953-54 1957-58 1965-66 1962-63 1966-67 1980-81 1985-86 1985-86 1985-86 1954-55 1951-52 1965-66 1964-65 1971-72

CLUB STATISTICS FOR ALL GRADES

ALL PARTNERSHIPS OF 150 RUNS

<u>SCORE</u>	<u>WKT</u>	PARTNERSHIP				OPPONENT	<u>GRADE</u>	SEASON
278*	(2nd)	T. SANDERSON	&	G. RYAN	v's	STRATHFIELD	4TH	1986-87
229*	(3rd)	G. PARRY	&	B. RAE	v's	LANE COVE	1ST	1959-60
202*	(2nd)	T. ROSS	&	S. MORTLOCK	v's	LINDFIELD	5TH	2002-03
199**	(5th)	M.COLLISON / B. D	AVISON	/ P. SULLIVAN	v's	EPPING	1ST	2004-05
182*	(3rd)	G. WESTERBERG	&	G. WADE	v's	PENNANT HILLS	4TH	1982-83
182*	(4th)	C. WATSON	&	M. COLLISON	v's	GEORGES RIVER	1ST	2002-03
181*	(2nd)	C. WHITE	&	G. KASSIS	v's	STRATHFIELD	1ST	1989-90
180*	(2nd)	G. PARRY	&	A. INGLEBY	v's	CANTERBURY	1ST	1956-57
179*	(6th)	B. BALFOUR	&	G. PARRY	v's	RYDE	1ST	1957-58
178*	(1st)	D. NOYES	&	P. PERKINS	v's	EPPING	2ND	1968-69
178*	(4th)	G. PARRY	&	L. HOWARD	v's	ROSEVILLE	1ST	1958-59
178	(3rd)	R. ANANDAPPA	&	C. NOVOSEL	v's	SOUTHERN DIST.	4TH	2004-05
174	(2nd)	J. ALVAREZ	&	G. KASSIS	v's	CANTERBURY	1ST	1988-89
174	(1st)	D. HARVEY	&	R. JANCZUK	v's	BURWOOD	2ND	1975-76
170**	(1st)	M. TROY / M. WOO	D / B. TA	RLINTON	v's	BEXLEY	1ST	1994-95
168	(2nd)	N. DEERY	&	I. COWAN	v's	WARRINGAH	4TH	2001-02
167*	(5th)	L. MARKS	&	L. FRY	v's	BURWOOD	1ST	1968-69
164*	(4th)	G. KENNY	&	T. BYRNES	v's	BURWOOD	3RD	1986-87
162	(6th)	D. ALDERTON	&	R. PARNELL	v's	CANT-BEXLEY	1ST	2001-02
160*	(7th)	C. WATSON	&	B. DONALDSON	v's	PENNANT HILLS	1ST	2003-04
159	(5th)	G. PARRY	&	P.WOOD	v's	EPPING	1ST	1965-66
158*	(4th)	S. ABERCROMBIE	&	A. PICO	v's	WARRINGAH	2ND	1991-92
153*	(6th)	P. PERCEY	&	R. HOLMES	v's	BEXLEY	2ND	1966-67
153	(4th)	M. WARD	&	K. WICKS	v's	STRATHFIELD	1ST	1996-97
153	(4th)	R. LOPEZ	&	A. LOVERIDGE	v's	LINDFIELD	3RD	1998-99
152*	(1st)	S. BLOMFIELD	&	W. SHEARGOLD	v's	STRATHFIELD	4TH	1986-87
152*	(1st)	D. PERKINS	&	G. PARRY	v's	ROSEVILLE	1ST	1953-54
152	(2nd)	S. BLOMFIELD	&	J. HARRIS	v's	BAULKHAM HILLS	4TH	1987-88
151*#	(5th)	D. HARVEY	&	D. NOYES	v's	LANE COVE	4TH	1984-85
151*	(1st)	J. KHALIFEH	&	P. LEACY	v's	CANTERBURY	3RD	1971-72
151*	(5th)	G. WESTERBERG	&	G. KASSIS	v's	BAULKHAM HILLS	U24	1988-89
151*	(1st)	D. ARTHUR	&	W. SAUNDERS	v's	ROSEV-GORDON	5TH	2001-02
150	(3rd)	M. PARRY	&	K. LEE	v's	RYDE	1ST	1951-52
150*	(7th)	M. SCHOLES	&	G. LANGFORD	v's	MACQUARIE UNI	5TH	2003-04
150	(5th)	M. COLLISON	&	B. DONALDSON	v's	MACQUARIE UNI	1ST	2004-05
	* ** #	Signifies this partners Signifies batsman ret Signifies this partner	ired hur		et in t	that grade.		

CENTURIES SCORED SINCE CLUB'S INCEPTION (1951-52) Total 154

٦

<u>SCORE</u>	NAME		<u>OPPONENT</u>	GRADE	SEASON	
201*	C. WATSON	v's	SOUTHERN DISTRICTS	1ST	2002-03	
1877	R. ANANDAPPA	v's	SOUTHERN DISTRICTS	4TH	2004-05	**
177	C. WATSON	v's	GEORGES RIVER	1ST	2002-03	
171	D. ARTHUR	v's	ROSEVILLE-GORDON	5TH	2001-02	
170*	R. LOPEZ	v's	MACQUARIE UNI	3RD	1998-99	
170*	T. ROSS	v's	LINDFIELD	5TH	2002-03	
160	M. COLLISON	v's	EPPING	1ST	2004-05	**
159	D. ALDERTON	v's	CANT-BEXLEY	1ST	2001-02	
156*	G. WESTERBERG	v's	STRATHFIELD	3RD	1982-83	
151*	G. PENNYCOOK	v's	PENNANT HILLS	4TH	2003-04	
150 147*	G. RYAN	v's	STRATHFIELD	4TH	1986-87	
147* 147	I. COWAN	v's	WARRINGAH	4TH	2001-02	
147 144	C. WILKINSON D. PERKINS	v's v's	HOLROYD BEXLEY	3RD 1ST	1995-96 1951-52	
144	G. KASSIS	v s v's	WARRINGAH	151 2ND	1985-86	FINA
144	B. DONALDSON	v s v's	MACQUARIE UNI	1ST	2002-03	PINA
140	G. KASSIS	v s v's	CANTERBURY	151 1ST	1988-89	
138*	T. OWENS	v's	EPPING	151 1ST	1994-95	
138	D. PERKINS	v's	LINDFIELD	151 1ST	1959-60	
138	B. FRANKSON	v s v's	ROSEVILLE	3RD	2003-04	
134	C. WATSON	v's	PENNANT HILLS	1ST	2003-04	
132*	D. METCALFE	v's	HOLROYD	4TH	1994-95	
131*	B. RAE	v's	LANE COVE	1ST	1959-60	
131*	T. ROSS	v's	BLACKTOWN	4TH	1999-00	
131*	R. PALAMINO	v's	BAULKHAM HILLS	4TH	1990-91	
131	M. TROY	v's	BEXLEY	1ST	1994-95	
130*	G. PARRY	v's	LANE COVE	1ST	1959-60	
129*	G. PARRY	v's	ROSEVILLE	1ST	1958-59	
128*	B. FRANKSTON	v's	EPPING	5TH	2001-02	
127*	N. WILLOUGHBY	v's	LINDFIELD	5TH	2000-01	
126*	K. FARLEY	v's	WENTWORTHVILLE	1ST	1983-84	
125	P. WOOD	v's	EPPING	1ST	1965-66	
125	W. MARSHALL	v's	EPPING	3RD	1985-86	
125	G. SMALL	v's	WARRINGAH	1ST	1994-95	
124*	G. RYAN	v's	BURWOOD	5TH	2003-04	
124	T. ROSS	v's	WENTWORTHVILLE	1ST	1982-83	
124	C. WATSON	v's	EPPING	1ST	2002-03	
124	N. YOUNIS	v's	LANE COVE	3RD	1989-90	
124	J. LIDDLE	v's	LANE COVE	2ND	1956-57	
124 123	G. RYAN S. ABERCROMBIE	v's v's	EPPING	3RD 2ND	2000-01	
123	W. MARSHALL	v s v's	WARRINGAH BURWOOD	3RD	1991-92 1986-87	SEMI
121*	R. YOUNAN	v s v's	MACQUARIE UNI	1ST	1997-98	SEIVI
120*	T. MATTHYSZ	v's	ROSEVILLE	2ND	1963-64	
120	A. DOWNTON	v's	STRATHFIELD	4TH	1992-93	
119*	P. PERCEY	v's	BEXLEY	2ND	1966-67	
119*	T. ROSS	v's	LINDFIELD	5TH	2003-04	
118	T. SUCHY	v's		1ST	1975-76	
118	J. COOK	v's	CANTERBURY	4TH	1993-94	
118	J. BELL	v's	BLACKTOWN (2)	5TH	2002-03	
117*	R. GENTLES	v's	LANE COVE	3RD	1980-81	
116	D. PERKINS	v's	PENNANT HILLS	1ST	1952-53	
116	D. HARVEY	v's	BURWOOD	2ND	1975-76	
115*	G. KASSIS	v's	STRATHFIELD	1ST	1989-90	
115*	T. SANDERSON	v's	STRATHFIELD	4TH	1986-87	
115	D. PERKINS	v's	PENNANT HILLS	1ST	1952-53	
115	D. STANFORD	v's	LINDFIELD	1ST	1976-77	
115	T. ROSS	v's	CANTERBURY	3RD	1993-94	
115 115	D. ARTHUR P. HAKIM	v's	ROSEVILLE-GORDON	5TH 4TH	2001-02	
115 114	R. HAKIM D DEDKINS	v's	MACQUARIE UNI	4TH 2ND	2002-03	
114 113	P. PERKINS	v's	BEXLEY	2ND 4TH	1968-69	
113 113	J. BELL R. LOPEZ	v's v's	LANE COVE ROSEVILLE	41H 1ST	1997-98 1995-96	
113	G. DIMERY	v s v's	LANE COVE	151 1ST	1995-96	
112*	B. BALFOUR	v s v's	ROSEVILLE	151 1ST	1954-55	
112	N. RUGLESS	v s v's	STRATHFIELD	2ND	2000-01	QFIN
1112	T. SUCHY	v's	WARRINGAH	2ND	1978-79	×1 111
111	G. KASSIS	v's	WARRINGAH	1ST	1991-92	
111	K. GRIFFITHS	v's	LANE COVE	2ND	1964-65	
111	N. HOPPER	v's	MACQUARIE UNI	2ND	1996-97	
110*	T. SANDERSON	v's	STRATHFIELD	4TH	1986-87	
110	R. CASSEL	v's	BURWOOD	1ST	1964-65	
110	G. PARRY	v's	EPPING	1ST	1965-66	
109*	M. COLLISON	v's	GEORGES RIVER	1ST	2002-03	
109	R. HADLEY	v's	LANE COVE	2ND	1964-65	
109	C. ZAMMITT	v's	WARRINGAH	4TH	1988-89	
109	M. PARRY	v's	ROSEVILLE	1ST	1951-52	
109	M. SCHOLES	v's	GEORGES RIVER	5TH	2003-04	

CENTURIES SCORED SINCE 1951 - 1952 (con't)

	-					
108*	D. SCLAVOS	v's	ROSEVILLE	2ND	1997-98	
108	T. BRISCOE	v's	ROSEVILLE	1ST	1964-65	
108	M. COTTER	v's	LANE COVE	1ST	1987-88	
108	J. BELL	v's	HILLS SHIRE (B'HILLS)	4TH	1998-99	
108	G. CLARKE	v's	WENTWORTHVILLE	3RD	1983-84	
108	W. SHEARGOLD	v's	STRATHFIELD	4TH	1986-87	
107*	D. BETTIOL	v's	ROSEVILLE	4TH	1998-99	
107*	S. BLOMFIELD	v's	STRATHFIELD	4TH	1988-89	
107 107	T. SUCHY M. COTTER	v's v's	MACQUARIE UNI ROSEVILLE	1ST 2ND	1980-81 2000-01	
107	R. HALL	v s v's	CANTERBURY	1ST	2000-01 1964-65	
106*	C. WHITE	v s v's	BURWOOD	U24	1991-92	
100	S. LAING	v's	LINDFIELD	3RD	1982-83	
106	M. COTTER	v's	STRATHFIELD	4TH	1983-84	
106*	C. CLUNAS	v's	BEXLEY	3RD	1995-96	
106	A. LAWSON	v's	BLACKTOWN	3RD	1995-96	
106	B. BERGAN	v's	ROSEVILLE	4TH	2000-01	
106*	B. EDWARDS	v's	ROSEVILLE	4TH	2003-04	
105*	R. HALL	v's	LINDFIELD	1ST	1966-67	
105*	D. FISHER	v's	MACQUARIE UNI	4TH	1991-92	
105	K. LEE	v's	RYDE	1ST	1951-52	
105 105	D. CORBETT G. PARRY	v's v's	SUTHERLAND BEXLEY	1ST 1ST	1953-54 1959-60	
105	G. FARKT N. MATTHEWS	v s v's	LANE COVE	151 1ST	1959-60	
105	C. RYAN	v s v's	PENNANT HILLS	3RD	1986-87	
105	N. LEWIS	v's	PENNANT HILLS	2ND	1954-55	
105	A. MIHALJ	v's	STRATHFIELD	2ND	2004-05	**
105	W. SAUNDERS	v's	WARRINGAH	4TH	1993-94	
105*	S. SATHIAH	v's	BAULKHAM HILLS	3RD	1995-96	
104*	G. RYAN	v's	CANTERBURY	3RD	1987-88	
104*	A. FARLEY	v's	LINDFIELD	4TH	1983-84	
104	L. HOWARD	v's	ROSEVILLE	1ST	1958-59	
104	M. BOWEN	v's	ROSEVILLE	1ST	1974-75	
104 104	M. COTTER	v's	ROSEVILLE PENNANT HILLS	2ND 2ND	1983-84	
104	P. MOONEY N. DEERY	v's v's	EPPING	2ND 3RD	1974-75 2003-04	
104	G. KASSIS	v s v's	HILLS SHIRE (B'HILLS)	2ND	2003-04 1997-98	
103	G. RYAN	v's	BAULKHAM HILLS	3RD	1991-92	
103*	P. PERKINS	v's	MANLY	3RD	1966-67	
103*	C. ZAMMITT	v's	STRATHFIELD	3RD	1985-86	
103	L. MARKS	v's	PENNANT HILLS	1ST	1966-67	
103	D. NOYES	v's	EPPING	2ND	1968-69	
103	T. ROSS	v's	BEXLEY	1ST	1984-85	
103	J. BELL	v's	MACQUARIE UNI	4TH	1995-96	
103	G. PENNYCOOK	v's	SOUTHERN DISTRICTS	3RD	2004-05	**
102*	G. KENNY	v's	MACQUARIE UNI	2ND	1978-79	
102*	S. FREEBURN R. LENARD	v's	SOUTHERN DISTRICTS	3RD	2002-03	**
102* 102	G. PARRY	v's v's	HOLROYD HILLS CANTERBURY	5TH 1ST	2004-05 1956-57	
102	N. DAY	v s v's	SUTHERLAND	131 2ND	1950-57	
102	T. RICHARDS	v's	LINDFIELD	4TH	1984-85	
102	S. ABERCROMBIE	v's	LINDFIELD	1ST	1991-92	
102	N. MATTHEWS	v's	BEXLEY	1ST	1966-67	
102	M. COLLISON	v's	ROSEVILLE	1ST	2002-03	
101*	R. LOPEZ	v's	LANE COVE	3RD	1998-99	
101*	D. NOYES	v's	RYDE	2ND	1967-68	
101*	P. GANE	v's	EPPING	2ND	1975-76	
101*	L. FRY	v's	MACQUARIE UNI	2ND	1973-74	
101* 101*	C. RYAN N DEEDV	v's	ROSEVILLE HOLROYD HILLS	4TH 4TH	1986-87	
101	N. DEERY R. HALL	v's v's	SUTHERLAND	4TH 1ST	2002-03 1962-63	
101	G. GUTHRIE	v s v's	MACQUARIE UNI	3RD	1983-84	
101	R. HALL	v's	CANTERBURY	1ST	1964-65	
100*	D. HUDSON	v's	MACQUARIE UNI	2ND	1983-84	
100*	P. WOOD	v's	ROSEVILLE	2ND	1966-67	
100*	W. MARSHALL	v's	EPPING	3RD	1987-88	
100*	T. SUCHY	v's	CANTERBURY	1ST	1968-69	
100*	G. BRAZIER	v's	ROSEVILLE	2ND	1970-71	
100*	J. AFFLECK	v's	LINDFIELD	5TH	2001-02	
100*	M. ROUILLON	v's	BURWOOD	5TH	2004-05	**
100	G. PARRY	v's	BURWOOD	1ST	1951-52	
100	D. PERKINS T. POSS	v's	LANE COVE	1ST 2ND	1951-52	
100 100	T. ROSS D. HARVEY	v's v's	CANTERBURY LANE COVE	2ND 4TH	1980-81 1984-85	FINAL
100	B. COUPAR	v s v's	PENNANT HILLS	2ND	1984-83 1986-87	TINAL
100	G. KENNY	v s v's	PENNANT HILLS	2ND 2ND	1982-83	

SEVE	N WICKETS	IN AN	INN	INGS SINCE	(1951-52) 1	otal 101	
<u>WKTS</u>	NAME			<u>OPPONENT</u>	GRAD	<u>E SEASON</u>	
10/43	K. WILLIAMS		v's	SYDNEY UNI	3RD	1966-67	
9/40 8/2	G. PARRY		v's	HORNSBY	1ST	1953-54	
8/2 8/13	D. HARVEY R. JOHNSON		v's v's	LINDFIELD STRATHFIELD	1ST 3RD	1985-86 1986-87	
8/13 8/18	D. DAWSON		v s v's	SOUTHERN DISTRI		2002-03	
8/21	B. MEREDITH		v's	RYDE	2ND	1960-61	
8/24	V. ELLIOTT		v's	BEXLEY	1ST	1974-75	
8/27	R. JOHNSON		v's	RYDE	1ST	1972-73	
8/28 8/28	D. HARVEY G. PARRY		v's v's	LINDFIELD UNKNOWN	1ST 1ST	1983-84 1956-57	
8/33	D. GILLARD		v s v's	WENTWORTHVILL		1930-37	
8/34	I. ZUBAK		v's	MACQUARIE UNI	2 3112 4TH	1985-86	
8/34	S. MEIER		v's	UNKNOWN	1ST	1951-52	
8/35	P. ROSBOROUGH		v's	CANTERBURY	4TH	1988-89	
8/36	G. KASSIS		v's	BEXLEY	U24	1989-90	
8/38 8/43	P. ABBOUD A. DOWNTON		v's v's	SOUTHERN DISTRI WENTWORTHVILL		2002-03 1989-90	SEM
8/44	R. JOHNSON		v s v's	ROSEVILLE	3RD	1982-83	
8/51	M. McDERMOTT		v's	HILLS SHIRE (B'HI	LLS) 2ND	1998-99	
8/53	P. SULLIVAN		v's	PENNANT HILLS	1ST	2003-04	
8/55	M. WOOD		v's	MACQUARIE UNI	3RD	1996-97	
8/61 8/65	K. WOODCROFT R. TURNBULL		v's v's	SUTHERLAND BEXLEY	3RD 2ND	1964-65 1968-69	
8/81	A. RUDGELEY		v's	LANE COVE	1ST	1968-69	
7/3	T. OWENS		v's	WARRINGAH	4 T H	1993-94	
7/8	W. BALFOUR		v's	ROSEVILLE	1ST	1962-63	
7/9 7/1 4	T. PALMER		v's	LANE COVE	2ND	1999-00	
7/14 7/15	G. LANGLEY D. HARVEY		v's v's	EPPING WARRINGAH	4TH 1ST	1988-89 1978-79	
7/16	D. GILLARD		v s v's	LINDFIELD	3RD	1978-79	
7/16	W. BALFOUR		v's	UNKNOWN	1ST	1956-57	
7/18	D. HARVEY		v's	BEXLEY	1ST	1976-77	
7/19	G. REYNOLDS		v's	EPPING	4TH	1998-99	
7/21 7/23	R. JOHNSON R. JOHNSON		v's v's	PENNANT HILLS BURWOOD	2ND 2ND	1981-82 1987-88	
7/23	G. PARRY		v s v's	UNKNOWN	210D 1ST	1987-88	
7/23	S. ROY		v's	STH EAST SYDNEY		1995-96	
7/23	M. ROSE		v's	EPPING	4TH	1995-96	
7/24	T. BURTON		v's	EPPING	2ND	1988-89	
7/24 7/24	J. ETTO G. PARRY		v's v's	LANE COVE CANTERBURY	2ND 1ST	1985-86 1962-63	
7/25	T. BURTON		v s v's	WENTWORTHVILL		1902-03	
7/27	D. ROLL		v's	WARRINGAH	2ND	1984-85	
7/27	R. HALL		v's	SUTHERLAND	1ST	1966-67	
7/27	M. McDERMOTT		v's	WARRINGAH	3RD	1995-96	
7/29 7/29	G. PARRY I. JOHNSON		v's v's	EPPING MACQUARIE UNI	1ST 1ST	1962-63 1976-77	
7/29	W. SHEARGOLD		v s v's	CANTERBURY	4TH	1970-77	
7/29	M. WOOD		v's	BLACKTOWN	3RD	1994-95	
7/30	****		v's	STRATHFIELD	4TH	1985-86	
7/30	N. DAY		v's	LINDFIELD	2ND	1960-61	
7/30 7/31	A. SMEE W. BALFOUR		v's v's	ROSEVILLE PENNANT HILLS	2ND 1ST	1977-78 1964-65	
7/31	G. PARRY		v s v's	RYDE	151 1ST	1961-62	
7/32	S. VIDLER		v's	ROSEVILLE	1ST	1998-99	
7/32	J. BERRY		v's	PENNANT HILLS	1ST	1975-76	
7/32	G. SIMMONS		v's	LANE COVE	3RD	1974-75	
7/32 7/33	J. DOWLING B. MOORE		v's v's	GEORGES RIVER LINDIELD	1ST 2ND	2003-04 1973-74	
7/33	M. PARRY		v s v's	UNKNOWN	1ST	1973-74	
7/33	M. McDERMOTT		v's	WARRINGAH	3TH	1999-00	
7/34	D. PERKINS		v's	UNKNOWN	1ST	1955-56	
7/34	K. REMINGTON		v's	UNKNOWN	1ST	1951-52	
7/34 7/35	M. KENNEDY S. GUTHRIE		v's v's	MACQUARIE UNI WENTWORTHVILL	4TH E 2ND	1987-88 1985-86	
7/35	B. MOORE		v s v's	CANTERBURY	2ND 2ND	1985-86	
						1/00/0/	

SEVEN WICKETS OR MORE IN AN INNINGS (cont'd)

7/35	M. PARRY	v's	UNKNOWN	1ST	1953-54	
7/35	M. McDERMOTT	v's	WARRINGAH	3TH	2000-01	QFINAL
7/35	J. KING	v's	EPPING	5TH	2001-02	
7/36	I. JOHNSON	v's	BURWOOD	1ST	1978-79	
7/37	J.SKINNER	v's	LINDFIELD	1ST	1963-64	
7/38	K. WILLIAMS	v's	EPPING	3RD	1965-66	
7/40	G. WILLMOTT	v's	UNKNOWN	2ND	1956-57	
7/40	R. HOLMES	v's	LANE COVE	2ND	1966-67	
7/40	J. BERRY	v's	RYDE	1ST	1965-66	
7/41	A. SMEE	v's	CANTERBURY	2ND	1970-71	
7/41	G. PARRY	v's	BURWOOD	1ST	1958-59	
7/42	F. MOLSKI	v's	MACQUARIE UNI	2ND	1980-81	
7/42	K. WILLIAMS	v's	WESTERN SUBURBS	3RD	1965-66	
7/42	M. BENSEMANN	v's	LINDFIELD	2ND	1991-92	
7/44	R. YOUNAN	v's	STRATHFIELD	1ST	1997-98	
7/45	L. WATKINS	v's	PENNANT HILLS	2ND	1963-64	
7/45	M. PARRY	v's	UNKNOWN	1ST	1954-55	
7/46	A. JULIEN	v's	WENTWORTHVILLE	4TH	1988-99	
7/47	F. MOLSKI	v's	LANE COVE	1ST	1975-76	
7/48	R. HOLMES	v's	LANE COVE	2ND	1966-67	
7/50	A. RUDGELEY	v's	RYDE	2ND	1962-63	
7/51	N.DAY	v's	EPPING	2ND	1960-61	
7/51	D. BURTON	v's	BLACKTOWN	3RD	1999-00	
7/52	A. RUDGELEY	v's	EPPING	1ST	1967-68	
7/52	A. OSTLER	v's	CANTERBURY	3RD	1968-69	
7/53	W. SHEARGOLD	v's	WARRINGAH	4TH	1987-88	
7/55	S. GUTHRIE	v's	EPPING	3RD	1980-81	
7/57	G. BERRY	v's	EPPING	2ND	1965-66	
7/58	D. GILLARD	v's	PENNANT HILLS	3RD	1975-76	
7/61	W. BALFOUR	v's	EPPING	1ST	1959-60	
7/63	K. WILLIAMS	v's	CANTERBURY	3RD	1966-67	
7/66	D. HARVEY	v's	CANTERBURY	1ST	1976-77	
7/73	D. HARVEY	v's	PENNANT HILLS	1ST	1977-78	
7/99	I. JOHNSON	v's	WENTWORTHVILLE	1ST	1979-80	

HATRICKS TAKEN (Total 18)

1ST	GRADE	W. PEPPER	v's HILLS SHIRE	1996-97 (B,L,C)
		J. DOWLING	v's ROSEVILLE	2000-01 (C,C,B)
2ND	GRADE	K. WOODCROFT	v's LINDFIELD	1965-66 (B,B,B)
		S. HOLMES	v's SUTHERLAND	1967-68 (B,L,B)
		G. SAUNDERS	v's WENTWORTHVILLE	1981-82 (L,B,B)
		M. KOSZEK	v's STRATHFIELD	1995-96 (L,L,L)
		B. STONE	v's STRATHFIELD	1995-96 (C,C,B)
3RD	GRADE	G. SIMMONS	v's LINDFIELD	1964-65 (B,C,B)
		S. GREENTREE	v's UNI NSW	1964-65 (L,L,B)
		K. WILLIAMS	v's LANE COVE	1965-66 (B,L,C)
		D. TRIBOLET	v's WENTWORTHVILLE	1977-78 (L,B,C)
		W. MARSHALL	v's PENNANT HILLS	1985-86 (B,L,C)
		W. GREEN	v's LANE COVE	1993-94 (C,B,S)
		J. DOWLING	v's HOLROYD	1996-97 (B,B,C)
		M. EGAN	v's HILLS SHIRE	1998-99 (B,B,L)
		M. MITCHELL	v's STRATHFIELD	2001-02 (C,C,L)
		S. LIYANAGE	v's LANE COVE	2004-05 (TBA)
4TH	GRADE	W. SAUNDERS	v's LANE COVE	1995-96 (C,C,L)
5TH	GRADE	J. KING	v's EPPING	2001-02 (C,B,L)
		(B =BC	WLED, C =CAUGHT, L =LBW, S=STUM	(PED)

BATSMEN 1000 RUN CLUB - 117 Members Since 1951

	NAME	TOT	<u>RUN</u> <u>1ST</u>	<u>RUN</u> <u>2ND</u>	RUN 3RD	RUN 4TH	MET CUP	INN	<u>NO</u>	<u>50</u>	<u>100</u>	HS	AVE	<u>CTCH</u>	MTCH
т.	SUCHY	7335	4773	1719	800	43	_	382	39	26	4	118	21.38	154	340
G.	PARRY	6368	6365	-	3	-	-	225	14	41	6	130	30.18	150	205
м.	COTTER	5436	1062	2371	1413	489	101	266	22	30	4	108	22.28	104	242
T.	ROSS	5429	2558	642	1129	468	632	215	21	25	8	170 x	27.98	213	213
w.	SHEPHERD	5234	70	2029	1796	1339	-	317	52	13	0	91 x	19.75	186	310
R.	GENTLES	5099	2620	590	1454	435	-	277	39	18	1	117 x	21.42	120	257
К.	COLLINS	5083	2293	1785	905	100	-	258	50	19	0	92	24.44	97	253
Р.	PERCEY	4685	669	2589	984	443	-	286	45	15	1	119 x	19.44	141	265
J.	ROSS	4343	4021	277	45	-	-	251	15	16	0	91	18.40	292	210
D.	NOYES	4217	1611	1803	508	295	-	236	24	17	2	103	19.89	89	215
Р.	PERKINS	4176	348	3007	821	-	-	288	12	13	2	114	15.13	88	170
G.	RYAN	3803	169	1061	1763	660	150	208	21	12	5	150	20.34	69	181
R.	JOHNSON	3671	1952	920	623	176	-	205	46	15	0	91	23.09	87	187
D. J.	TRIBOLET BELL	3579 3522	36 0	2537 78	966 97	40 3207	- 140	331 162	41 13	9 12	0 4	68 118	12.34 23.64	270 163	358 146
л. В.	BALFOUR	3424	3417	7	-	-	-	186	27	12	1	113	23.04	105	140
G.	KENNY	3417	86	1683	1355	293	-	168	11	16	2	102	21.76	37	140
D.	PERKINS	3290	3290	-	-	-	-	115	4	18	5	144	29.64	35	130
P.	MOONEY	3121	-	1044	2077	-	-	185	15	14	1	104	18.36	80 50	140
S. D.	BLOMFIELD VEIGEL	3092 3060	0 485	18 1959	693 528	2317 88	- 64	201 206	17 22	10 8	1 0	107 x 73	16.80 16.63	59 109	182 186
Б. К.	GRIFFITHS	2974	1508	1466	-	-	-	143	6	13	1	111	21.71	158	120
К.	WICKS	2967	2539	134	92	202	0	160	14	12	0	96	20.32	54	142
G.	KASSIS	2752	1968	659	100	25	-	125	11	9	5	144	24.14	45	112
R.	LOPEZ	2683	952	941	776	14	0	102	15	13	3	170 x	30.84	27	88
В. D.	TARLINTON BETTIOL	2642 2638	1409 18	650 1268	490 765	93 587	- 0	186 149	17 12	9 7	0 1	74 107	15.63 19.26	129 50	158 130
N.	HOPPER	2630	110	1180	869	346	125	155	12	, 11	1	111	18.39	158	143
I.	JOHNSON	2575	1769	385	227	194	-	168	38	7	0	77	19.81	91	171
Р.	WOOD	2572	1596	976	-	-	-	137	16	10	2	125	21.26	25	115
N. L.	RUGLESS REES	2401 2352	1397 1255	898 894	106 183	0 20	0	131 147	9 10	9 10	1 0	112 94	19.68 17.17	47 66	108 140
L. L.	MARKS	2332	1255	379	-	- 20	-	147	9	6	1	103	17.17	52	140
G.	SANDERS	2316	0	4	269	870	1173	141	5	8	0	93	17.03	36	119
М.	WOOD	2310	1369	12	856	57	16	160	29	4	0	95	17.63	70	158
R.	HALL WATSON	2278	2105	173	-	-	-	99	10 9	4 9	4	106 201.1 x	25.60	49	95 52
C. R.	BARBON	2242 2218	2242 0	0 437	0 1553	0 223	0 5	62 109	9 19	9 12	4 0	201.1 X 89	42.30 24.64	24 59	53 112
D.	SCLAVOS	2202	1399	269	534	0	-	123	15	10	1	108 x	20.39	76	107
D.	STANFORD	2191	2180	11	-	-	-	93	8	13	1	115	25.78	44	105
P.	COSTIN	2079	142	553	1048	230	106	143	12	5	0	78	15.87	56	129
S. A.	FREEBURN INGLEBY	2077 2058	79 2058	747	912	223	- 116	99 128	11 11	11 9	1 0	102.1 x 74	23.60 17.59	61 72	98 125
М.	ROUILLON	1961	50	275	476	496	664	147	21	5	1	100.1 x	15.56	93	141
S.	FINCH	1934	175	1461	298	-	-	133	12	7	0	69	15.98	130	130
К.	HARRISON	1922	16	1455	451	-	-	195	24	3	0	54	11.24	38	180
G. E.	WESTERBERG BURGIN	1905 1900	351 485	886 1088	460 327	208	-	102 94	14 10	4 11	1 0	151 x 85	21.65 22.62	52 27	94 125
E. D.	HARVEY	1900	485 1375	212	- 521	- 299	-	94 111	8	6	2	85 116	18.31	76	123
N.	WILLOUGHBY	1882	136	494	801	272	179	117	7	5	1	127 x	17.11	43	99
N.	MATTHEWS	1865	1865	-	-	-	-	61	2	7	2	105	31.61	86	70
S.	KING MIHALI	1847	-	247	1329	271	-	114	12	8	0	75	18.11	51 82	122
A. J.	MIHALJ SCORGIE	1832 1806	134 221	1048 1442	460 143	- 31	- 159	85 120	4	11 3	0 0	105 76	22.62 17.37	83 60	83 94
л. М.	PARRY	1802	1802	-	-	-	-	74	4	9	1	109	25.74	43	70
D.	DIAS	1797	3	801	500	493	0	150	22	4	0	68 x	14.04	52	137
G.	WADE	1784	24	416	1012	332	-	115	16	5	0	83 x	18.02	40	90
W. P	MARSHALL LEACY	1780 1693	303	24 267	1401 1426	52	-	68 119	14 8	8 2	3 0	125 76	32.96 15.25	26 17	54 60
1.	JEAU I	1073	_	207	1420	-	-	119	0	2	0	/0	13.23	17	

BA	ATSMEN	100

00

RUN

CLUB - 117 Members Since 1951

	NAME	TOT	<u>RUN</u> <u>1ST</u>	RUN 2ND	RUN 3RD	RUN 4TH	MET CUP	INN	<u>NO</u>	<u>50</u>	<u>100</u>	HS	AVE	<u>CTCH</u>	MTCH
L.	PENDREIGH	1691	6	1264	301	120	0	147	26	5	0	65	13.98	59	151
S.	ABERCROMBIE	1660	1138	494	23	5	-	76	3	7	2	123	22.74	66	66
с.	DALEY	1643	62	765	576	212	28	103	12	, 9	0	75	18.05	85	95
С. М.	HOLMES	1576	02	450	273	853	0	112	11	4	0	73 x	15.60	60	116
A.	SMEE	1574	121	836	585	32	-	150	20	2	0	52	12.11	105	142
Т.	BYRNES	1571	-	51	1154	366	-	82	10	5	0	93	21.82	31	71
R.	HADLEY	1567	386	1095	86	-	-	103	8	2	1	109	16.49	61	135
В.	HANSHAW	1558	312	1016	159	71	-	84	6	7	0	70 x	19.97	23	71
М.	COLLISON	1553	1553	0	0	0	0	47	5	8	3	160	36.98	92	42
N.	DAY	1537	13	1276	248	-	-	107	18	5	1	102	17.27	33	130
C.	O'NEILL	1510	165	1345	0	0	0	85	12	9	0	89	20.68	21	76
В.	TRIBOLET	1492	835	335	322	-	-	193	64	2	0	77 x	11.57	81	219
Р.	KLEIN	1485	41	412	1032	-	-	100	10	5	0	93	16.50	37	101
J.	NOVOSEL	1480	5	595	405	398	77	90	8	5	0	65	18.05	47	85
G.	GUTHRIE	1446	59	770	592	25	-	92	7	5	1	101	17.01	78	82
N.	DEERY	1426	0	116	453	435	422	82	11	3	2	104	20.08	34	80
Н. Ј.	HARRISON DAVINO	1406	1247	100	59 280	-	-	117 100	19	1	0 0	52 60	14.35 15.23	63 50	155 95
J. W.	SAUNDERS	1401 1355	29 0	735 256	389 293	248 522	- 284	73	8 6	4 5	1	60 105	20.22	59 24	93 67
и. В.	TRELOAR	1350	511	406	325	522	51	107	14	5	0	83 x	14.52	24 54	99
G.	BERRY	1338	40	342	956	-	-	110	13	2	0	65 X	13.79	27	85
о. Т.	BRISCOE	1327	1327	-	-	-	-	77	8	3	1	108	19.23	24	65
C .	WILKINSON	1324	921	49	303	51	-	56	2	8	1	147	24.52	64	49
J.	WALSH ""	1308	19	202	404	683	-	136	30	4	0	59 x	12.34	41	157
B.	COUPAR	1286	538	529	219	-	-	83	20	4	1	100	20.41	55	84
J.	HARRIS	1280	-	39	340	901	-	83	8	5	0	95	17.07	48	77
v.	CONNOR	1271	728	152	254	137	-	119	22	3	0	70 x	13.10	63	127
В.	MOORE	1234	189	854	191	-	-	128	30	2	0	78 x	12.59	39	145
R.	KNOTT	1232	789	443	-	-	-	112	14	2	0	64	12.57	30	96
М.	TRELOAR	1221	0	401	197	292	331	68	5	3	0	82	19.38	17	61
К.	JAMES	1218	248	204	766	-	-	99	15	2	0	76	14.50	38	76
К.	GOUGH	1215	8	803	404	-	-	137	26	2	0	70	10.95	42	85
L.	HOWARD	1210	938	272	-	-	-	85	13	4	1	104	16.81	45	80
D.	WRIGHT	1207	656	304	231	16	-	65	5	2	0	65 128	20.12	35	69 50
В. Р.	FRANKSON McDERMID	1198 1171	0 301	55 728	823 45	170 97	150	55 57	6 10	7 6	1 0	138 86 x	24.45 24.91	22 30	50 54
г. G.	LANGLEY	11/1	26	228	43 552	360	-	58	4	5	0	90 x	24.91 21.59	51	53
О. А.	LOVERIDGE	1162	7	343	726	16	70	73	7	4	0	99	17.61	100	72
S.	PERKS	1143	0	40	542	561	-	48	4	8	0	81	25.98	25	42
R.	WILEY	1132	808	241	83	_	-	52	4	6	0	87	23.58	22	49
М.	TROY	1130	1130	0	0	0	-	54	1	7	1	131	21.32	11	40
C.	NOVOSEL	1090	0	0	251	780	59	83	8	5	0	73	14.53	46	84
М.	BENSEMAN	1088	526	473	89	0	-	74	13	3	0	65 x	17.84	28	64
C.	ZAMMITT	1081	233	227	327	294	-	41	2	4	2	109	27.72	13	36
S.	LUCAS	1081	-	339	674	68	-	75	13	2	0	83	17.44	36	65
К.	FARLEY	1064	598	466	-	-	-	64	9	2	1	126 x	19.35	35	58
A.	FARLEY	1063	33	255	319	456	-	48	5	5	1	104 x	24.72	35	41
C.	WHITE	1062	822	76	130	34	0	39	0	10	0	90	27.23	28	36
В.	DONALDSON	1058	1001	57	0	0	0	40	3	6	1	143	28.59	16	41
D.	CORBETT	1037	1037	-	-	-	-	48	0	5	1	105	21.60	23	49
J. D	COOK	1037	450	453	3	131	0	93	24	1	1	118 82 m	15.03	28	90 40
P. D	SMITH CASSELL	1017	0	0	0	778	239	54	2	7	0	82 x	19.56 30.76	20	49 71
R. F.	CASSELL WICKS	1015 1011	975 1	- 870	40 140	-	-	39 76	6 4	5 4	1 0	110 80	30.76 14.04	19 20	71 79
г. D.	BURTON	1011	206	72	707	- 24	0	76	4 16	4	0	80 78	14.04 17.40	20 30	79 87
D. R.	JANCZUK	1009	200	744	62	- 24	-	74	3	3 3	0	78 53	17.40	28	87 77
B.	BURTON	1000	189	485	298	32	_	77	6	5	0	66	13.01	28	74
Б. К.	THAYANANTHAN	1004	0	798	205	0	0	52	3	5	0	81	20.47	19	47
										-	-	-			

BOWLERS 100 WICKET CLUB (Since 1951)

	NAME	TOT	<u>WKT</u> <u>1ST</u>	WKT 2ND	WKT <u>3RD</u>	WKT 4TH	<u>WKT</u> <u>5TH</u>	OVER	M	RUNS	BEST	<u>5</u> FOR	AVE	СТСН	MTCH
G.	PARRY	613	613	0	0	0	0	2492	494	7377	9\40	36	12.03	150	205
R.	JOHNSON	595	310	140	98	47	0	2669	603	7181	8\13	30	12.07	87	187
A.	RUDGELEY	575	330	231	14	0	0	2532	367	9420	8\81	29	16.38	65	210
D.	TRIBOLET	460	5	298	151	6	0	1718	193	7706	6\18	11	16.75	270	358
I.	JOHNSON	398	306	47	28	17	0	2478	623	6154	7\29	20	15.46	91	171
w .	BALFOUR	386	386	0	0	0	0	1549	186	5591	7\8	16	14.48	126	275
В.	TRIBOLET	350	230	94	25	1	0	2200	435	6123	6\15	10	17.49	81	219
D.	HARVEY	311	272	29	0	10	0	1551	383	3964	8\2	20	12.75	76	109
A.	SMEE	274	35	131	108	0	0	1251	301	4028	7\30	8	14.70	105	142
J.	DOWLING	272	231	13	27	1	0	1512	312	4411	7\32	15	16.22	22	107
D.	ADAMS	269	0	61	133	75	0	1664	393	4344	7\30	6	16.15	43	134
v .	CONNER	265	144	41	53	27	0	1628	407	4221	6\9	10	15.93	63	127
м.	McDERMOTT	259	2	94	150	13	0	1580.3	355	4388	8\51	11	16.94	29	102
В.	MOORE	254	78	155	21	0	0	1223	165	4270	7\33	10	16.81	39	145
S.	GUTHRIE	244	135	75	32	2	0	1670	405	4231	7\35	8	17.34	42	121
D.	GILLARD	231	0	0	231	0	0	724	120	3123	8\33	12	13.52	34	79
K.	GOUGH	218	2	125	91	0	0	831	106	2930	6\35	5	13.44	42	85
J.	WALSH ""	216	5	47	88	76	0	1491	342	3915	6\43	5	18.13	41	157
R.	HALL	215	213	2	0	0	0	1024	135	3615	7\27	9	16.81	49	95
J.	SKINNER	214	195	17	2	0	0	1024	182	3399	7\37	8	15.88	82	137
N.	DAY	206	0	192	14	0	0	767	87	2737	7\30	10	13.29	33	130
						_	_								
	BERRY	189	168	21	0	0	0	863	86	3406	7\32	10	18.02	39	90
	MITCHELL	184	72	55	52	3	2	1119	251	3256	5\22	6	17.70	21	93
	PENDREIGH HOLMES	183 179	2 19	139	37 34	5	0	1086	199	3040	6\65	5	16.61	59	151
	MOLSKI	179	98	126 62	19	0	0	730 830	123 154	2350 2669	6\25 7\42	13 8	13.13 14.91	14 35	135 85
	HARRISON	179	98 156	12	19	0	0	830 684	64	2965	7\42 5\41	8 1	14.91	55 63	85 155
	SIMMONS	176	136	70	87	0	0	703	97	2903	7\32	1 10	15.69	24	101
	POTTER	174	0	1	21	102	50	1110	264	2925	5\12	2	16.81	31	97
	BURTON	172	37	15	119	102	0	1110	249	3058	7\51	5	17.78	30	87
	WOOD (Tom)	1/2	166	0	0	0	0	1045	294	2076	6\28	13	12.51	20	47
	WOOD	166	26	0	124	14	2	11045	281	2667	8\55	8	16.07	70	158
							_				5,00	Ŭ			

BOWLERS 100 WICKET CLUB (Since 1951)

	NAME	тот	WKT	WKT	WKT	WKT	WKT	OVER	M	RUNS	BEST	5	AVE	СТСН	мтсн
			<u>1ST</u>	<u>2ND</u>	<u>3RD</u>	<u>4TH</u>	<u>5TH</u>	<u>U III</u>		Rento		FOR			
м	PARRY	159	159	0	0	0	0	545	71	1941	7\33	12	12.21	43	70
	KASSIS	159	117	22	6	13	0	1127	276	2783	6\29	5	12.21	45	113
	ROSE	158	6	76	63	13	0	1214	236	3650	7\23	5	23.10	28	99
	KNEZEVIC	157	43	71	41	2	0	999	232	2624	6\27	3	16.71	17	74
	SHEPHERD	155	0	47	72	36	0	917	153	3436	6\19	2	22.17	186	310
	STONE	147	5	111	21	10	0	1309	308	3519	5\3	2	23.94	27	97
K.	WILLIAMS	144	0	7	137	0	0	466	89	1580	10\43	9	10.97	23	27
s.	MEIER	143	143	0	0	0	0	569	100	1705	8\34	10	11.92	10	52
К.	WICKS	142	128	5	0	9	0	851	169	2782	6\53	4	19.59	54	139
J.	СООК	138	72	63	2	1	0	959	231	2609	5\32	1	18.91	28	90
Р.	JACKYMIN	134	22	96	14	2	0	765	133	2696	6\29	3	20.12	36	101
В.	COUPAR	133	52	56	25	0	0	791	188	2137	5\42	2	16.07	55	84
G.	WESTERBERG	131	19	68	36	8	0	877	175	2606	6\30	3	19.89	52	94
В.	HEDDLE	128	4	90	23	11	0	740	207	1709	5\39	2	13.35	16	58
т.	SUCHY	127	48	32	44	3	0	850	272	2740	6\41	3	21.57	154	340
К.	WOODCROFT	126	34	49	43	0	0	481	92	1674	8\61	7	13.29	11	39
G.	BERRY	125	1	46	78	0	0	520	66	2195	7\57	2	17.56	27	85
G.	KENNY	124	1	63	59	1	0	798	188	2176	6\21	4	17.55	37	140
C.	O'NEILL	124	9	108	0	0	7	780	157	2354	5\27	3	18.98	21	76
D.	ROLL	122	8	68	43	3	0	716	218	1489	7\27	7	12.20	19	51
Р.	SULLIVAN	121	121	0	0	0	0	678	195	1485	8\53	4	12.27	13	39
S.	PHILIPSON	119	119	0	0	0	0	739	148	2281	6\50	3	19.17	13	58
В.	MEREDITH	118	0	118	0	0	0	464	76	1672	8\21	5	14.17	15	54
R.	HADLEY	115	12	95	8	0	0	615	122	1882	6\21	2	16.37	61	135
Р.	COSTIN	115	0	19	74	11	11	749	194	2066	5\13	3	17.97	56	129
C.	DALEY	107	8	31	53	13	2	597.4	114	1982	5\27	1	18.52	82	94
	McDERMID	106	28	53	3	22	0	590	129	1640	5\24	2	15.47	30	54
	MASTERSON	106	7	77	6	16	0	788	236	1819	6\15	7	17.16	31	55
	AITKEN	106	73	8	0	10	15	403	69	1271	6\44	3	11.99	21	71
	BELL	106	0	0	37	69	0	698	171	1854	5\19	5	17.49	12	54
	WARNER	105	0	33	21	51	0	812	238	1847	6\27	4	17.59	24	80
	KASSIS	105	0	1	20	84	0	756	145	2008	6\67	4	19.12	12	60
	KLEIN	105	0	29	76	0	0	611	109	2053	5\32	1	19.55	37	101
	O'BRIEN	104	0	1	53	50	0	892	200	2691	6\40	3	25.88	26	62
	LAGATS	102	0	33	47	22	0	645	139	1689	5\23	1	16.56	20	56
J.	MOLONEY	101	101	0	0	0	0	803	231	1862	6\12	3	18.44	14	59

ſ	C	LUB	STATISTICS	FOR	ALL	GRADES	
	TEAM	SCC	ORES OF 300 + 1	MADE	BY A	AUBURN	
SCORE			OPPONENT			GRADE	SEASON
6 / 406 4 / 382	dec dec	v's v's	LANE COVE GEORGES RIVER			2ND 1ST	1964 - 65 2002 - 03
377 8/376	dec	v's v's	ROSEVILLE EPPING			151 1ST 1ST	1964 - 65 2004 - 05
368 5 / 359	utt	v's v's	WARRINGAH ROSEVILLE-GORDON			2ND 5TH	1985 - 86 2001 - 02
9 / 357 8 / 352	dec dec	v's v's	MACQUARIE UNI MACQUARIE UNI			1ST 3RD	2002 - 03 1998 - 99
9 / 350 350	dec	v's v's	STRATHFIELD LANE COVE			2ND 4TH	2004 - 05 1984 - 85
4 / 348 345	dec	v's v's	SOUTHERN DISTRICTS CANT-BEXLEY			1ST 1ST	2002 - 03 2001 - 02
345 5 / 343	dec	v's	LINDFIELD WARRINGAH LANE COVE			1ST 4TH 1ST	2004 - 05 2001 - 02
343 342 6 / 338	dec	v's v's v's	LANE COVE PENNANT HILLS MACQUARIE UNI			151 4TH 1ST	1952 - 53 2003 - 04 2004 - 05
7 / 337 7 / 335	dec dec	v's v's	SOUTHERN DISTRICTS BAULKHAM HILLS			4TH 1ST	2002 - 03 1984 - 85
9 / 329 328	dec	v's v's	LINDFIELD MACQUARIE UNI			1ST 5TH	1976 - 77 2004 - 05
7 / 326 9 / 325	dec dec	v's v's	PENNANT HILLS LINDFIELD			3RD 3RD	1986 - 87 1982 - 83
325 324		v's v's	MACQUARIE UNI WENTWORTHVILLE			1ST 4TH	1996 - 97 1990 - 91
9 / 324 323	dec	v's v's	GEORGES RIVER EPPING			5TH 1ST	2003 - 04 1985 - 86
4/320 319	dec	v's v's	HOLROYD CANT-BEXLEY BOSEVII LE			4TH 4TH 1ST	1994 - 95 1998 - 99 2002 - 03
319 6 / 318 6 / 314	dec dec	v's v's v's	ROSEVILLE ROSEVILLE MACQUARIE UNI			1ST 3RD 2ND	2002 - 03 2003 - 04 1996 - 97
6/314 314 4/313	dec	vs v's v's	PENNANT HILLS ROSEVILLE			2ND 4TH 1ST	1996 - 97 1988 - 89 1974 - 75
4/ 313 311 4/ 310		v's v's	PENNANT HILLS EPPING			151 1ST 1ST	2003 - 04 2003 - 04
5 / 309 9 / 308	dec	v's	SOUTHERN DISTRICTS LINDFIELD			4TH 3RD	2004 - 05 1984 - 85
308 308		v's v's	RYDE GEORGES RIVER			1ST 5TH	1952 - 53 2004 - 05
6 / 307 8 / 307	dec	v's	HOLROYD HILLS LINDFIELD			5TH 3RD	2004 - 05 1987 - 88
307 5 / 306 8 / 304	dec dec	v's v's v's	HORNSBY STRATHFIELD LANE COVE			1ST 4TH 1ST	1953 - 54 1988 - 89 1987 - 88
8 / 304 8 / 304 4 / 304	dec dec	v s v's v's	ROSEVILLE-GORDON STRATHFIELD			151 5TH 4TH	2001 - 02 1986 - 87
8 / 303 8 / 302	dec	v's v's	SOUTH SYDNEY LINDFIELD			5TH 1ST	2002 - 03 1986 - 87
4 / 301 2 / 300	dec dec	v's v's	EPPING STRATHFIELD			3RD 4TH	1985 - 86 1986 - 87
	SCOR	FS OI	F 300 + MADE BY		NENT	2	
SCORE	BCOR		<u>OPPONENT</u>			<u>GRADE</u>	SEASON
7 / 422 8 / 393	dec dec	v's v's	STH EAST SYDNEY HOLROYD			4TH 1ST	1997 - 98 1996 - 97
8 / 392 5 / 374	dec dec	v's v's	LINDFIELD BLACKTOWN			2ND 1ST	1982 - 83 1998 - 99
372 372		v's v's	LINDFIELD LINDFIELD			2ND 5TH	1968 - 69 2003 - 04
8 / 370 7 / 366	dec	v's v's	ROSEVILLE BAULKHAM HILLS			1ST 4TH	2001 - 02 1994 - 95
360 356		v's v's	LANE COVE EPPING			2ND 3RD	1991 - 92 1980 - 81
8 / 356 8 / 354	dec	v's	BURWOOD LINDFIELD ROSEVILLE			3RD 1ST	2002 - 03 2001 - 02 2000 - 01
6/354 9/351 349	dec dec	v's v's v's	LINDFIELD CANTERBURY			2ND 1ST 3RD	2000 - 01 1996 - 97 1977 - 78
348 4 / 345		v's v's	LANE COVE MACQUARIE UNI			2ND 1ST	1956 - 57 1996 - 97
345 342		v's v's	LANE COVE LINDFIELD			1ST 1ST	1995 - 96 1978 - 79
6 / 339 338	dec	v's v's	STRATHFIELD NORTHERN DISTRICTS			3RD 3RD	2002 - 03 1965 - 66
338 337		v's v's	MACCABI CANT-BEXLEY			5TH 4TH	2001 - 02 1998 - 99
337 7 / 336 4 / 332	dec	v's v's v's	BURWOOD MACQUARIE UNI HILLS SHIRE			4TH 3RD 1ST	2002 - 03 2004 - 05 1998 - 99
4 / 332 329 329	act	v's v's v's	HILLS SHIKE WENTWORTHVILLE WENTWORTHVILLE			IST IST IST	1998 - 99 1979 - 80 1973 - 74
9 / 328 5 / 326	dec dec	v's v's	LINDFIELD WARRINGAH			4TH 2ND	1997 - 98 2001 - 02
7 / 326 9 / 325	dec dec	v's v's	BURWOOD WENTWORTHVILLE			1ST 1ST	2004 - 05 1983 - 84
8 / 322 8 / 320	dec	v's v's	STRATHFIELD CANT-BEXLEY			3RD 1ST	1999 - 00 1998 - 99
320 320		v's v's	UNI OF NSW BLACKTOWN (2)			1ST 5TH	1964 - 65 2002 - 03
319 7 / 318 8 / 318		v's v's v's	STRATHFIELD WARRINGAH SOUTHERN DISTRICTS			4TH 3RD 4TH	1982 - 83 1997 - 98 2004 - 05
8/318 318 5/317	dec	v's v's v's	SOUTHERN DISTRICTS RYDE MACQUARIE UNI			41H 1ST 1ST	2004 - 05 1956 - 57 1993 - 94
9/316 9/313	dec dec dec	v s v's v's	MACQUARIE UNI MACQUARIE UNI BAULKHAM HILLS			1ST 2ND	1993 - 94 1998 - 99 1994 - 95
5/312 4/312	dec dec	v's v's	ROSEVILLE LINDFIELD			3RD 1ST	2003-04 1976 - 77
312 6/310	dec	v's v's	WARRINGAH SOUTHERN DISTRICTS			4TH 3RD	1990 - 91 1968 - 69
6/310 310		v's v's	WARRINGAH HOLROYD			1ST 4TH	2001 - 02 1997 - 98
8 / 308 7 / 307 9 / 307	dec dec	v's v's	ROSEVILLE ROSEVILLE BUBWOOD			2ND 2ND	1989 - 90 1980 - 81 2003 - 04
9 / 307 10 / 307 7 / 306	dee	v's v's	BURWOOD ROSEVILLE EPPINC			4TH 2ND 4TH	2003 - 04 2001 - 02 1984 - 85
7 / 306 8 / 306 306	dec dec	v's v's v's	EPPING LINDFIELD WENTWORTHVILLE			4TH 2ND 4TH	1984 - 85 1993 - 94 1987 - 88
9 / 306 6 / 305	dec	v's v's	MACQUARIE UNI BLACKTOWN			1ST 3RD	1995 - 96 1995 - 96
8 / 305 10 / 305		v's v's	LINDFIELD HILLS			1ST 2ND	1997 - 98 1999 - 00
3 / 303 7 / 302	dec	v's v's	BAULKHAM HILLS (HIL) MACQUARIE UNI	LS)		3RD 4TH	1991 - 92 1998 - 99
7 / 302 302		v's v's	WARRINGAH LINDFIELD			4TH 1ST	2003 - 04 1962 - 63
4 / 301 5 / 301 300	dec dec	v's v's	HOLROYD PENNANT HILLS PENNANT HILLS			2ND 1ST 3RD	1995 - 96 1968 - 69 1982 - 83
300 300 8/300		v's v's v's	PENNANT HILLS WARRINGAH SOUTH SYDNEY			3RD 1ST 2ND	1982 - 83 1997 - 98 2000 - 01
8/300		V S	SOUTHSTDNEY			2ND	2000 - 01

	CLUB	STATISTICS FOR	R ALL GRAD	DES	
TEAM SO	CORES OF 5	O OR LESS MADE B	Y AUBURN		
<u>SCORE</u>		OPPONENT_	GRADE	SEASON	
8 / 16 18	dec v's v's	EPPING BURWOOD	2ND 2ND	1976 - 77 1982 - 83	SEMI
10	v s v's	BURWOOD	2ND 4TH	1982 - 85	SEIM
21	v's	EPPING	2ND	1970 - 71	
22	v's	BURWOOD	2ND	2004 - 05	
23	v's	HOLROYD HILLS	3RD	2002 - 03	
29 32	v's v's	BEXLEY RYDE	2ND 2ND	1960 - 61 1972 - 73	
32	v s v's	WENTWORTHVILLE	2ND 1ST	1972 - 73	
35	v's	UNI OF NSW	3RD	1970 - 71	
35	v's	BAULKHAM HILLS	3RD	1984 - 85	
37	v's	UNI OF NSW	3RD	1970 - 71	
37 38	v's v's	LINDFIELD RANDWICK	1ST 3RD	1972 - 73 1965 - 66	
39	v's	UNI OF NSW	3RD	1970 - 71	
39	v's	EPPING	4TH	1995 - 96	
40	v's	BURWOOD	3RD	1970 - 71	
40 41	v's v's	WENTWORTHVILLE CUMBERLAND	2ND 3RD	1985 - 86 1967 - 68	
41	v's	WENTWORTHVILLE	2ND	1971 - 72	
41	v's	EPPING	1ST	1957 - 58	
42	v's	SOUTH SYDNEY	4TH	2002 - 03	QTR FINAL
43 43	v's v's	MACQUARIE UNI SOUTHERN DISTRICTS	3RD 3RD	1990 - 91 1968 - 69	
43	v s v's	BEXLEY	2ND	1985 - 86	
45	v's	CANTERBURY	1ST	1994 - 95	
46	v's	CANTERBURY	2ND	1973 - 74	
46	v's v's	UNI OF NSW SUTHERLAND	2ND 3RD	1971 - 72 1964 - 65	
46 47	v s v's	UNI OF NSW	3RD 3RD	1964 - 65 1969 - 70	
48	v's	WENTWORTHVILLE	1ST	1973 - 74	SEMI
48	v's	RYDE	1ST	1956 - 57	
49	v's	MACQUARIE UNI	3RD	1971 - 72	
49 49	v's v's	BURWOOD EPPING	1ST 2ND	1968 - 69 1999 - 00	
50	v's	NORTH SYDNEY	5TH		
			5111	1998 - 99	
TEAM SO SCORE	CORES OF 5	OPPONENT	<u>Y OPPONENTS</u> <u>GRADE</u>	SEASON	
<u>SCORE</u>		OPPONENT	<u>Y OPPONENTS</u> <u>GRADE</u>	SEASON	
	CORES OF 5		Y OPPONENTS		
SCORE 18 19 20	v's v's v's	OPPONENT PENNANT HILLS MOSMAN BURWOOD	Y OPPONENTS GRADE 5TH 3RD 1ST	SEASON 1999 - 00	FINAL
SCORE 18 19 20 22	v's v's v's v's	OPPONENT PENNANT HILLS MOSMAN BURWOOD WARRINGAH	Y OPPONENTS GRADE 5TH 3RD 1ST 1ST 1ST	SEASON 1999 - 00 1965 - 66 1961 - 62 1980 - 81	FINAL
SCORE 18 19 20 22 23	v's v's v's v's v's	OPPONENT PENNANT HILLS MOSMAN BURWOOD WARRINGAH CANTERBURY	Y OPPONENTS GRADE 5TH 3RD 1ST 1ST 3RD	SEASON 1999 - 00 1965 - 66 1961 - 62 1980 - 81 1971 - 72	FINAL
SCORE 18 19 20 22	v's v's v's v's	OPPONENT PENNANT HILLS MOSMAN BURWOOD WARRINGAH	Y OPPONENTS GRADE 5TH 3RD 1ST 1ST 1ST	SEASON 1999 - 00 1965 - 66 1961 - 62 1980 - 81	FINAL
SCORE 18 19 20 22 23 24 25 26	v's v's v's v's v's v's v's v's v's	OPPONENT PENNANT HILLS MOSMAN BURWOOD WARRINGAH CANTERBURY RYDE BEXLEY ROSEVILLE	Y OPPONENTS GRADE 5TH 3RD 1ST 1ST 1ST 3RD 2ND 3RD 2ND	SEASON 1999 - 00 1965 - 66 1961 - 62 1980 - 81 1971 - 72 1969 - 70 1995 - 96 1965 - 66	FINAL
SCORE 18 19 20 22 23 24 25 26 30	v's v's v's v's v's v's v's v's v's v's	OPPONENT PENNANT HILLS MOSMAN BURWOOD WARRINGAH CANTERBURY RYDE BEXLEY ROSEVILLE EPPING	Y OPPONENTS GRADE 5TH 3RD 1ST 1ST 1ST 3RD 2ND 3RD 2ND 4TH	SEASON 1999 - 00 1965 - 66 1961 - 62 1980 - 81 1971 - 72 1969 - 70 1995 - 96 1965 - 66 1988 - 89	FINAL
SCORE 18 19 20 22 23 24 25 26	v's v's v's v's v's v's v's v's v's	OPPONENT PENNANT HILLS MOSMAN BURWOOD WARRINGAH CANTERBURY RYDE BEXLEY ROSEVILLE	Y OPPONENTS GRADE 5TH 3RD 1ST 1ST 1ST 3RD 2ND 3RD 2ND	SEASON 1999 - 00 1965 - 66 1961 - 62 1980 - 81 1971 - 72 1969 - 70 1995 - 96 1965 - 66	FINAL
SCORE 18 19 20 22 23 24 25 26 30 32 32 32	v's v's v's v's v's v's v's v's v's v's	OPPONENT PENNANT HILLS MOSMAN BURWOOD WARRINGAH CANTERBURY RYDE BEXLEY ROSEVILLE EPPING RYDE LINDFIELD ROSEVILLE	Y OPPONENTS GRADE 5TH 3RD 1ST 1ST 3RD 2ND 3RD 2ND 4TH 2ND 4TH 5TH	SEASON 1999 - 00 1965 - 66 1961 - 62 1980 - 81 1971 - 72 1969 - 70 1995 - 96 1965 - 66 1988 - 89 1972 - 73 1984 - 85 2000 - 01	FINAL
SCORE 18 19 20 22 23 24 25 26 30 32 32 32 32 34	v's v's v's v's v's v's v's v's v's v's	OPPONENT PENNANT HILLS MOSMAN BURWOOD WARRINGAH CANTERBURY RYDE BEXLEY ROSEVILLE EPPING RYDE LINDFIELD ROSEVILLE MACQUARIE UNI	Y OPPONENTS GRADE 5TH 3RD 1ST 1ST 1ST 3RD 2ND 3RD 2ND 4TH 2ND 4TH 5TH 3RD	SEASON 1999 - 00 1965 - 66 1961 - 62 1980 - 81 1971 - 72 1969 - 70 1995 - 96 1965 - 66 1988 - 89 1972 - 73 1984 - 85 2000 - 01 1976 - 77	FINAL
SCORE 18 19 20 22 23 24 25 26 30 32 32 32	v's v's v's v's v's v's v's v's v's v's	OPPONENT PENNANT HILLS MOSMAN BURWOOD WARRINGAH CANTERBURY RYDE BEXLEY ROSEVILLE EPPING RYDE LINDFIELD ROSEVILLE	Y OPPONENTS GRADE 5TH 3RD 1ST 1ST 1ST 3RD 2ND 3RD 2ND 4TH 2ND 4TH 5TH 3RD 3RD 3RD 3RD 3RD 3RD 3RD	SEASON 1999 - 00 1965 - 66 1961 - 62 1980 - 81 1971 - 72 1969 - 70 1995 - 96 1965 - 66 1988 - 89 1972 - 73 1984 - 85 2000 - 01	FINAL
SCORE 18 19 20 22 23 24 25 26 30 32 32 32 32 34 35 36 36	v's v's v's v's v's v's v's v's v's v's	OPPONENT PENNANT HILLS MOSMAN BURWOOD WARRINGAH CANTERBURY RYDE BEXLEY ROSEVILLE EPPING RYDE LINDFIELD ROSEVILLE MACQUARIE UNI SYDNEY UNI LANE COVE SUTHERLAND	Y OPPONENTS GRADE 5TH 3RD 1ST 1ST 3RD 2ND 3RD 2ND 4TH 2ND 4TH 5TH 3RD 3RD 3RD 3RD 3RD 4TH 2ND	SEASON 1999 - 00 1965 - 66 1961 - 62 1980 - 81 1971 - 72 1969 - 70 1995 - 96 1965 - 66 1988 - 89 1972 - 73 1984 - 85 2000 - 01 1976 - 77 1971 - 72 1982 - 83 1958 - 59	FINAL
SCORE 18 19 20 22 23 24 25 26 30 32 32 32 34 35 36 36 36	v's v's v's v's v's v's v's v's v's v's	OPPONENT PENNANT HILLS MOSMAN BURWOOD WARRINGAH CANTERBURY RVDE BEXLEY ROSEVILLE EPPING RYDE LINDFIELD ROSEVILLE MACQUARIE UNI SYDNEY UNI LANE COVE SUTHERLAND ROSEVILLE-GORDON	Y OPPONENTS GRADE 5TH 3RD 1ST 1ST 3RD 2ND 3RD 2ND 4TH 2ND 4TH 5TH 3RD 3RD 3RD 4TH 2ND 5TH	SEASON 1999 - 00 1965 - 66 1961 - 62 1980 - 81 1971 - 72 1965 - 66 1988 - 89 1972 - 73 1984 - 85 2000 - 01 1976 - 77 1971 - 72 1982 - 83 1958 - 59 2001 - 02	FINAL
SCORE 18 19 20 22 23 24 25 26 30 32 32 32 32 34 35 36 36 36 36	v's v's v's v's v's v's v's v's v's v's	OPPONENT PENNANT HILLS MOSMAN BURWOOD WARRINGAH CANTERBURY RYDE BEXLEY ROSEVILLE EPPING RYDE LINDFIELD ROSEVILLE MACQUARIE UNI SYDNEY UNI LANE COVE SUTHERLAND ROSEVILLE-GORDON SOUTHERN DISTRICTS	Y OPPONENTS GRADE 5TH 3RD 1ST 1ST 3RD 2ND 3RD 2ND 4TH 2ND 4TH 5TH 3RD 3RD 4TH 5TH 3RD 3RD 4TH 5TH 3RD 3RD 4TH 2ND 5TH 3RD	SEASON 1999 - 00 1965 - 66 1961 - 62 1980 - 81 1971 - 72 1969 - 70 1995 - 96 1965 - 66 1988 - 89 1972 - 73 1984 - 85 2000 - 01 1976 - 77 1971 - 72 1982 - 83 1958 - 59 2001 - 02 2003-04	FINAL
SCORE 18 19 20 22 23 24 25 26 30 32 32 32 34 35 36 36 36	v's v's v's v's v's v's v's v's v's v's	OPPONENT PENNANT HILLS MOSMAN BURWOOD WARRINGAH CANTERBURY RVDE BEXLEY ROSEVILLE EPPING RYDE LINDFIELD ROSEVILLE MACQUARIE UNI SYDNEY UNI LANE COVE SUTHERLAND ROSEVILLE-GORDON	Y OPPONENTS GRADE 5TH 3RD 1ST 1ST 3RD 2ND 3RD 2ND 4TH 2ND 4TH 5TH 3RD 3RD 3RD 4TH 2ND 5TH	SEASON 1999 - 00 1965 - 66 1961 - 62 1980 - 81 1971 - 72 1965 - 66 1988 - 89 1972 - 73 1984 - 85 2000 - 01 1976 - 77 1971 - 72 1982 - 83 1958 - 59 2001 - 02	FINAL
SCORE 18 19 20 22 23 24 25 26 30 32 32 32 34 35 36 36 36 36 36 37 37 39	v's v's v's v's v's v's v's v's v's v's	OPPONENT PENNANT HILLS MOSMAN BURWOOD WARRINGAH CANTERBURY RYDE BEXLEY ROSEVILLE EPPING RYDE LINDFIELD ROSEVILLE MACQUARE UNI SYDNEY UNI LANE COVE SUTHERLAND ROSEVILLE-GORDON SOUTHERN DISTRICTS SYDNEY UNI BEXLEY CANTERBURY	Y OPPONENTS GRADE 5TH 3RD 1ST 1ST 3RD 2ND 3RD 2ND 4TH 2ND 4TH 5TH 3RD 3RD 3RD 3RD 5TH 3RD 5TH 3RD 5TH 3RD 5TH 3RD	SEASON 1999 - 00 1965 - 66 1961 - 62 1980 - 81 1971 - 72 1969 - 70 1995 - 96 1965 - 66 1988 - 89 1972 - 73 1984 - 85 2000 - 01 1976 - 77 1971 - 72 1982 - 83 1958 - 59 2001 - 02 2003-04 1971 - 72 1952 - 53 1990 - 91	FINAL
SCORE 18 19 20 22 23 24 25 26 30 32 32 32 34 35 36 36 36 36 36 37 37 39 40	v's v's v's v's v's v's v's v's v's v's	OPPONENT PENNANT HILLS MOSMAN BURWOOD WARRINGAH CANTERBURY RYDE BEXLEY ROSEVILLE EPPING RYDE LINDFIELD ROSEVILLE MACQUARIE UNI SYDNEY UNI LANE COVE SUTHERLAND ROSEVILLE-GORDON SOUTHERN DISTRICTS SYDNEY UNI BEXLEY CANTERBURY SUTHERLAND	Y OPPONENTS GRADE 5TH 3RD 1ST 1ST 3RD 2ND 3RD 2ND 4TH 2ND 4TH 5TH 3RD 3RD 3RD 3RD 3RD 5TH 3RD 3RD 5TH 3RD 5TH 3RD 5TH 3RD 5TH 3RD	SEASON 1999 - 00 1965 - 66 1961 - 62 1980 - 81 1971 - 72 1969 - 70 1995 - 96 1965 - 66 1988 - 89 1972 - 73 1984 - 85 2000 - 01 1976 - 77 1971 - 72 1982 - 83 1958 - 59 2001 - 02 2003-04 1971 - 72 1952 - 53 1990 - 91 1956 - 57	FINAL
SCORE 18 19 20 22 23 24 25 26 30 32 32 32 34 35 36 36 36 36 36 37 37 39	v's v's v's v's v's v's v's v's v's v's	OPPONENT PENNANT HILLS MOSMAN BURWOOD WARRINGAH CANTERBURY RYDE BEXLEY ROSEVILLE EPPING RYDE LINDFIELD ROSEVILLE MACQUARE UNI SYDNEY UNI LANE COVE SUTHERLAND ROSEVILLE-GORDON SOUTHERN DISTRICTS SYDNEY UNI BEXLEY CANTERBURY	Y OPPONENTS GRADE 5TH 3RD 1ST 1ST 3RD 2ND 3RD 2ND 4TH 2ND 4TH 5TH 3RD 3RD 3RD 3RD 5TH 3RD 5TH 3RD 5TH 3RD 5TH 3RD	SEASON 1999 - 00 1965 - 66 1961 - 62 1980 - 81 1971 - 72 1969 - 70 1995 - 96 1965 - 66 1988 - 89 1972 - 73 1984 - 85 2000 - 01 1976 - 77 1971 - 72 1982 - 83 1958 - 59 2001 - 02 2003-04 1971 - 72 1952 - 53 1990 - 91 1955 - 57 1985 - 86	FINAL
SCORE 18 19 20 22 23 24 25 26 30 32 32 32 32 34 35 36 36 36 36 36 36 37 37 39 40 40 41 42	v's v's v's v's v's v's v's v's v's v's	OPPONENT PENNANT HILLS MOSMAN BURWOOD WARRINGAH CANTERBURY RYDE BEXLEY ROSEVILLE EPPING RYDE LINDFIELD ROSEVILLE MACQUARIE UNI SYDNEY UNI LANE COVE SUTHERLAND ROSEVILLE-GORDON SOUTHERN DISTRICTS SYDNEY UNI BEXLEY CANTERBURY SUTHERLAND LINDFIELD LANE COVE LINDFIELD	Y OPPONENTS GRADE 5TH 3RD 1ST 1ST 1ST 3RD 2ND 3RD 2ND 4TH 2ND 4TH 2ND 4TH 5TH 3RD 3RD 3RD 3RD 3RD 3RD 3RD 3RD 1ST 1ST 1ST 1ST 1ST 1ST	SEASON 1999 - 00 1965 - 66 1961 - 62 1980 - 81 1971 - 72 1969 - 70 1995 - 96 1965 - 66 1988 - 89 1972 - 73 1984 - 85 2000 - 01 1976 - 77 1971 - 72 1982 - 83 1958 - 59 2001 - 02 2003-04 1971 - 72 1952 - 53 1990 - 91 1956 - 57 1985 - 86 2000 - 01 1985 - 86	FINAL
SCORE 18 19 20 22 23 24 25 26 30 32 32 32 34 35 36 36 36 36 36 37 37 39 40 40 41 42 42	V'S V'S V'S V'S V'S V'S V'S V'S V'S V'S	OPPONENT PENNANT HILLS MOSMAN BURWOOD WARRINGAH CANTERBURY RYDE BEXLEY ROSEVILLE EPPING RYDE LINDFIELD ROSEVILLE MACQUARE UNI SYDNEY UNI LANE COVE SUTHERLAND ROSEVILLE-GORDON SOUTHERN DISTRICTS SYDNEY UNI BEXLEY CANTERBURY SUTHERLAND LINDFIELD LANE COVE LINDFIELD UNIVERSITY	Y OPPONENTS GRADE 5TH 3RD 1ST 1ST 3RD 2ND 3RD 2ND 4TH 2ND 4TH 2ND 4TH 5TH 3RD 3RD 3RD 3RD 3RD 3RD 5TH 3RD 3RD 5TH 3RD 5TH 3RD 5TH 3RD 5TH 3RD 3RD 5TH 3RD 5TH 3RD 5TH 3RD 5TH 3RD 5TH 3RD 5TH 3RD 5TH 3RD 5TH 3RD 5TH 3RD 5TH 3RD 5TH 3RD 2ND 4TH 3RD 3RD 2ND 4TH 3RD 3RD 2ND 4TH 3RD 3RD 2ND 4TH 3RD 3RD 3RD 2ND 4TH 3RD 3RD 3RD 3RD 3RD 3RD 3RD 3RD 3RD 3RD	SEASON 1999 - 00 1965 - 66 1961 - 62 1980 - 81 1971 - 72 1969 - 70 1995 - 96 1965 - 66 1988 - 89 1972 - 73 1984 - 85 2000 - 01 1976 - 77 1971 - 72 1982 - 83 1958 - 59 2001 - 02 2003-04 1975 - 53 1990 - 91 1956 - 57 1985 - 86 2000 - 01 1985 - 86 1954 - 55	FINAL
SCORE 18 19 20 22 23 24 25 26 30 32 32 32 34 35 36 36 36 36 36 36 37 37 39 40 40 41 42 42 42	v's v's v's v's v's v's v's v's v's v's	OPPONENT PENNANT HILLS MOSMAN BURWOOD WARRINGAH CANTERBURY RYDE BEXLEY ROSEVILLE EPPING RYDE LINDFIELD ROSEVILLE MACQUARIE UNI SYDNEY UNI LANE COVE SUTHERLAND ROSEVILLE-GORDON SOUTHERN DISTRICTS SYDNEY UNI BEXLEY CANTERBURY SUTHERLAND LINDFIELD LANE COVE LINDFIELD UNIVERSITY BURWOOD	Y OPPONENTS GRADE 5TH 3RD 1ST 1ST 1ST 3RD 2ND 3RD 2ND 4TH 2ND 4TH 5TH 3RD 3RD 3RD 3RD 3RD 5TH 3RD 3RD 1ST 1ST 1ST 1ST 1ST 1ST 1ST 3RD	SEASON 1999 - 00 1965 - 66 1961 - 62 1980 - 81 1971 - 72 1969 - 70 1995 - 96 1965 - 66 1988 - 89 1972 - 73 1984 - 85 2000 - 01 1976 - 77 1971 - 72 1982 - 83 1958 - 59 2001 - 02 2003-04 1971 - 72 1952 - 53 1990 - 91 1956 - 57 1985 - 86 2000 - 01 1955 - 86 1954 - 55 1975 - 76	FINAL
SCORE 18 19 20 22 23 24 25 26 30 32 32 32 34 35 36 36 36 36 36 37 37 39 40 40 41 42 42	V'S V'S V'S V'S V'S V'S V'S V'S V'S V'S	OPPONENT PENNANT HILLS MOSMAN BURWOOD WARRINGAH CANTERBURY RYDE BEXLEY ROSEVILLE EPPING RYDE LINDFIELD ROSEVILLE MACQUARE UNI SYDNEY UNI LANE COVE SUTHERLAND ROSEVILLE-GORDON SOUTHERN DISTRICTS SYDNEY UNI BEXLEY CANTERBURY SUTHERLAND LINDFIELD LANE COVE LINDFIELD UNIVERSITY	Y OPPONENTS GRADE 5TH 3RD 1ST 1ST 3RD 2ND 3RD 2ND 4TH 2ND 4TH 2ND 4TH 5TH 3RD 3RD 3RD 3RD 3RD 3RD 5TH 3RD 3RD 5TH 3RD 5TH 3RD 5TH 3RD 5TH 3RD 3RD 5TH 3RD 5TH 3RD 5TH 3RD 5TH 3RD 5TH 3RD 5TH 3RD 5TH 3RD 5TH 3RD 5TH 3RD 5TH 3RD 5TH 3RD 2ND 4TH 3RD 3RD 2ND 4TH 3RD 3RD 2ND 4TH 3RD 3RD 2ND 4TH 3RD 3RD 3RD 2ND 4TH 3RD 3RD 3RD 3RD 3RD 3RD 3RD 3RD 3RD 3RD	SEASON 1999 - 00 1965 - 66 1961 - 62 1980 - 81 1971 - 72 1969 - 70 1995 - 96 1965 - 66 1988 - 89 1972 - 73 1984 - 85 2000 - 01 1976 - 77 1971 - 72 1982 - 83 1958 - 59 2001 - 02 2003-04 1975 - 53 1990 - 91 1956 - 57 1985 - 86 2000 - 01 1985 - 86 1954 - 55	FINAL
SCORE 18 19 20 22 23 24 25 26 30 32 32 32 32 32 32 34 35 36 36 36 36 36 36 36 36 37 37 39 40 40 41 42 42 42 42 42 42 42 42 42 42	v's v's v's v's v's v's v's v's v's v's	OPPONENT PENNANT HILLS MOSMAN BURWOOD WARRINGAH CANTERBURY RYDE BEXLEY ROSEVILLE EPPING RYDE LINDFIELD ROSEVILLE MACQUARIE UNI SYDNEY UNI LANE COVE SUTHERLAND ROSEVILLE-GORDON SOUTHERN DISTRICTS SYDNEY UNI BEXLEY CANTERBURY SUTHERLAND LINDFIELD LANE COVE LINDFIELD LANE COVE LINDFIELD LANE COVE LINDFIELD LANE COVE LINDFIELD LANE COVE LINDFIELD UNIVERSITY BURWOOD BURWOOD SOUTHERN DISTRICTS ROSEVILLE	Y OPPONENTS GRADE 5TH 3RD 1ST 1ST 1ST 3RD 2ND 3RD 2ND 4TH 2ND 4TH 2ND 4TH 5TH 3RD 3RD 3RD 3RD 3RD 1ST 1ST 1ST 1ST 1ST 1ST 1ST 1ST	SEASON 1999 - 00 1965 - 66 1961 - 62 1980 - 81 1971 - 72 1969 - 70 1995 - 96 1965 - 66 1988 - 89 1972 - 73 1984 - 85 2000 - 01 1976 - 77 1971 - 72 1982 - 83 1958 - 59 2001 - 02 2003 - 04 1971 - 72 1952 - 53 1990 - 91 1956 - 57 1985 - 86 2000 - 01 1985 - 86 1954 - 55 1975 - 76 1975 - 76 1976 - 77 2003 - 04 1988 - 89	FINAL
SCORE 18 19 20 22 23 24 25 26 30 32 32 32 34 35 36 36 36 36 36 36 37 37 39 40 40 41 42 42 42 42 42 42 43 44	V'S V'S V'S V'S V'S V'S V'S V'S V'S V'S	OPPONENT PENNANT HILLS MOSMAN BURWOOD WARRINGAH CANTERBURY RYDE BEXLEY ROSEVILLE EPPING RYDE LINDFIELD ROSEVILLE MACQUARIE UNI SYDNEY UNI LANE COVE SUTHERLAND ROSEVILLE-GORDON SOUTHERN DISTRICTS SYDNEY UNI BEXLEY CANTERBURY SUTHERLAND LINDFIELD LANE COVE LINDFIELD UNIVERSITY BURWOOD BURWOOD BURWOOD SOUTHERN DISTRICTS ROSEVILLE MACQUARIE UNI	Y OPPONENTS GRADE 5TH 3RD 1ST 1ST 3RD 2ND 3RD 2ND 4TH 2ND 4TH 3RD 3RD 3RD 3RD 3RD 3RD 3RD 3RD	SEASON 1999 - 00 1965 - 66 1961 - 62 1980 - 81 1971 - 72 1969 - 70 1995 - 96 1965 - 66 1988 - 89 1972 - 73 1984 - 85 2000 - 01 1976 - 77 1971 - 72 1982 - 83 1958 - 59 2001 - 02 2003-04 1975 - 76 1985 - 86 1954 - 55 1975 - 76 1975 - 76 1975 - 76 1976 - 77 2003-04	FINAL
SCORE 18 19 20 22 23 24 25 26 30 32 32 34 35 36 36 36 36 36 36 36 36 36 37 37 39 40 40 41 42 42 42 42 42 42 42 42 42 42	v's v's v's v's v's v's v's v's v's v's	OPPONENT PENNANT HILLS MOSMAN BURWOOD WARRINGAH CANTERBURY RYDE BEXLEY ROSEVILLE EPPING RYDE LINDFIELD ROSEVILLE MACQUARE UNI SYDNEY UNI LANE COVE SUTHERLAND ROSEVILLE-GORDON SOUTHERN DISTRICTS SYDNEY UNI BEXLEY CANTERBURY SUTHERLAND LINDFIELD LANE COVE LINDFIELD UNIVERSITY BURWOOD BURWOOD SOUTHERN DISTRICTS ROSEVILLE MACQUARE UNI BEXLEY	Y OPPONENTS GRADE 5TH 3RD 1ST 1ST 1ST 3RD 2ND 3RD 2ND 4TH 2ND 4TH 5TH 3RD 3RD 3RD 3RD 1ST 1ST 1ST 1ST 1ST 1ST 1ST 1ST	SEASON 1999 - 00 1965 - 66 1961 - 62 1980 - 81 1971 - 72 1969 - 70 1995 - 96 1965 - 66 1988 - 89 1972 - 73 1984 - 85 2000 - 01 1976 - 77 1971 - 72 1982 - 83 1958 - 59 2001 - 02 2003-04 1971 - 72 1955 - 53 1990 - 91 1956 - 57 1985 - 86 2000 - 01 1985 - 86 1975 - 76 1976 - 77 2003-04 1985 - 86	FINAL
SCORE 18 19 20 22 23 24 25 26 30 32 32 32 32 34 35 36 36 36 36 36 36 36 36 36 36	V'S V'S V'S V'S V'S V'S V'S V'S V'S V'S	OPPONENT PENNANT HILLS MOSMAN BURWOOD WARRINGAH CANTERBURY RYDE BEXLEY ROSEVILLE EPPING RYDE LINDFIELD ROSEVILLE MACQUARIE UNI SYDNEY UNI LANE COVE SUTHERLAND ROSEVILLE-GORDON SOUTHERN DISTRICTS SYDNEY UNI BEXLEY CANTERBURY SUTHERLAND LINDFIELD LANE COVE LINDFIELD UNIVERSITY BURWOOD BURWOOD SOUTHERN DISTRICTS ROSEVILLE MACQUARIE UNI BEXLEY LANE COVE LINDFIELD UNIVERSITY BURWOOD SOUTHERN DISTRICTS ROSEVILLE MACQUARIE UNI BEXLEY LANE COVE SOUTHERN DISTRICTS	Y OPPONENTS GRADE 5TH 3RD 1ST 1ST 1ST 3RD 2ND 4TH 2ND 4TH 2ND 4TH 5TH 3RD 3RD 3RD 3RD 3RD 3RD 1ST 1ST 1ST 1ST 1ST 1ST 1ST 1ST	SEASON 1999 - 00 1965 - 66 1961 - 62 1980 - 81 1971 - 72 1969 - 70 1995 - 96 1965 - 66 1988 - 89 1972 - 73 1984 - 85 2000 - 01 1976 - 77 1971 - 72 1982 - 83 1958 - 59 2001 - 02 2003-04 1975 - 76 1985 - 86 1954 - 55 1975 - 76 1975 - 76 1975 - 76 1976 - 77 2003-04	FINAL
SCORE 18 19 20 22 23 24 25 26 30 32 32 32 32 34 35 36 36 36 36 36 36 36 37 37 39 40 40 40 41 42 42 42 42 42 42 42 42 42 42	v's v's v's v's v's v's v's v's v's v's	OPPONENT PENNANT HILLS MOSMAN BURWOOD WARRINGAH CANTERBURY RYDE BEXLEY ROSEVILLE EPPING RYDE LINDFIELD ROSEVILLE MACQUARIE UNI SYDNEY UNI LANE COVE SUTHERLAND ROSEVILLE-GORDON SOUTHERN DISTRICTS SYDNEY UNI BEXLEY CANTERBURY SUTHERLAND LINDFIELD LANE COVE LINDFIELD LANE COVE LINDFIELD UNIVERSITY BURWOOD BURWOOD SOUTHERN DISTRICTS ROSEVILLE MACQUARIE UNI BEXLEY LANE COVE SOUTHERN DISTRICTS ROSEVILLE MACQUARIE UNI BEXLEY LANE COVE SOUTHERN DISTRICTS ROSEVILLE	Y OPPONENTS GRADE 5TH 3RD 1ST 1ST 3RD 2ND 3RD 2ND 4TH 2ND 4TH 2ND 4TH 5TH 3RD 3RD 3RD 3RD	SEASON 1999 - 00 1965 - 66 1961 - 62 1980 - 81 1971 - 72 1969 - 70 1995 - 96 1965 - 66 1988 - 89 1972 - 73 1984 - 85 2000 - 01 1976 - 77 1971 - 72 1982 - 83 1958 - 59 2001 - 02 2003-04 1971 - 72 1952 - 53 1990 - 91 1955 - 86 2000 - 01 1985 - 86 2000 - 01 1985 - 86 1954 - 55 1975 - 76 1975 - 77 2003-04 1988 - 89 2003-04 1985 - 86 2002 - 03 1981 - 82	FINAL
18 19 20 22 23 24 25 26 30 32 32 32 32 34 35 36 36 36 36 36 36 36 36 36 36 36 36 36 36 36 36 37 39 40 41 42 42 42 42 42 42 43 44 45 45 45 45 45 45 46 47	V'S V'S V'S V'S V'S V'S V'S V'S V'S V'S	OPPONENT PENNANT HILLS MOSMAN BURWOOD WARRINGAH CANTERBURY RYDE BEXLEY ROSEVILLE EPPING RYDE LINDFIELD ROSEVILLE MACQUARE UNI SYDNEY UNI LANE COVE SUTHERLAND ROSEVILLE-GORDON SOUTHERN DISTRICTS SYDNEY UNI BEXLEY CANTERBURY SUTHERLAND LINDFIELD LANE COVE LINDFIELD UNIVERSITY BURWOOD BURWOOD BURWOOD BURWOOD BURWOOD SOUTHERN DISTRICTS ROSEVILLE MACQUARIE UNI BEXLEY LANE COVE SUTHERN DISTRICTS ROSEVILLE MACQUARIE UNI BEXLEY LANE COVE	Y OPPONENTS GRADE 5TH 3RD 1ST 1ST 1ST 3RD 2ND 3RD 2ND 4TH 2ND 4TH 2ND 4TH 3RD 3RD 3RD 3RD 3RD 1ST 1ST 1ST 1ST 1ST 1ST 1ST 1ST	SEASON 1999 - 00 1965 - 66 1961 - 62 1980 - 81 1971 - 72 1969 - 70 1995 - 96 1965 - 66 1988 - 89 1972 - 73 1984 - 85 2000 - 01 1976 - 77 1971 - 72 1982 - 83 1958 - 59 2001 - 02 2003-04 1975 - 76 1975 - 86 1954 - 55 1975 - 76 1975 - 76 1975 - 76 1975 - 86 1985 - 88 2002 - 03 1981 - 82 1988 - 89	FINAL
SCORE 18 19 20 22 23 24 25 26 30 32 32 32 32 34 35 36 36 36 36 36 36 36 37 37 39 40 40 40 41 42 42 42 42 42 42 42 42 42 42	v's v's v's v's v's v's v's v's v's v's	OPPONENT PENNANT HILLS MOSMAN BURWOOD WARRINGAH CANTERBURY RYDE BEXLEY ROSEVILLE EPPING RYDE LINDFIELD ROSEVILLE MACQUARIE UNI SYDNEY UNI LANE COVE SUTHERLAND ROSEVILLE-GORDON SOUTHERN DISTRICTS SYDNEY UNI BEXLEY CANTERBURY SUTHERLAND LINDFIELD LANE COVE LINDFIELD LANE COVE LINDFIELD UNIVERSITY BURWOOD BURWOOD SOUTHERN DISTRICTS ROSEVILLE MACQUARIE UNI BEXLEY LANE COVE SOUTHERN DISTRICTS ROSEVILLE MACQUARIE UNI BEXLEY LANE COVE SOUTHERN DISTRICTS ROSEVILLE	Y OPPONENTS GRADE 5TH 3RD 1ST 1ST 3RD 2ND 3RD 2ND 4TH 2ND 4TH 2ND 4TH 5TH 3RD 3RD 3RD 3RD	SEASON 1999 - 00 1965 - 66 1961 - 62 1980 - 81 1971 - 72 1969 - 70 1995 - 96 1965 - 66 1988 - 89 1972 - 73 1984 - 85 2000 - 01 1976 - 77 1971 - 72 1982 - 83 1958 - 59 2001 - 02 2003-04 1971 - 72 1952 - 53 1990 - 91 1955 - 86 2000 - 01 1985 - 86 2000 - 01 1985 - 86 1954 - 55 1975 - 76 1975 - 77 2003-04 1988 - 89 2003-04 1985 - 86 2002 - 03 1981 - 82	FINAL

WINNER:	C. WILDMAN	}	5 DUCKS	 5
		, ,		
<u>RUNNERS UP</u>	J. DOWLING P. SULLIVAN	}		
	S. PHILIPSON	} l	3 DUCKS	
	B. DONALDSON	} l	5 DUCKS	
	P. BASTOW	} l		
	J. JINDRA	}		
OTHER MINOR				
<u>ACHIEVERS :</u>	S. RANA	}		
	M. SHIELDS	}		
	T. JORDAN	}		
	G. PENNYCOOK	}		
	J. FRENDO	}		
	C. BOYD M. WASEEQ	}		
	B. FRANKSON	}	2 DUCKS	
	G. SANDERS	}	- DUCKS	
	K. WICKS	}		
	K. BARRETT	}		
	C. RICHARDSON	}		
	C. O'NEILL	}		
G. RYAN	M. COTTER	}		
P. COSTIN	G. CHAPMAN	}		
D. GAUCI	B. TRELOAR	}		
B. DAVISON	M. COLLISON	}		
D. BETTIOL	J. RAFFERTY	}		
C. NOVOSEL	D. WOOD	}	1 DUCK	
N. DEERY	A. BAKER	}		
S. FREEBURN	C. WATSON	}		
N. JONES	M. LEBROY	}		
R. BARBON	N. ROSS	}		
	PREVIOUS SEASON WI	INNERS		
SEASON	NAME	No DUCKS	CLUB TO	ΓAL.
1982 - 83	****	4*	61	
1983 - 84	L. PENDREIGH	5 *	01 79	
1984 - 85	S. RUDGELEY	4	77	
1985 - 86	S. GUTHRIE	6	97	
1986 - 87	R. WARNER	4	52	
1987 - 88	W. SHEARGOLD * * * * * * * * * *	6	87 80	
1988 - 89 1989 - 90	N. FORD	4 * 3 *	80 68	
1989 - 90 1990 - 91	G. LANGLEY	3 · 4	08 76	
1991 - 92	N. YOUNIS	4	66	
1992 - 93	J. DUHIGG	4 *	81	
1993 - 94	W. SAUNDERS	7**	66	
	B. STONE	5	99	
1994 - 95	A. MITCHELL	5#	111	CLUB RECORD (4 GRADES
1994 - 95 1995 - 96	N. WILLOUGHBY	5 5 *	84 06	
1994 - 95 1995 - 96 1996 - 97			96 129''	
1994 - 95 1995 - 96 1996 - 97 1997 - 98	M. ROSE	6	147	
1994 - 95 1995 - 96 1996 - 97 1997 - 98 1998 - 99	M. ROSE S. MADDEN	6 5#	134"	CLUB RECORD (5 GRADES
1994 - 95 1995 - 96 1996 - 97 1997 - 98	M. ROSE	6 5# 4#	134'' 77''	CLUB RECORD (5 GRADES
1994 - 95 1995 - 96 1996 - 97 1997 - 98 1998 - 99 1999 - 00	M. ROSE S. MADDEN P. COSTIN	5#		CLUB RECORD (5 GRADE
1994 - 95 1995 - 96 1996 - 97 1997 - 98 1998 - 99 1999 - 00 2000 - 01	M. ROSE S. MADDEN P. COSTIN M. HOLMES	5# 4#	77''	CLUB RECORD (5 GRADES
1994 - 95 1995 - 96 1996 - 97 1997 - 98 1998 - 99 1999 - 00 2000 - 01 2001 - 02	M. ROSE S. MADDEN P. COSTIN M. HOLMES D. WOOD	5# 4# 4 5* 4*	77'' 86'' 113'' 69''	CLUB RECORD (5 GRADE)
1994 - 95 1995 - 96 1996 - 97 1997 - 98 1998 - 99 1999 - 00 2000 - 01 2001 - 02 2002 - 03	M. ROSE S. MADDEN P. COSTIN M. HOLMES D. WOOD C. SMITH	5# 4# 4 5*	77'' 86'' 113''	CLUB RECORD (5 GRADE)